# **2023 SPRINGVILLE CITIZENS' VIEWPOINTS**

# Codebook

Prepared on December 21, 2023 (updated January 1, 2023)

# **Contents**

# Contents

Contents	
History of the study	
Overview and project history	3
Respondent anonymity	3
Sample and Response Rate	
Data Cleaning and assigning numerical values to assigned responses	4
NUMERICAL VALUES ASSIGNED TO RESPONSES	5
QUESTION 1a - 1e	
QUESTION 2a - 2h	
OUESTION 3a - 3e	
OUESTION 4a - 4c.	5
OUESTION 5a - 5i	
QUESTION 6a - 6s	
QUESTION 7a - 7g.	
OUESTION 7a 7g	
OUESTION 0a - 0m.	
QUESTION 10a - 10p	
QUESTION 11a - 11q	
QUESTION 12	
QUESTION 13a - 13z2	
QUESTION 14_1 - 14_3	
QUESTION 15a - 15e	
QUESTION 16A - 16 K	
QUESTION 17a - 17g	
QUESTION 18	
QUESTION 19	
QUESTION 20	
QUESTION 21	
QUESTION 22	
QUESTION 23	10
QUESTION 24	10
QUESTION 25	10
QUESTION 26	11
QUESTION 27	11
QUESTION 28	11
OUESTION 29	11
QUESTION 30	11
QUESTION 31	11
OUESTION 32.	
QUESTION 33	
QUESTION 34	
QUESTION 35	
QUESTION 36.	
OUESTION 37.	
SURVEY MODE.	
Language	
SURVEY RESPONSE FREQUENCIES	
1. To start, we would like to know how you feel about Springville as a place to I	rive.
Please circle the number that best reflects how you rate each of the following	4 -
aspects of Springville:	
2. Please rate each of the following characteristics of Springville:	
3. How safe do you feel from the following happening to you in Springville:	20
4. How safe would you feel walking alone at night:	
b Ploago giralo how much you digagroo or agroo with the following gtatements:	24

6. To what degree do you feel the following are a problem in Springville: 2	
7. Please rate each of the following characteristics of Springville: 3	4
8. In 2022, about how many times have you or other household members done the	. –
following:	; /
9. Please circle how much you agree that adequate measures are being taken by the	1
Springville City government to:4	. I
10. How would you rate the quality of each of the following Springville City	
services:	. 8
11. How would you rate the quality of each of the following Springville City	. ,
services:	
12. Overall, now would you rate the quality of services provided by springville city	
13. Below are some suggestions that Springville citizens have mentioned as possible	) Т
ways to improve the City. What priority level do you think the City should give to	
requests for additional funds to make each of the suggested improvements? 6	: 2
14. From the list above, what three improvements would you pick as your top three	-
priorities for additional funds? List in order of preference with #1 being your top	
priority for improvement	
15. Please rate the quality of customer service you have received at the following	_
Springville facilities:	16
16. Please rate the quality of each of the following in your neighborhood: 7	
17. Please tell us how strongly you support or oppose each item below: 8	
18. Based on your interactions with Springville City, how likely are you to recommen	
Springville City and its services to a friend or colleague? 8	5
Now a few last questions about you. These questions will only be used for statistica	
comparisons	5
Survey information	7
Written response to Question 35: 9	8
What do you like most about living in Springville? 9	8
Written response to Question 36: What one thing would make Springville a better place	
to live?	4
Other Written responses provided by respondents 22	
Copy of Original Paper Questionnaire 23	
Printed Copy of Original Online Questionnaire 23	8

# 2023 SPRINGVILLE CITIZENS' VIEWPOINTS

# History of the study

The purpose of this section of the code book is to provide a procedural history for the 2023 Springville Citizen's Viewpoints survey and to provide not only the specific methods of data collection and processing, but some context as to decisions that were made. The study is unique in that (1) it was undertaken at the request of the City of Springville, and (2) samples a cross-section of Springville residents to evaluate their perceptions regarding city services, the quality of life in the community, and to seek input for improving services.

### Overview and project history

The 2023 Springville Citizens' Viewpoints study was a survey of households in Springville, UT; adding to previous data collection efforts conducted in 2004 to 2021. The 2023 survey fieldwork was conducted from October to December. Consistent with previous data collection efforts (2004 to 2021), the initial mailing included a personalized cover letter, a copy of the survey, a postage-paid return envelope, and a separate postage paid "I've replied" postcard. Two days later we mailed a reminder postcard designed to encourage people to complete the survey. Given the timing of a week-end mailing, the reminder postcard arrived about three to four days after the survey packet arrived. Diverging from previous data collection efforts, the 2023 Springville Citizen's Viewpoints survey also included an option to complete the survey electronically. The online version of the survey was available in English or Spanish.

A multiple-wave data collection protocol was designed to encourage greater response to mail surveys while also minimizing coverage error. After removing addresses selected in the previous (2021) wave of the Springville Citizens' Viewpoints study, we randomly selected a series of ten separate cross-sectional samples (n=500) were identified from the electric billing addresses for all residents in Springville, UT. Before doing so, however, we endeavored to remove all business, landlord, and vacant addresses from the sampling frame. Commencing on Wednesday, 4 October 2023, the first cross-sectional sample was contacted via the U.S. Postal Service. Subsequently, the next seven cross-sectional samples were fielded separately over the next seven weeks (e.g., one sample per week). After mailing the eighth sample on 29 November 2023, the decision was made to halt additional mailings. While care was taken to sample across the entire city, these efforts did not meet the criteria to officially labeled the sample as being "stratified by neighborhood." However, the sample size was kept large enough that a sufficient number of responses would be obtained for each neighborhood.

#### Respondent anonymity

To maintain total anonymity, there were no names nor other identifiers on the surveys. Each respondent was asked to return the separate "I've replied" postcard so we would know which households to <u>not</u> send additional mailings. There were no links between the survey and the postcard.

### Sample and Response Rate

Of the 4,000 addresses contacted in the study, The U.S. Postal Service returned 91 packets as undeliverable (deceased, moved, etc.). In addition, 2 individuals overtly refused to participate

via return letter or by electronic communication. Combined, we were left with 3,907 eligible households in the sample. As of December 21, 2023, we have received 1,326 valid responses (adjusted response rate = 33.94%).

### Data Cleaning and assigning numerical values to assigned responses

The data user should keep in mind that responses to this survey came from self-administered questionnaires. An interviewer was not present to help the respondent through skip patterns, to interpret the intent of questions, or to monitor that the respondent was completing the survey in an appropriate manner. In the survey response process, we had to rely on respondents to answer questions "correctly" and to execute the appropriate instructions. We believe that the questionnaire worked well for the intended purpose of evaluating residents' perceptions regarding city services, the quality of life in the community, and to seek input for improving services. A few respondents either chose not to, were unwilling, or unable to follow the instructions when completing the questionnaire. For example, a respondent may not of marked a response to a filter question but proceed to complete the question sequence in the box. In such an instance, the filter question was coded as missing. In accordance with best practices, all responses are coded as marked by the respondent (e.g., a non-response was coded as "missing").

Numerical values were assigned to responses with the goal of (1) preserving, when possible, the meaning of the respondents' answers as closely as possible, and (2) preserving the variation in responses. Specific numeric codes are outlined in "Numerical Values Assigned to responses" section of the codebook. Multiple steps were taken to ensure that numeric responses to the survey were coded correctly, including examining all frequency distributions and looking for illegal or unlikely codes. In checking for errors, anomalies, and improbable occurrences, we referred to the original questionnaire when needed. These efforts notwithstanding, we are certain that a few errors or minor data anomalies will be discovered as these data are used. As these are called to our attention, we will investigate them and determine the extent of the problems and the feasibility of correcting them.

Following best survey practices the written responses were transcribed, to the extent possible, exactly as marked on the questionnaire. The data user should keep in mind that respondents were likely providing written responses in heist, with little regard for grammar, punctuation, handwriting, and/or spelling. Moreover, this "heist" often complicated the transcription process. Consequently, we are certain that errors exist in the transcription. As these are called to our attention, we will investigate them and determine the extent of the problems and the feasibility of correcting them.

# **2023 SPRINGVILLE CITIZENS' VIEWPOINTS**

### **NUMERICAL VALUES ASSIGNED TO RESPONSES**

### QUESTION 1a - 1e

- 1: EXTREMELY POOR
- 2: VERY POOR
- 3: POOR
- 4: JUST AVERAGE
- 5: GOOD
- 6: VERY GOOD
- 7: EXTREMELY GOOD
- 8: OTHER COMMENT WRITTEN IN
- 9: BLANK

#### QUESTION 2a - 2h

- 1: EXTREMELY POOR
- 2: VERY POOR
- 3: POOR
- 4: JUST AVERAGE
- 5: GOOD
- 6: VERY GOOD
- 7: EXTREMELY GOOD
- 8: OTHER COMMENT WRITTEN IN
- 9: BLANK

#### QUESTION 3a - 3e

- 1: EXTREMELY UNSAFE
- 2: VERY UNSAFE
- 3: SOMEWHAT UNSAFE
- 4: NEITHER SAFE OR UNSAFE
- 5: SOMEWHAT SAFE
- 6: VERY SAFE
- 7: EXTREMELY SAFE
- 8: OTHER COMMENT WRITTEN IN
- 9: BLANK

#### QUESTION 4a - 4c

- 1: EXTREMELY UNSAFE
- 2: VERY UNSAFE
- 3: SOMEWHAT UNSAFE
- 4: NEITHER SAFE NOR UNSAFE
- 5: SOMEWHAT SAFE
- 6: VERY SAFE

- 7: EXTREMELY SAFE
- 8: OTHER COMMENT WRITTEN IN
- 9: BLANK

### QUESTION 5a - 5i

- 1: STRONGLY DISAGREE
- 2: DISAGREE
- 3: NEITHER AGREE NOR DISAGREE
- 4: AGREE
- 5: STRONGLY AGREE
- 8: OTHER COMMENT WRITTEN IN
- 9: BLANK

### QUESTION 6a - 6s

- 1: NOT A PROBLEM
- 2: MINOR PROBLEM
- 3: IMPORTANT PROBLEM
- 4: MAJOR PROBLEM
- 5: EXTREME PROBLEM
- 8: OTHER COMMENT WRITTEN IN
- 9: BLANK

### QUESTION 7a - 7g

- 1: EXTREMELY POOR
- 2: VERY POOR
- 3: POOR
- 4: JUST AVERAGE
- 5: GOOD
- 6: VERY GOOD
- 7: EXTREMELY GOOD
- 8: OTHER COMMENT WRITTEN IN
- 9: BLANK

### QUESTION 8a - 8m

- **1: 0 TIMES**
- 2: 1-4 TIMES
- 3: 5-8 TIMES
- 4: 10-19 TIMES
- 5: 20-29 TIMES
- 6: 30+ TIMES
- 8: OTHER COMMENT WRITTEN IN
- 9: BLANK

### QUESTION 9a - 9p

- 1: STRONGLY DISAGREE
- 2: DISAGREE
- 3: NEITHER AGREE NOR DISAGREE
- 4: AGREE
- 5: STRONGLY AGREE
- 8: OTHER COMMENT WRITTEN IN
- 9: BLANK

### QUESTION 10a - 10p

- 1: EXTREMELY POOR
- 2: VERY POOR
- 3: POOR
- 4: JUST AVERAGE
- 5: GOOD
- 6: VERY GOOD
- 7: EXTREMELY GOOD
- 8: OTHER COMMENT WRITTEN IN
- 9: BLANK

### QUESTION 11a - 11q

- 1: EXTREMELY POOR
- 2: VERY POOR
- 3: POOR
- 4: JUST AVERAGE
- 5: GOOD
- 6: VERY GOOD
- 7: EXTREMELY GOOD
- 8: OTHER COMMENT WRITTEN IN
- 9: BLANK

#### **QUESTION 12**

- 1: EXTREMELY POOR
- 2: VERY POOR
- 3: POOR
- 4: JUST AVERAGE
- 5: GOOD
- 6: VERY GOOD
- 7: EXTREMELY GOOD
- 8: OTHER COMMENT WRITTEN IN
- 9: BLANK

### **QUESTION 13a - 13z2**

1 VERY LOW PRIORITY

- 2 LOW PRIORITY
- 3 MODERATE PRIORITY
- **4 HIGH PRIORITY**
- **5 VERY HIGH PRIORITY**
- 8: OTHER COMMENT WRITTEN IN
- 9 BLANK

### **QUESTION 14 1 - 14 3**

- 1: IMPROVE TRAFFIC FLOW
- 2: REDUCE TRAFFIC
- 3: MORE YOUTH SPORTS PROGRAMS
- 4: PRESERVE HISTORIC BUILDING AND HISTORIC NEIGHBORHOODS
- 5: DEVELOP MORE NEIGHBORHOOD PARKS
- 6: ACQUIRE MORE OPEN SPACE LAND
- 7: IMPROVE PEDESTRIAN AND BIKE TRAILS
- 8: INCREASE SERVICES FOR SENIORS
- 9: ADD MORE SPACE FOR ARTS/CULTURAL EVENTS
- 10: INCREASE ART IN PUBLIC PLACES
- 11: REDUCE CRIME
- 12: PROVIDE ADDITIONAL TRANSPORTATION OPTIONS
- 13: REDUCE ILLEGAL DRUG USE
- 14: ADDITIONAL ADULT SPORTS PROGRAMS
- 15: INCREASE LIBRARY'S BOOK COLLECTION
- 16: DEVELOP ADDITIONAL PARKS
- 17: INCREASE POLICE PRESENCE IN YOUR NEIGHBORHOOD
- 18: INCREASE POLICE PRESENCE IN DOWNTOWN AREAS
- 19: INCREASE HOUSING FOR LOW OR MODERATE INCOME PEOPLE
- 20: REPAIR/CONSTRUCTION OF PUBLIC STREETS
- 21: INCREASE LIBRARY'S SPECIAL PROGRAMS
- 22: INCREASE FIRE PROTECTION
- 23: IMPROVE WATER AND SEWER SYSTEMS
- 24: INCREASE WATER SUPPLIES
- 25: ACCESS TO HIGH SPEED INTERNET
- 26: REDUCE JUNK AND GARBAGE AROUND HOMES
- 27: INCREASE WEED CONTROL IN CITY
- 87: UNINTELLIGIBLE
- 88: OTHER RESPONSE
- 99: BLANK

#### QUESTION 15a - 15e

- 1: EXTREMELY POOR
- 2: VERY POOR
- 3: POOR
- 4: JUST AVERAGE

- 5: GOOD
- 6: VERY GOOD
- 7: EXTREMELY GOOD
- 0: NEVER USED
- 8: OTHER COMMENT WRITTEN IN
- 9: BLANK

### **QUESTION 16A - 16 K**

- 1: EXTREMELY POOR
- 2: VERY POOR
- 3: POOR
- 4: JUST AVERAGE
- 5: GOOD
- 6: VERY GOOD
- 7: EXTREMELY GOOD
- 8: OTHER COMMENT WRITTEN IN
- 9: BLANK

### QUESTION 17a - 17g

- 1: STRONGLY OPPOSE
- 2: OPPOSE
- 3: EQUALLY SUPPORT-OPPOSE
- 4: SUPPORT
- 5: STRONGLY SUPPORT
- 8: OTHER COMMENT WRITTEN IN
- 9: BLANK

### **QUESTION 18**

- 1: NOT LIKELY
- 2:
- 3:
- 4:
- 5:
- 6:
- 7:
- 8:
- 9:
- 10: VERY LIKELY
- 88: OTHER COMMENT WRITTEN IN
- 99: BLANK

### **QUESTION 19**

- 1: MALE
- 2: FEMALE

8: OTHER COMMENT WRITTEN IN

9: BLANK

### **QUESTION 20**

1927 - 2004: REPORTED YEAR RESPONDENT WAS BORN

8888: INCOMPLETE RESPONSE/OTHER COMMENT WRITTEN IN

9999: BLANK

#### **QUESTION 21**

0 – 99: REPORTED NUMBER OF YEARS RESPONDENT HAS LIVED IN SPRINGVILLE

888: INCOMPLETE RESPONSE/OTHER COMMENT WRITTEN IN

999: BLANK

### **QUESTION 22**

1: 1-11 GRADE

2: HIGH SCHOOL DIPLOMA

3: SOME COLLEGE

4: ASSOCIATE DEGREE

5: BACHELORS DEGREE

**6: MASTERS DEGREE** 

7: PHD, MD, JD, ETC.

8: OTHER COMMENT WRITTEN IN

9: BLANK

### **QUESTION 23**

1: HISPANIC/LATINO

2: AFRICAN-AMERICAN/BLACK

3: ASIAN/PACIFIC ISLANDER

4: WHITE

5: NATIVE AMERICAN

6: OTHER

8: OTHER COMMENT WRITTEN IN

9: BLANK

### **QUESTION 24**

1: YES

2: NO

8: OTHER COMMENT WRITTEN IN

9: BLANK

### **QUESTION 25**

1: YES

2: NO

3: NOT SURE

- 8: OTHER COMMENT WRITTEN IN
- 9: BLANK

#### **QUESTION 26**

- 1: YES
- 2: NO
- 8: OTHER COMMENT WRITTEN IN
- 9: BLANK

#### **QUESTION 27**

- 1 10: REPORTED NUMBER OF PEOPLE CURRENTLY LIVING IN HOUSEHOLD
- 888: OTHER COMMENT WRITTEN IN
- 999: BLANK

### **QUESTION 28**

- 1: MARRIED
- 2: SEPARATED
- 3: DIVORCED
- 4: WIDOWED
- 5: NEVER MARRIED
- 8: OTHER COMMENT WRITTEN IN
- 9: BLANK

#### **QUESTION 29**

- 1: SINGLE FAMILY
- 2: DUPLEX (2 UNITS)
- 3: APARTMENT (3-4 UNITS)
- 4: APARTMENT (5 OR MORE UNITS)
- 5: MOBILE HOME
- 6: OTHER
- 8: OTHER COMMENT WRITTEN IN
- 9: BLANK

### **QUESTION 30**

- 1: OWN
- 2: RENT
- 8: OTHER COMMENT WRITTEN IN
- 9: BLANK

### **QUESTION 31**

- 1: EMPLOYED FULL-TIME
- 2: EMPLOYED PART-TIME
- 3: HOMEMAKER
- 4: RETIRED

- 5: STUDENT
- 6: UNEMPLOYED
- 8: LEFT BLANK, BUT ANSWERED Q32
- 9: BLANK

### **QUESTION 32**

NOTE: Numerical values for open-ended responses to "5 Other (city?)" were assigned based on preliminary evaluation of responses, additional analysis is needed. Moreover, preliminary assignment of numerical values was based on schemas developed during previous iterations of the Springville Citizens' Viewpoints survey.

- 1: SPRINGVILLE
- 2: PROVO
- 3: SPANISH FORK
- 4: OREM
- 5: OTHER
- 6: LEHI
- 7: AMERICAN FORK
- 8: PLEASANT GROVE
- 9: LINDON
- 10: SALT LAKE CITY
- 11: MURRAY
- 12: WEST JORDAN
- 13: MIDVALE
- 14: SOUTH JORDAN
- 15: SANDY
- 16: RIVERTON
- 17: DRAPER
- 18: MAPLETON
- 19: PAYSON
- 20: OTHER CITY UTAH COUNTY
- 21: OTHER CITY SALT LAKE COUNTY
- 22: OTHER CITY EAST OF UTAH COUNTY
- 23: OTHER CITY SOUTH OF UTAH COUNTY
- 24: OTHER CITY NORTH OF SALT LAKE COUNTY
- 25: CITY OUTSIDE OF UTAH
- 26: CITY OUTSIDE OF COUNTRY
- 27: ENTIRE STATE
- 88: BASED ON PREVIOUS RESPONSE, RESPONDENT WAS NOT EXPECTED TO ANSWER THIS QUESTION
- 97: OTHER COMMENT
- 98: NOT APPLICABLE
- 99: BLANK

### **QUESTION 33**

- 1: YES
- 2: NO
- 8: BASED ON PREVIOUS RESPONSE, RESPONDENT WAS NOT EXPECTED TO ANSWER THIS QUESTION
- 9: BLANK

#### **QUESTION 34**

- 1: LESS THAN \$15,000
- 2: \$15,000-\$34,999
- 3: \$35,000-\$49,999
- 4: \$50,000-\$74,999
- 5: \$75,000-\$99,999
- 6: \$100,000-\$124,999
- 7: \$125,000-\$149,999
- 8: \$150,000+
- 9: BLANK
- 77: WRITTEN STATEMENT REFUSING TO ANSWER QUESTION

### **QUESTION 35**

- 1: NO RESPONSE PROVIDED
- 2: COMMENT MADE
- 9: BLANK

### **QUESTION 36**

- 1: NO RESPONSE PROVIDED
- 2: COMMENT MADE
- 9: BLANK

#### **QUESTION 37**

NOTE: Numerical values were assigned based on preliminary evaluation of responses to question 37. Moreover, preliminary assignment of numerical values was based on overlaying previous schemas, developed during previous iterations of the Springville Citizens' Viewpoints survey, onto the current survey instrument (see figure 1).

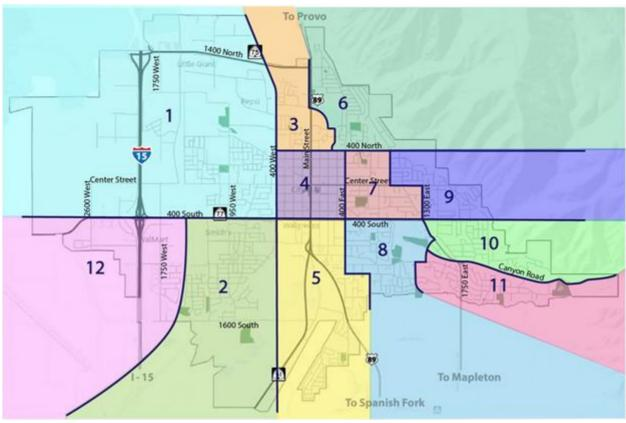


Figure 1: overlaying neighborhood schemas

- 1: WEST FIELDS
- 2: WEST FIELDS SOUTH
- 3: NORTH CENTRAL
- 4: PLAT A
- 5: SOUTH CENTRAL
- 6: NORTH EAST
- 7: MEMORIAL PARK
- 8: BROOKSIDE
- 9: FOOTHILLS
- 10: MURDOCK
- 11: HUNTER VALLEY
- 12: CAMELOT/OUTLOOK
- 99: BLANK

### **SURVEY MODE**

- 1: Online
- 2: Paper

# Language

- 1: English
- 2: Spanish

# 2023 SPRINGVILLE CITIZENS' VIEWPOINTS

# **SURVEY RESPONSE FREQUENCIES**

1. To start, we would like to know how you feel about Springville as a place to live. Please circle the number that best reflects how you rate each of the following aspects of Springville:

1a rate: the overall quality of life in Springville

					Cumulative
		Frequency	Percent	Valid Percent	Percent
Valid	extremely poor	1	.1	.1	.1
	very poor	1	.1	.1	.2
	poor	14	1.1	1.1	1.2
	just average	64	4.8	4.9	6.1
	good	267	20.1	20.2	26.3
	very good	724	54.6	54.9	81.2
	extremely good	248	18.7	18.8	100.0
	Total	1319	99.5	100.0	
Missing	blank	7	.5		
Total		1326	100.0		

1b rate: the overall quality of your neighborhood

					Cumulative
		Frequency	Percent	Valid Percent	Percent
Valid	extremely poor	2	.2	.2	.2
	very poor	9	.7	.7	.8
	poor	32	2.4	2.4	3.3
	just average	114	8.6	8.7	12.0
	good	320	24.1	24.4	36.3
	very good	549	41.4	41.8	78.1
	extremely good	287	21.6	21.9	100.0
	Total	1313	99.0	100.0	
Missing	blank	13	1.0		
Total		1326	100.0		

1c rate: Springville as a place to raise young children

					Cumulative
		Frequency	Percent	Valid Percent	Percent
Valid	extremely poor	2	.2	.2	.2
	very poor	7	.5	.5	.7
	poor	9	.7	.7	1.4
	just average	73	5.5	5.7	7.1
	good	273	20.6	21.2	28.3
	very good	632	47.7	49.2	77.5
	extremely good	289	21.8	22.5	100.0
	Total	1285	96.9	100.0	
Missing	other comment	5	.4		
	blank	36	2.7		
	Total	41	3.1		
Total		1326	100.0		

# 1d rate: Springville as a place to raise teenagers

					Cumulative
		Frequency	Percent	Valid Percent	Percent
Valid	extremely poor	5	.4	.4	.4
	very poor	7	.5	.5	.9
	poor	43	3.2	3.4	4.3
	just average	156	11.8	12.2	16.5
	good	369	27.8	28.8	45.2
	very good	520	39.2	40.6	85.8
	extremely good	182	13.7	14.2	100.0
	Total	1282	96.7	100.0	
Missing	other comment	6	.5		
	blank	38	2.9		
	Total	44	3.3		
Total		1326	100.0		

# 1e rate: Springville as a place to retire

					Cumulative
		Frequency	Percent	Valid Percent	Percent
Valid	extremely poor	7	.5	.5	.5
	very poor	12	.9	.9	1.5
	poor	37	2.8	2.9	4.3
	just average	177	13.3	13.6	18.0

	good	301	22.7	23.2	41.1
	very good	526	39.7	40.5	81.7
	extremely good	238	17.9	18.3	100.0
	Total	1298	97.9	100.0	
Missing	other comment	2	.2		
	blank	26	2.0		
	Total	28	2.1		
Total		1326	100.0		

# 2. Please rate each of the following characteristics of Springville:

2a rate: the overall appearance of the city

					Cumulative
		Frequency	Percent	Valid Percent	Percent
Valid	extremely poor	3	.2	.2	.2
	very poor	4	.3	.3	.5
	poor	33	2.5	2.5	3.0
	just average	200	15.1	15.2	18.3
	good	487	36.7	37.0	55.3
	very good	499	37.6	37.9	93.2
	extremely good	89	6.7	6.8	100.0
	Total	1315	99.2	100.0	
Missing	other comment	1	.1		
	blank	10	.8		
	Total	11	.8		
Total		1326	100.0		

2b rate: the quality of K-12 schools in Springville

		Frequency	Percent	Valid Percent	Cumulative Percent
Valid	extremely poor	5	.4	.4	.4
	very poor	6	.5	.5	.9
	poor	35	2.6	2.8	3.7
	just average	199	15.0	16.0	19.7
	good	452	34.1	36.3	56.0
	very good	440	33.2	35.4	91.4
	extremely good	107	8.1	8.6	100.0

	Total	1244	93.8	100.0	
Missing	other comment	10	.8		
	blank	72	5.4		
	Total	82	6.2		
Total		1326	100.0		

# 2c rate: opportunities for leisure time activities

					Cumulative
		Frequency	Percent	Valid Percent	Percent
Valid	extremely poor	12	.9	.9	.9
	very poor	24	1.8	1.8	2.8
	poor	105	7.9	8.0	10.8
	just average	330	24.9	25.3	36.1
	good	416	31.4	31.9	67.9
	very good	304	22.9	23.3	91.2
	extremely good	115	8.7	8.8	100.0
	Total	1306	98.5	100.0	
Missing	other comment	1	.1		
	blank	19	1.4		
	Total	20	1.5		
Total		1326	100.0		

# 2d rate: shopping opportunities

					Cumulative
		Frequency	Percent	Valid Percent	Percent
Valid	extremely poor	36	2.7	2.7	2.7
	very poor	69	5.2	5.2	8.0
	poor	294	22.2	22.3	30.3
	just average	472	35.6	35.8	66.1
	good	283	21.3	21.5	87.6
	very good	128	9.7	9.7	97.3
	extremely good	36	2.7	2.7	100.0
	Total	1318	99.4	100.0	
Missing	blank	8	.6		
Total		1326	100.0		

2e rate: recreational opportunities

					Cumulative
		Frequency	Percent	Valid Percent	Percent
Valid	extremely poor	15	1.1	1.1	1.1
	very poor	29	2.2	2.2	3.4
	poor	101	7.6	7.7	11.1
	just average	326	24.6	24.9	36.0
	good	424	32.0	32.4	68.4
	very good	314	23.7	24.0	92.4
	extremely good	99	7.5	7.6	100.0
	Total	1308	98.6	100.0	
Missing	other comment	2	.2		
	blank	16	1.2		
	Total	18	1.4		
Total		1326	100.0		

# 2f rate: opportunities to attend cultural activities

					Cumulative
		Frequency	Percent	Valid Percent	Percent
Valid	extremely poor	11	.8	.8	.8
	very poor	21	1.6	1.6	2.5
	poor	92	6.9	7.1	9.5
	just average	334	25.2	25.7	35.2
	good	430	32.4	33.0	68.2
	very good	305	23.0	23.4	91.6
	extremely good	109	8.2	8.4	100.0
	Total	1302	98.2	100.0	
Missing	other comment	1	.1		
	blank	23	1.7		
	Total	24	1.8		
Total		1326	100.0		

# 2g rate: access to high speed internet service

					Cumulative
		Frequency	Percent	Valid Percent	Percent
Valid	extremely poor	14	1.1	1.1	1.1
	very poor	22	1.7	1.7	2.8
	poor	72	5.4	5.5	8.3

	just average	211	15.9	16.2	24.5
	good	336	25.3	25.8	50.2
	very good	421	31.7	32.3	82.5
	extremely good	228	17.2	17.5	100.0
	Total	1304	98.3	100.0	
Missing	other comment	3	.2		
	blank	19	1.4		
	Total	22	1.7		
Total		1326	100.0		

2h rate: the quality of city parks

					Cumulative
		Frequency	Percent	Valid Percent	Percent
Valid	extremely poor	9	.7	.7	.7
	very poor	9	.7	.7	1.4
	poor	37	2.8	2.8	4.2
	just average	171	12.9	13.0	17.2
	good	407	30.7	31.0	48.1
	very good	508	38.3	38.6	86.8
	extremely good	174	13.1	13.2	100.0
	Total	1315	99.2	100.0	
Missing	blank	11	.8		
Total		1326	100.0		

# 3. How safe do you feel from the following happening to you in Springville:

3a feel: violent crimes

		Frequency	Percent	Valid Percent	Cumulative Percent
Valid	extremely unsafe	1	.1	.1	.1
	very unsafe	5	.4	.4	.5
	somewhat unsafe	38	2.9	2.9	3.4
	neither safe or unsafe	78	5.9	6.0	9.3
	somewhat safe	270	20.4	20.7	30.0
	very safe	702	52.9	53.8	83.8
	extremely safe	212	16.0	16.2	100.0

Total	1306	98.5	100.0	
Missing blank	20	1.5		
Total	1326	100.0		

# 3b feel: property crimes

					Cumulative
		Frequency	Percent	Valid Percent	Percent
Valid	extremely unsafe	3	.2	.2	.2
	very unsafe	24	1.8	1.8	2.1
	somewhat unsafe	100	7.5	7.6	9.7
	neither safe or unsafe	126	9.5	9.6	19.3
	somewhat safe	479	36.1	36.6	55.9
	very safe	482	36.3	36.8	92.7
	extremely safe	96	7.2	7.3	100.0
	Total	1310	98.8	100.0	
Missing	blank	16	1.2		
Total		1326	100.0		

### 3c feel: hillside fires

					Cumulative
		Frequency	Percent	Valid Percent	Percent
Valid	extremely unsafe	11	.8	.8	.8
	very unsafe	22	1.7	1.7	2.5
	somewhat unsafe	92	6.9	7.1	9.6
	neither safe or unsafe	143	10.8	11.0	20.6
	somewhat safe	330	24.9	25.3	45.9
	very safe	469	35.4	36.0	81.8
	extremely safe	237	17.9	18.2	100.0
	Total	1304	98.3	100.0	
Missing	blank	22	1.7		
Total		1326	100.0		

# 3d feel: flooding

					Cumulative
		Frequency	Percent	Valid Percent	Percent
Valid	extremely unsafe	7	.5	.5	.5
	very unsafe	24	1.8	1.8	2.4
	somewhat unsafe	108	8.1	8.3	10.6

	neither safe or unsafe	146	11.0	11.2	21.8
	somewhat safe	364	27.5	27.8	49.6
	very safe	476	35.9	36.4	86.0
	extremely safe	183	13.8	14.0	100.0
	Total	1308	98.6	100.0	
Missing	blank	18	1.4		
Total		1326	100.0		

3e feel: earthquakes

	·				Cumulative
		Frequency	Percent	Valid Percent	Percent
Valid	extremely unsafe	9	.7	.7	.7
	very unsafe	31	2.3	2.4	3.1
	somewhat unsafe	167	12.6	12.8	15.9
	neither safe or unsafe	380	28.7	29.2	45.0
	somewhat safe	351	26.5	26.9	72.0
	very safe	268	20.2	20.6	92.6
	extremely safe	97	7.3	7.4	100.0
	Total	1303	98.3	100.0	
Missing	other comment	1	.1		
	blank	22	1.7		
	Total	23	1.7		
Total		1326	100.0		

# 4. How safe would you feel walking alone at night:

4a safe: in your neighborhood

		Frequency	Percent	Valid Percent	Cumulative Percent
Valid	extremely unsafe	10	.8	.8	.8
	very unsafe	25	1.9	1.9	2.7
	somewhat unsafe	100	7.5	7.6	10.3
	neither safe or unsafe	76	5.7	5.8	16.1
	somewhat safe	356	26.8	27.2	43.3
	very safe	530	40.0	40.5	83.7
	extremely safe	213	16.1	16.3	100.0

	Total	1310	98.8	100.0	
Missing	other comment	1	.1		
	blank	15	1.1		
	Total	16	1.2		
Total		1326	100.0		

# 4b safe: in Springville's downtown area

					Cumulative
		Frequency	Percent	Valid Percent	Percent
Valid	extremely unsafe	9	.7	.7	.7
	very unsafe	32	2.4	2.5	3.1
	somewhat unsafe	129	9.7	9.9	13.1
	neither safe or unsafe	171	12.9	13.1	26.2
	somewhat safe	452	34.1	34.7	60.9
	very safe	398	30.0	30.6	91.5
	extremely safe	111	8.4	8.5	100.0
	Total	1302	98.2	100.0	
Missing	other comment	1	.1		
	blank	23	1.7		
	Total	24	1.8		
Total		1326	100.0		

# 4c safe: in Springville parks

					Cumulative
		Frequency	Percent	Valid Percent	Percent
Valid	extremely unsafe	18	1.4	1.4	1.4
	very unsafe	61	4.6	4.7	6.1
	somewhat unsafe	201	15.2	15.4	21.5
	neither safe or unsafe	216	16.3	16.6	38.1
	somewhat safe	431	32.5	33.1	71.1
	very safe	314	23.7	24.1	95.2
	extremely safe	62	4.7	4.8	100.0
	Total	1303	98.3	100.0	
Missing	other comment	1	.1		
	blank	22	1.7		
	Total	23	1.7		
Total		1326	100.0		

# 5. Please circle how much you disagree or agree with the following statements:

5a I receive good value for the city taxes I pay

		Frequency	Percent	Valid Percent	Cumulative Percent
Valid	strongly disagree	40	3.0	3.1	3.1
	disagree	147	11.1	11.4	14.5
	neither agree nor disagree	455	34.3	35.2	49.6
	agree	572	43.1	44.2	93.8
	strongly agree	80	6.0	6.2	100.0
	Total	1294	97.6	100.0	
Missing	blank	32	2.4		
Total		1326	100.0		

# 5b I am aware of the overall direction that the city is taking

					Cumulative
		Frequency	Percent	Valid Percent	Percent
Valid	strongly disagree	71	5.4	5.5	5.5
	disagree	326	24.6	25.1	30.6
	neither agree nor disagree	500	37.7	38.6	69.2
	agree	358	27.0	27.6	96.8
	strongly agree	42	3.2	3.2	100.0
	Total	1297	97.8	100.0	
Missing	other comment	1	.1		
	blank	28	2.1		
	Total	29	2.2		
Total		1326	100.0		

# 5c I am pleased with the overall direction that the City is taking

					Cumulative
1		Frequency	Percent	Valid Percent	Percent
Valid	strongly disagree	53	4.0	4.1	4.1
	disagree	189	14.3	14.6	18.6
	neither agree nor disagree	647	48.8	49.8	68.5
	agree	367	27.7	28.3	96.8
	strongly agree	42	3.2	3.2	100.0

	Total	1298	97.9	100.0	
Missing	other comment	2	.2		
	blank	26	2.0		
	Total	28	2.1		
Total		1326	100.0		

# 5d I am well informed on the major issues in Springville

					Cumulative
		Frequency	Percent	Valid Percent	Percent
Valid	strongly disagree	56	4.2	4.3	4.3
	disagree	360	27.1	27.6	31.9
	neither agree nor disagree	517	39.0	39.6	71.5
	agree	329	24.8	25.2	96.8
	strongly agree	42	3.2	3.2	100.0
	Total	1304	98.3	100.0	
Missing	blank	22	1.7		
Total		1326	100.0		

### 5e Springville's city government welcomes citizen involvement

					Cumulative
		Frequency	Percent	Valid Percent	Percent
Valid	strongly disagree	30	2.3	2.3	2.3
	disagree	97	7.3	7.5	9.8
	neither agree nor disagree	526	39.7	40.6	50.4
	agree	553	41.7	42.7	93.1
	strongly agree	89	6.7	6.9	100.0
	Total	1295	97.7	100.0	
Missing	other comment	1	.1		
	blank	30	2.3		
	Total	31	2.3		
Total		1326	100.0		

# 5f Springville's elected officials care what people like me think

					Cumulative
		Frequency	Percent	Valid Percent	Percent
Valid	strongly disagree	65	4.9	5.0	5.0
	disagree	154	11.6	11.9	16.9
	neither agree nor disagree	525	39.6	40.5	57.4

	agree	467	35.2	36.0	93.4
	strongly agree	85	6.4	6.6	100.0
	Total	1296	97.7	100.0	
Missing	blank	30	2.3		
Total		1326	100.0		

# 5g I feel included as part of the Springville community

					Cumulative
		Frequency	Percent	Valid Percent	Percent
Valid	strongly disagree	38	2.9	2.9	2.9
	disagree	122	9.2	9.4	12.3
	neither agree nor disagree	455	34.3	35.1	47.4
	agree	592	44.6	45.6	93.0
	strongly agree	91	6.9	7.0	100.0
	Total	1298	97.9	100.0	
Missing	other comment	1	.1		
	blank	27	2.0		
	Total	28	2.1		
Total		1326	100.0		

# 5h My local tax dollars are being spent wisely

					Cumulative
1		Frequency	Percent	Valid Percent	Percent
Valid	strongly disagree	47	3.5	3.6	3.6
	disagree	155	11.7	11.9	15.6
	neither agree nor disagree	589	44.4	45.4	60.9
	agree	455	34.3	35.1	96.0
	strongly agree	52	3.9	4.0	100.0
	Total	1298	97.9	100.0	
Missing	blank	28	2.1		
Total		1326	100.0		

# 5i My local government responds promptly to citizen concerns

					Cumulative
		Frequency	Percent	Valid Percent	Percent
Valid	strongly disagree	43	3.2	3.3	3.3
	disagree	147	11.1	11.4	14.7
	neither agree nor disagree	700	52.8	54.2	68.9

	agree	344	25.9	26.6	95.5
	strongly agree	58	4.4	4.5	100.0
	Total	1292	97.4	100.0	
Missing	other comment	2	.2		
	blank	32	2.4		
	Total	34	2.6		
Total		1326	100.0		

# 6. To what degree do you feel the following are a problem in Springville:

# 6a traffic in neighborhoods

					Cumulative
		Frequency	Percent	Valid Percent	Percent
Valid	not a problem	338	25.5	26.2	26.2
	minor problem	478	36.0	37.1	63.3
	important problem	278	21.0	21.6	84.8
	major problem	123	9.3	9.5	94.3
	extreme problem	73	5.5	5.7	100.0
	Total	1290	97.3	100.0	
Missing	other comment	2	.2		
	blank	34	2.6		
	Total	36	2.7		
Total		1326	100.0		

# 6b traffic on the city's main streets

					Cumulative
		Frequency	Percent	Valid Percent	Percent
Valid	not a problem	81	6.1	6.2	6.2
	minor problem	319	24.1	24.5	30.7
	important problem	382	28.8	29.4	60.1
	major problem	330	24.9	25.4	85.5
	extreme problem	189	14.3	14.5	100.0
	Total	1301	98.1	100.0	
Missing	blank	25	1.9		
Total		1326	100.0		

### 6c crime

					Cumulative
		Frequency	Percent	Valid Percent	Percent
Valid	not a problem	151	11.4	11.7	11.7
	minor problem	534	40.3	41.5	53.3
	important problem	538	40.6	41.8	95.1
	major problem	52	3.9	4.0	99.1
	extreme problem	11	.8	.9	100.0
	Total	1286	97.0	100.0	
Missing	other comment	3	.2		
	blank	37	2.8		
	Total	40	3.0		
Total		1326	100.0		

# 6d drugs

					Cumulative
		Frequency	Percent	Valid Percent	Percent
Valid	not a problem	136	10.3	10.6	10.6
	minor problem	399	30.1	31.1	41.7
	important problem	539	40.6	42.0	83.6
	major problem	170	12.8	13.2	96.9
	extreme problem	40	3.0	3.1	100.0
	Total	1284	96.8	100.0	
Missing	other comment	1	.1		
	blank	41	3.1		
	Total	42	3.2		
Total		1326	100.0		

# 6e gangs

					Cumulative
		Frequency	Percent	Valid Percent	Percent
Valid	not a problem	400	30.2	31.4	31.4
	minor problem	534	40.3	41.9	73.4
	important problem	302	22.8	23.7	97.1
	major problem	30	2.3	2.4	99.5
	extreme problem	7	.5	.5	100.0
	Total	1273	96.0	100.0	
Missing	other comment	3	.2		

blank	50	3.8	
Total	53	4.0	
Total	1326	100.0	

# 6f graffiti

					Cumulative
		Frequency	Percent	Valid Percent	Percent
Valid	not a problem	337	25.4	26.2	26.2
	minor problem	674	50.8	52.5	78.7
	important problem	226	17.0	17.6	96.3
	major problem	33	2.5	2.6	98.9
	extreme problem	14	1.1	1.1	100.0
	Total	1284	96.8	100.0	
Missing	other comment	3	.2		
	blank	39	2.9		
	Total	42	3.2		
Total		1326	100.0		

# 6g underage drinking

					Cumulative
		Frequency	Percent	Valid Percent	Percent
Valid	not a problem	219	16.5	17.4	17.4
	minor problem	522	39.4	41.4	58.8
	important problem	426	32.1	33.8	92.6
	major problem	70	5.3	5.6	98.2
	extreme problem	23	1.7	1.8	100.0
	Total	1260	95.0	100.0	
Missing	other comment	1	.1		
	blank	65	4.9		
	Total	66	5.0		
Total		1326	100.0		

# 6h physical appearance of downtown Springville

					Cumulative
		Frequency	Percent	Valid Percent	Percent
Valid	not a problem	434	32.7	33.4	33.4
	minor problem	422	31.8	32.4	65.8
	important problem	296	22.3	22.8	88.5

	major problem	114	8.6	8.8	97.3
	extreme problem	35	2.6	2.7	100.0
	Total	1301	98.1	100.0	
Missing	other comment	1	.1		
	blank	24	1.8		
	Total	25	1.9		
Total		1326	100.0		

# 6i city taxes

	,				Cumulative
		Frequency	Percent	Valid Percent	Percent
Valid	not a problem	326	24.6	25.5	25.5
	minor problem	453	34.2	35.4	61.0
	important problem	333	25.1	26.1	87.0
	major problem	117	8.8	9.2	96.2
	extreme problem	49	3.7	3.8	100.0
	Total	1278	96.4	100.0	
Missing	other comment	2	.2		
	blank	46	3.5		
	Total	48	3.6		
Total		1326	100.0		

# 6j water rates

					Cumulative
		Frequency	Percent	Valid Percent	Percent
Valid	not a problem	344	25.9	26.7	26.7
	minor problem	383	28.9	29.8	56.5
	important problem	338	25.5	26.3	82.8
	major problem	153	11.5	11.9	94.7
	extreme problem	68	5.1	5.3	100.0
	Total	1286	97.0	100.0	
Missing	other comment	1	.1		
	blank	39	2.9		
	Total	40	3.0		
Total		1326	100.0		

### 6k electric rates

					Cumulative
		Frequency	Percent	Valid Percent	Percent
Valid	not a problem	287	21.6	22.2	22.2
	minor problem	374	28.2	29.0	51.2
	important problem	352	26.5	27.3	78.5
	major problem	184	13.9	14.3	92.8
	extreme problem	93	7.0	7.2	100.0
	Total	1290	97.3	100.0	
Missing	other comment	1	.1		
	blank	35	2.6		
	Total	36	2.7		
Total		1326	100.0		

# 6l sewer rates

					Cumulative
		Frequency	Percent	Valid Percent	Percent
Valid	not a problem	384	29.0	29.9	29.9
	minor problem	409	30.8	31.8	61.7
	important problem	320	24.1	24.9	86.6
	major problem	121	9.1	9.4	96.0
	extreme problem	51	3.8	4.0	100.0
	Total	1285	96.9	100.0	
Missing	other comment	1	.1		
	blank	40	3.0		
	Total	41	3.1		
Total		1326	100.0		

# 6m garbage collection rates

					Cumulative
		Frequency	Percent	Valid Percent	Percent
Valid	not a problem	463	34.9	36.1	36.1
	minor problem	408	30.8	31.8	67.9
	important problem	263	19.8	20.5	88.5
	major problem	112	8.4	8.7	97.2
	extreme problem	36	2.7	2.8	100.0
	Total	1282	96.7	100.0	
Missing	blank	44	3.3		

Total	1226	100.0	
Total	1326	100.0	

# 6n lack of recreational activities for families

					Cumulative
1		Frequency	Percent	Valid Percent	Percent
Valid	not a problem	415	31.3	32.3	32.3
	minor problem	439	33.1	34.2	66.6
	important problem	249	18.8	19.4	86.0
	major problem	128	9.7	10.0	95.9
	extreme problem	52	3.9	4.1	100.0
	Total	1283	96.8	100.0	
Missing	other comment	1	.1		
	blank	42	3.2		
	Total	43	3.2		
Total		1326	100.0		

### 60 street repair

					Cumulative
		Frequency	Percent	Valid Percent	Percent
Valid	not a problem	235	17.7	18.2	18.2
	minor problem	557	42.0	43.2	61.4
	important problem	325	24.5	25.2	86.7
	major problem	126	9.5	9.8	96.4
	extreme problem	46	3.5	3.6	100.0
	Total	1289	97.2	100.0	
Missing	blank	37	2.8		
Total		1326	100.0		

# 6p population growth

					Cumulative
		Frequency	Percent	Valid Percent	Percent
Valid	not a problem	172	13.0	13.3	13.3
	minor problem	267	20.1	20.7	34.0
	important problem	405	30.5	31.4	65.4
	major problem	271	20.4	21.0	86.4
	extreme problem	175	13.2	13.6	100.0
	Total	1290	97.3	100.0	
Missing	other comment	2	.2		

	blank	34	2.6	
	Total	36	2.7	
Total		1326	100.0	

# 6q too much commercial development

					Cumulative
		Frequency	Percent	Valid Percent	Percent
Valid	not a problem	499	37.6	38.9	38.9
	minor problem	374	28.2	29.1	68.0
	important problem	223	16.8	17.4	85.4
	major problem	110	8.3	8.6	93.9
	extreme problem	78	5.9	6.1	100.0
	Total	1284	96.8	100.0	
Missing	other comment	2	.2		
	blank	40	3.0		
	Total	42	3.2		
Total		1326	100.0		

# 6r high density residential growth

					Cumulative
		Frequency	Percent	Valid Percent	Percent
Valid	not a problem	229	17.3	17.8	17.8
	minor problem	281	21.2	21.8	39.5
	important problem	320	24.1	24.8	64.3
	major problem	248	18.7	19.2	83.6
	extreme problem	212	16.0	16.4	100.0
	Total	1290	97.3	100.0	
Missing	blank	36	2.7		
Total		1326	100.0		

# 6s junk, garbage, and weeds around homes

					Cumulative
		Frequency	Percent	Valid Percent	Percent
Valid	not a problem	179	13.5	13.8	13.8
	minor problem	524	39.5	40.4	54.2
	important problem	336	25.3	25.9	80.2
	major problem	166	12.5	12.8	93.0
	extreme problem	91	6.9	7.0	100.0

	Total	1296	97.7	100.0	
Missing	blank	30	2.3		
Total		1326	100.0		

# 7. Please rate each of the following characteristics of Springville:

7a rate: dining out options

					Cumulative
		Frequency	Percent	Valid Percent	Percent
Valid	extremely poor	150	11.3	11.5	11.5
	very poor	179	13.5	13.8	25.3
	poor	368	27.8	28.3	53.7
	just average	392	29.6	30.2	83.8
	good	150	11.3	11.5	95.4
	very good	51	3.8	3.9	99.3
	extremely good	9	.7	.7	100.0
	Total	1299	98.0	100.0	
Missing	blank	27	2.0		
Total		1326	100.0		

7b rate: employment opportunities

					Cumulative
		Frequency	Percent	Valid Percent	Percent
Valid	extremely poor	31	2.3	2.5	2.5
	very poor	71	5.4	5.6	8.1
	poor	249	18.8	19.7	27.7
	just average	631	47.6	49.9	77.6
	good	230	17.3	18.2	95.8
	very good	44	3.3	3.5	99.3
	extremely good	9	.7	.7	100.0
	Total	1265	95.4	100.0	
Missing	other comment	4	.3		
	blank	57	4.3		
	Total	61	4.6		
Total		1326	100.0		

7c rate: bus service

					Cumulative
		Frequency	Percent	Valid Percent	Percent
Valid	extremely poor	70	5.3	5.6	5.6
	very poor	81	6.1	6.5	12.1
	poor	229	17.3	18.4	30.6
	just average	536	40.4	43.1	73.7
	good	254	19.2	20.4	94.1
	very good	59	4.4	4.7	98.9
	extremely good	14	1.1	1.1	100.0
	Total	1243	93.7	100.0	
Missing	other comment	8	.6		
	blank	75	5.7		
	Total	83	6.3		
Total		1326	100.0		

# 7d rate: drinking water quality

					Cumulative
		Frequency	Percent	Valid Percent	Percent
Valid	extremely poor	26	2.0	2.0	2.0
	very poor	21	1.6	1.6	3.6
	poor	50	3.8	3.9	7.5
	just average	244	18.4	18.8	26.3
	good	384	29.0	29.6	55.9
	very good	359	27.1	27.7	83.6
	extremely good	213	16.1	16.4	100.0
	Total	1297	97.8	100.0	
Missing	other comment	1	.1		
	blank	28	2.1		
	Total	29	2.2		
Total		1326	100.0		

# 7e rate: water pressure in your home

					Cumulative
		Frequency	Percent	Valid Percent	Percent
Valid	extremely poor	26	2.0	2.0	2.0
	very poor	33	2.5	2.5	4.5
	poor	84	6.3	6.4	11.0

	just average	215	16.2	16.5	27.5
	good	429	32.4	32.9	60.4
	very good	355	26.8	27.2	87.6
	extremely good	161	12.1	12.4	100.0
	Total	1303	98.3	100.0	
Missing	blank	23	1.7		
Total		1326	100.0		

7f rate: power system reliability

					Cumulative
		Frequency	Percent	Valid Percent	Percent
Valid	extremely poor	2	.2	.2	.2
	very poor	6	.5	.5	.6
	poor	18	1.4	1.4	2.0
	just average	155	11.7	12.0	14.0
	good	365	27.5	28.2	42.2
	very good	487	36.7	37.6	79.8
	extremely good	261	19.7	20.2	100.0
	Total	1294	97.6	100.0	
Missing	blank	32	2.4		
Total		1326	100.0		

7g rate: shopping opportunities

					Cumulative
		Frequency	Percent	Valid Percent	Percent
Valid	extremely poor	83	6.3	6.4	6.4
	very poor	132	10.0	10.2	16.5
	poor	320	24.1	24.6	41.2
	just average	441	33.3	33.9	75.1
	good	227	17.1	17.5	92.5
	very good	68	5.1	5.2	97.8
	extremely good	29	2.2	2.2	100.0
	Total	1300	98.0	100.0	
Missing	other comment	1	.1		
	blank	25	1.9		
	Total	26	2.0		
Total		1326	100.0		

# 8. In 2022, about how many times have you or other household members done the following:

8a used the Springville public library

					Cumulative
		Frequency	Percent	Valid Percent	Percent
Valid	0 times	292	22.0	22.4	22.4
	1-4 times	317	23.9	24.3	46.7
	5-8 times	195	14.7	15.0	61.7
	10-19 times	198	14.9	15.2	76.8
	20-29 times	117	8.8	9.0	85.8
	30+ times	185	14.0	14.2	100.0
	Total	1304	98.3	100.0	
Missing	blank	22	1.7		
Total		1326	100.0		

#### 8b visited a Springville City park

					Cumulative
		Frequency	Percent	Valid Percent	Percent
Valid	0 times	78	5.9	6.0	6.0
	1-4 times	288	21.7	22.3	28.3
	5-8 times	274	20.7	21.2	49.5
	10-19 times	269	20.3	20.8	70.2
	20-29 times	184	13.9	14.2	84.5
	30+ times	201	15.2	15.5	100.0
	Total	1294	97.6	100.0	
Missing	blank	32	2.4		
Total		1326	100.0		

## 8c accessed the Springville City website

					Cumulative
		Frequency	Percent	Valid Percent	Percent
Valid	0 times	217	16.4	16.8	16.8
	1-4 times	338	25.5	26.1	42.9
	5-8 times	313	23.6	24.2	67.1
	10-19 times	268	20.2	20.7	87.8
	20-29 times	86	6.5	6.6	94.4
	30+ times	72	5.4	5.6	100.0

	Total	1294	97.6	100.0	
Missing	other comment	1	.1		
	blank	31	2.3		
	Total	32	2.4		
Total		1326	100.0		

# 8d played golf at the Hobble Creek Golf Course

		_			Cumulative
		Frequency	Percent	Valid Percent	Percent
Valid	0 times	1006	75.9	77.7	77.7
	1-4 times	152	11.5	11.7	89.5
	5-8 times	55	4.1	4.3	93.7
	10-19 times	32	2.4	2.5	96.2
	20-29 times	14	1.1	1.1	97.3
	30+ times	35	2.6	2.7	100.0
	Total	1294	97.6	100.0	
Missing	blank	32	2.4		
Total		1326	100.0		

## 8e used a Springville pedestrian or bike trail

					Cumulative
-		Frequency	Percent	Valid Percent	Percent
Valid	0 times	373	28.1	28.9	28.9
	1-4 times	282	21.3	21.9	50.8
	5-8 times	185	14.0	14.3	65.1
	10-19 times	158	11.9	12.2	77.4
	20-29 times	99	7.5	7.7	85.0
	30+ times	193	14.6	15.0	100.0
	Total	1290	97.3	100.0	
Missing	blank	36	2.7		
Total		1326	100.0		

# 8f visited Kelly's Grove, Rotary Park or Jolley's Ranch Canyon Park

					Cumulative
		Frequency	Percent	Valid Percent	Percent
Valid	0 times	273	20.6	21.1	21.1

	1-4 times	544	41.0	42.1	63.2
	5-8 times	267	20.1	20.6	83.8
	10-19 times	118	8.9	9.1	93.0
	20-29 times	43	3.2	3.3	96.3
	30+ times	48	3.6	3.7	100.0
	Total	1293	97.5	100.0	
Missing	other comment	1	.1		
	blank	32	2.4		
	Total	33	2.5		
Total		1326	100.0		

# 8g taken trash to the waste transfer facility

					Cumulative
		Frequency	Percent	Valid Percent	Percent
Valid	0 times	346	26.1	26.8	26.8
	1-4 times	566	42.7	43.8	70.6
	5-8 times	236	17.8	18.3	88.9
	10-19 times	84	6.3	6.5	95.4
	20-29 times	31	2.3	2.4	97.8
	30+ times	28	2.1	2.2	100.0
	Total	1291	97.4	100.0	
Missing	blank	35	2.6		
Total		1326	100.0		

# 8h taken yard waste to the City compost facility

					Cumulative
		Frequency	Percent	Valid Percent	Percent
Valid	0 times	452	34.1	34.8	34.8
	1-4 times	322	24.3	24.8	59.7
	5-8 times	215	16.2	16.6	76.3
	10-19 times	150	11.3	11.6	87.8
	20-29 times	77	5.8	5.9	93.8
	30+ times	81	6.1	6.2	100.0
	Total	1297	97.8	100.0	
Missing	other comment	1	.1		
	blank	28	2.1		
	Total	29	2.2		
Total		1326	100.0		

## 8i visited Springville Art Museum

					Cumulative
		Frequency	Percent	Valid Percent	Percent
Valid	0 times	487	36.7	37.5	37.5
	1-4 times	593	44.7	45.7	83.1
	5-8 times	134	10.1	10.3	93.5
	10-19 times	51	3.8	3.9	97.4
	20-29 times	18	1.4	1.4	98.8
	30+ times	16	1.2	1.2	100.0
	Total	1299	98.0	100.0	
Missing	blank	27	2.0		
Total		1326	100.0		

# 8j visited Springville Senior Center

					Cumulative
		Frequency	Percent	Valid Percent	Percent
Valid	0 times	1123	84.7	86.6	86.6
	1-4 times	108	8.1	8.3	94.9
	5-8 times	25	1.9	1.9	96.8
	10-19 times	16	1.2	1.2	98.1
	20-29 times	7	.5	.5	98.6
	30+ times	18	1.4	1.4	100.0
	Total	1297	97.8	100.0	
Missing	other comment	1	.1		
	blank	28	2.1		
	Total	29	2.2		
Total		1326	100.0		

# 8k swam at the Clyde Recreation Center

					Cumulative
		Frequency	Percent	Valid Percent	Percent
Valid	0 times	461	34.8	35.6	35.6
	1-4 times	267	20.1	20.6	56.2
	5-8 times	150	11.3	11.6	67.8
	10-19 times	115	8.7	8.9	76.7
	20-29 times	84	6.3	6.5	83.2
	30+ times	218	16.4	16.8	100.0

	Total	1295	97.7	100.0	
Missing	other comment	2	.2		
	blank	29	2.2		
	Total	31	2.3		
Total		1326	100.0		

# 8l taken children to Springville Civic Center splash pad

					Cumulative
		Frequency	Percent	Valid Percent	Percent
Valid	0 times	682	51.4	52.6	52.6
	1-4 times	339	25.6	26.1	78.7
	5-8 times	166	12.5	12.8	91.5
	10-19 times	71	5.4	5.5	97.0
	20-29 times	22	1.7	1.7	98.7
	30+ times	17	1.3	1.3	100.0
	Total	1297	97.8	100.0	
Missing	other comment	1	.1		
	blank	28	2.1		
	Total	29	2.2		
Total		1326	100.0		

## 8m visited Wayne Bartholomew Family Park and pond

					Cumulative
		Frequency	Percent	Valid Percent	Percent
Valid	0 times	401	30.2	30.9	30.9
	1-4 times	423	31.9	32.6	63.6
	5-8 times	262	19.8	20.2	83.8
	10-19 times	111	8.4	8.6	92.4
	20-29 times	39	2.9	3.0	95.4
	30+ times	60	4.5	4.6	100.0
	Total	1296	97.7	100.0	
Missing	other comment	1	.1		
	blank	29	2.2		
	Total	30	2.3		
Total		1326	100.0		

# 9. Please circle how much you agree that adequate measures are being taken by

# the Springville City government to:

## 9a adequate measures to: protect the natural environments of Springville

					Cumulative
-		Frequency	Percent	Valid Percent	Percent
Valid	strongly disagree	39	2.9	3.1	3.1
	disagree	123	9.3	9.6	12.7
	neither agree nor disagree	464	35.0	36.3	49.0
	agree	559	42.2	43.7	92.7
	strongly agree	93	7.0	7.3	100.0
	Total	1278	96.4	100.0	
Missing	other comment	1	.1		
	blank	47	3.5		
	Total	48	3.6		
Total		1326	100.0		

# 9b adequate measures to: protect the economic health of Springville

					Cumulative
		Frequency	Percent	Valid Percent	Percent
Valid	strongly disagree	25	1.9	2.0	2.0
	disagree	162	12.2	12.7	14.6
	neither agree nor disagree	497	37.5	38.9	53.6
	agree	526	39.7	41.2	94.8
	strongly agree	67	5.1	5.2	100.0
	Total	1277	96.3	100.0	
Missing	other comment	1	.1		
	blank	48	3.6		
	Total	49	3.7		
Total		1326	100.0		

## 9c adequate measures to: protect your quality of life

					Cumulative
		Frequency	Percent	Valid Percent	Percent
Valid	strongly disagree	25	1.9	2.0	2.0
	disagree	101	7.6	8.0	9.9
	neither agree nor disagree	381	28.7	30.0	40.0
	agree	655	49.4	51.6	91.6
	strongly agree	107	8.1	8.4	100.0

	Total	1269	95.7	100.0	
Missing	other comment	2	.2		
	blank	55	4.1		
	Total	57	4.3		
Total		1326	100.0		

# 9d adequate measures to: provide access to services for disabled residents

					Cumulative
		Frequency	Percent	Valid Percent	Percent
Valid	strongly disagree	18	1.4	1.4	1.4
	disagree	69	5.2	5.5	6.9
	neither agree nor disagree	751	56.6	59.3	66.2
	agree	373	28.1	29.5	95.7
	strongly agree	55	4.1	4.3	100.0
	Total	1266	95.5	100.0	
Missing	other comment	2	.2		
	blank	58	4.4		
	Total	60	4.5		
Total		1326	100.0		

# 9e adequate measures to: prepare the community for an emergency

					Cumulative
		Frequency	Percent	Valid Percent	Percent
Valid	strongly disagree	9	.7	.7	.7
	disagree	45	3.4	3.5	4.2
	neither agree nor disagree	233	17.6	18.3	22.5
	agree	745	56.2	58.4	80.9
	strongly agree	244	18.4	19.1	100.0
	Total	1276	96.2	100.0	
Missing	other comment	1	.1		
	blank	49	3.7		
	Total	50	3.8		
Total		1326	100.0		

9f adequate measures to: provide recreation opportunities in the community

		Fraguency	Percent	Valid Percent	Cumulative Percent
		Frequency	Percent	valid Percerit	Percent
Valid	strongly disagree	20	1.5	1.6	1.6
	disagree	80	6.0	6.3	7.8
	neither agree nor disagree	334	25.2	26.2	34.0
	agree	663	50.0	52.0	86.0
	strongly agree	178	13.4	14.0	100.0
	Total	1275	96.2	100.0	
Missing	other comment	2	.2		
	blank	49	3.7		
	Total	51	3.8		
Total		1326	100.0		

# 9g adequate measures to: reduce traffic congestion

					Cumulative
		Frequency	Percent	Valid Percent	Percent
Valid	strongly disagree	171	12.9	13.3	13.3
	disagree	417	31.4	32.5	45.8
	neither agree nor disagree	418	31.5	32.6	78.3
	agree	223	16.8	17.4	95.7
	strongly agree	55	4.1	4.3	100.0
	Total	1284	96.8	100.0	
Missing	other comment	2	.2		
	blank	40	3.0		
	Total	42	3.2		
Total		1326	100.0		

# 9h adequate measures to: maintain public infrastructure

					Cumulative
		Frequency	Percent	Valid Percent	Percent
Valid	strongly disagree	28	2.1	2.2	2.2
	disagree	116	8.7	9.1	11.3
	neither agree nor disagree	355	26.8	27.7	39.0
	agree	677	51.1	52.9	91.9
	strongly agree	104	7.8	8.1	100.0
	Total	1280	96.5	100.0	
Missing	other comment	2	.2		
	blank	44	3.3		

Total	46	3.5	
Total	1326	100.0	

## 9i adequate measures to: control graffiti

					Cumulative
		Frequency	Percent	Valid Percent	Percent
Valid	strongly disagree	5	.4	.4	.4
	disagree	59	4.4	4.6	5.0
	neither agree nor disagree	478	36.0	37.4	42.4
	agree	606	45.7	47.4	89.8
	strongly agree	130	9.8	10.2	100.0
	Total	1278	96.4	100.0	
Missing	other comment	2	.2		
	blank	46	3.5		
	Total	48	3.6		
Total		1326	100.0		

## 9j adequate measures to: reduce juvenile crime

					Cumulative
		Frequency	Percent	Valid Percent	Percent
Valid	strongly disagree	10	.8	.8	.8
	disagree	64	4.8	5.0	5.8
	neither agree nor disagree	652	49.2	51.3	57.1
	agree	461	34.8	36.2	93.3
	strongly agree	85	6.4	6.7	100.0
	Total	1272	95.9	100.0	
Missing	other comment	1	.1		
	blank	53	4.0		
	Total	54	4.1		
Total		1326	100.0		

# 9k adequate measures to: reduce drug activity

					Cumulative
		Frequency	Percent	Valid Percent	Percent
Valid	strongly disagree	19	1.4	1.5	1.5
	disagree	97	7.3	7.6	9.1
	neither agree nor disagree	672	50.7	52.8	61.9
	agree	401	30.2	31.5	93.4

	strongly agree	84	6.3	6.6	100.0
	Total	1273	96.0	100.0	
Missing	other comment	1	.1		
3	blank	52	3.9		
	Total	53	4.0		
Total		1326	100.0		

## 91 adequate measures to: reduce vandalism

					Cumulative
		Frequency	Percent	Valid Percent	Percent
Valid	strongly disagree	14	1.1	1.1	1.1
	disagree	68	5.1	5.4	6.5
	neither agree nor disagree	663	50.0	52.2	58.7
	agree	445	33.6	35.0	93.7
	strongly agree	80	6.0	6.3	100.0
	Total	1270	95.8	100.0	
Missing	other comment	2	.2		
	blank	54	4.1		
	Total	56	4.2		
Total		1326	100.0		

# 9m adequate measures to: reduce speeding on neighborhood streets

			_		Cumulative
		Frequency	Percent	Valid Percent	Percent
Valid	strongly disagree	120	9.0	9.4	9.4
	disagree	288	21.7	22.5	31.9
	neither agree nor disagree	418	31.5	32.7	64.6
	agree	378	28.5	29.6	94.2
	strongly agree	74	5.6	5.8	100.0
	Total	1278	96.4	100.0	
Missing	other comment	1	.1		
	blank	47	3.5		
	Total	48	3.6		
Total		1326	100.0		

9n adequate measures to: revitalize older neighborhoods

		Frequency	Percent	Valid Percent	Cumulative Percent
Valid	strongly disagree	80	6.0	6.3	6.3
	disagree	308	23.2	24.2	30.5
	neither agree nor disagree	639	48.2	50.2	80.7
	agree	205	15.5	16.1	96.8
	strongly agree	41	3.1	3.2	100.0
	Total	1273	96.0	100.0	
Missing	other comment	2	.2		
	blank	51	3.8		
	Total	53	4.0		
Total		1326	100.0		

# 90 provide good neighborhood planning for new developments

					Cumulative
		Frequency	Percent	Valid Percent	Percent
Valid	strongly disagree	95	7.2	7.5	7.5
	disagree	251	18.9	19.7	27.1
	neither agree nor disagree	510	38.5	40.0	67.1
	agree	353	26.6	27.7	94.8
	strongly agree	66	5.0	5.2	100.0
	Total	1275	96.2	100.0	
Missing	other comment	2	.2		
	blank	49	3.7		
	Total	51	3.8		
Total		1326	100.0		

# 9p encourage new businesses to locate in Springville

					Cumulative
		Frequency	Percent	Valid Percent	Percent
Valid	strongly disagree	190	14.3	14.9	14.9
	disagree	303	22.9	23.7	38.6
	neither agree nor disagree	484	36.5	37.9	76.5
	agree	230	17.3	18.0	94.5
	strongly agree	70	5.3	5.5	100.0
	Total	1277	96.3	100.0	
Missing	other comment	1	.1		
	blank	48	3.6		

Total	49	3.7	
Total	1326	100.0	

# 10. How would you rate the quality of each of the following Springville City services:

10a rate: police services

					Cumulative
		Frequency	Percent	Valid Percent	Percent
Valid	extremely poor	13	1.0	1.0	1.0
	very poor	13	1.0	1.0	2.0
	poor	32	2.4	2.5	4.6
	just average	204	15.4	16.1	20.6
	good	467	35.2	36.8	57.4
	very good	413	31.1	32.5	90.0
	extremely good	127	9.6	10.0	100.0
	Total	1269	95.7	100.0	
Missing	other comment	3	.2		
	blank	54	4.1		
	Total	57	4.3		
Total		1326	100.0		

10b rate: police response times

					Cumulative
		Frequency	Percent	Valid Percent	Percent
Valid	extremely poor	6	.5	.5	.5
	very poor	7	.5	.6	1.0
	poor	24	1.8	1.9	3.0
	just average	246	18.6	19.6	22.6
	good	495	37.3	39.5	62.1
	very good	369	27.8	29.5	91.6
	extremely good	105	7.9	8.4	100.0
	Total	1252	94.4	100.0	
Missing	other comment	7	.5		
	blank	67	5.1		
	Total	74	5.6		
Total		1326	100.0		

10c rate: fire services

					Cumulative
		Frequency	Percent	Valid Percent	Percent
Valid	extremely poor	1	.1	.1	.1
	very poor	4	.3	.3	.4
	poor	10	.8	.8	1.2
	just average	186	14.0	14.9	16.1
	good	468	35.3	37.4	53.4
	very good	430	32.4	34.3	87.8
	extremely good	153	11.5	12.2	100.0
	Total	1252	94.4	100.0	
Missing	other comment	3	.2		
	blank	71	5.4		
	Total	74	5.6		
Total		1326	100.0		

## 10d rate: emergency medical/ambulances

					Cumulative
		Frequency	Percent	Valid Percent	Percent
Valid	extremely poor	3	.2	.2	.2
	very poor	6	.5	.5	.7
	poor	13	1.0	1.0	1.7
	just average	185	14.0	14.7	16.5
	good	455	34.3	36.2	52.6
	very good	427	32.2	33.9	86.6
	extremely good	169	12.7	13.4	100.0
	Total	1258	94.9	100.0	
Missing	other comment	6	.5		
	blank	62	4.7		
	Total	68	5.1		
Total		1326	100.0		

# 10e rate: ambulance response times

					Cumulative
		Frequency	Percent	Valid Percent	Percent
Valid	extremely poor	4	.3	.3	.3
	very poor	4	.3	.3	.6

	poor	11	.8	.9	1.5
	just average	195	14.7	15.7	17.2
	good	469	35.4	37.7	54.9
	very good	404	30.5	32.5	87.4
	extremely good	156	11.8	12.6	100.0
	Total	1243	93.7	100.0	
Missing	other comment	9	.7		
	blank	74	5.6		
	Total	83	6.3		
Total		1326	100.0		

10f rate: animal control

					Cumulative
		Frequency	Percent	Valid Percent	Percent
Valid	extremely poor	19	1.4	1.5	1.5
	very poor	18	1.4	1.4	3.0
	poor	54	4.1	4.3	7.3
	just average	329	24.8	26.2	33.5
	good	465	35.1	37.1	70.6
	very good	295	22.2	23.5	94.1
	extremely good	74	5.6	5.9	100.0
	Total	1254	94.6	100.0	
Missing	other comment	3	.2		
	blank	69	5.2		
	Total	72	5.4		
Total		1326	100.0		

10g rate: condition of streets and road surfaces

					Cumulative
		Frequency	Percent	Valid Percent	Percent
Valid	extremely poor	11	.8	.9	.9
	very poor	26	2.0	2.0	2.9
	poor	89	6.7	6.9	9.8
	just average	360	27.1	28.0	37.8
	good	467	35.2	36.3	74.1
	very good	266	20.1	20.7	94.8
	extremely good	67	5.1	5.2	100.0
	Total	1286	97.0	100.0	

Missing	other comment	1	.1	
	blank	39	2.9	
	Total	40	3.0	
Total		1326	100.0	

10h rate: garbage collection

					Cumulative
		Frequency	Percent	Valid Percent	Percent
Valid	extremely poor	3	.2	.2	.2
	very poor	7	.5	.5	.8
	poor	14	1.1	1.1	1.9
	just average	152	11.5	11.8	13.7
	good	420	31.7	32.6	46.3
	very good	495	37.3	38.4	84.7
	extremely good	197	14.9	15.3	100.0
	Total	1288	97.1	100.0	
Missing	blank	38	2.9		
Total		1326	100.0		

10i rate: water services

					Cumulative
		Frequency	Percent	Valid Percent	Percent
Valid	extremely poor	8	.6	.6	.6
	very poor	7	.5	.5	1.2
	poor	24	1.8	1.9	3.0
	just average	179	13.5	13.9	17.0
	good	429	32.4	33.4	50.4
	very good	473	35.7	36.8	87.2
	extremely good	165	12.4	12.8	100.0
	Total	1285	96.9	100.0	
Missing	blank	41	3.1		
Total		1326	100.0		

10j rate: sewer services

					Cumulative
		Frequency	Percent	Valid Percent	Percent
Valid	extremely poor	5	.4	.4	.4
	very poor	3	.2	.2	.6

	poor	6	.5	.5	1.1
	just average	202	15.2	15.7	16.8
	good	450	33.9	35.0	51.9
	very good	457	34.5	35.6	87.5
	extremely good	161	12.1	12.5	100.0
	Total	1284	96.8	100.0	
Missing	blank	42	3.2		
Total		1326	100.0		

10k rate: electric services

					Cumulative
		Frequency	Percent	Valid Percent	Percent
Valid	extremely poor	3	.2	.2	.2
	very poor	1	.1	.1	.3
	poor	26	2.0	2.0	2.3
	just average	189	14.3	14.7	17.1
	good	426	32.1	33.2	50.2
	very good	446	33.6	34.7	85.0
	extremely good	193	14.6	15.0	100.0
	Total	1284	96.8	100.0	
Missing	blank	42	3.2		
Total		1326	100.0		

10l rate: snow removal

					Cumulative
		Frequency	Percent	Valid Percent	Percent
Valid	extremely poor	12	.9	.9	.9
	very poor	24	1.8	1.9	2.8
	poor	94	7.1	7.3	10.1
	just average	282	21.3	21.9	32.0
	good	442	33.3	34.4	66.4
	very good	316	23.8	24.6	91.0
	extremely good	116	8.7	9.0	100.0
	Total	1286	97.0	100.0	
Missing	blank	40	3.0		
Total		1326	100.0		

10m rate: street lighting

					Cumulative
		Frequency	Percent	Valid Percent	Percent
Valid	extremely poor	14	1.1	1.1	1.1
	very poor	28	2.1	2.2	3.3
	poor	97	7.3	7.5	10.8
	just average	289	21.8	22.5	33.3
	good	432	32.6	33.6	66.8
	very good	323	24.4	25.1	91.9
	extremely good	104	7.8	8.1	100.0
	Total	1287	97.1	100.0	
Missing	blank	39	2.9		
Total		1326	100.0		

10n rate: condition of sidewalks

					Cumulative
		Frequency	Percent	Valid Percent	Percent
Valid	extremely poor	20	1.5	1.6	1.6
	very poor	31	2.3	2.4	4.0
	poor	166	12.5	12.9	16.9
	just average	329	24.8	25.6	42.5
	good	411	31.0	32.0	74.5
	very good	266	20.1	20.7	95.2
	extremely good	62	4.7	4.8	100.0
	Total	1285	96.9	100.0	
Missing	blank	41	3.1		
Total		1326	100.0		

10o rate: library services

		Frequency	Percent	Valid Percent	Cumulative Percent
Valid	extremely poor	2	.2	.2	.2
	very poor	3	.2	.2	.4
	poor	12	.9	.9	1.3
	just average	144	10.9	11.2	12.6
	good	265	20.0	20.7	33.2
	very good	477	36.0	37.2	70.4
	extremely good	379	28.6	29.6	100.0
	Total	1282	96.7	100.0	

Missing	other comment	1	.1	
	blank	43	3.2	
	Total	44	3.3	
Total		1326	100.0	

10p rate: Springville Art Museum

					Cumulative
		Frequency	Percent	Valid Percent	Percent
Valid	extremely poor	3	.2	.2	.2
	very poor	3	.2	.2	.5
	poor	6	.5	.5	.9
	just average	137	10.3	10.8	11.7
	good	313	23.6	24.6	36.4
	very good	447	33.7	35.2	71.6
	extremely good	361	27.2	28.4	100.0
	Total	1270	95.8	100.0	
Missing	other comment	2	.2		
	blank	54	4.1		
	Total	56	4.2		
Total		1326	100.0		

# 11. How would you rate the quality of each of the following Springville City services:

11a rate: cemetery

					Cumulative
		Frequency	Percent	Valid Percent	Percent
Valid	very poor	1	.1	.1	.1
	poor	14	1.1	1.1	1.2
	just average	255	19.2	20.7	22.0
	good	454	34.2	36.9	58.9
	very good	384	29.0	31.2	90.1
	extremely good	122	9.2	9.9	100.0
	Total	1230	92.8	100.0	
Missing	other comment	5	.4		
	blank	91	6.9		
	Total	96	7.2		

10tal 1326 100.0	Total	1326	100.0		
------------------	-------	------	-------	--	--

11b rate: recreation programs and classes

					Cumulative
		Frequency	Percent	Valid Percent	Percent
Valid	extremely poor	5	.4	.4	.4
	very poor	8	.6	.6	1.0
	poor	37	2.8	3.0	4.0
	just average	277	20.9	22.3	26.3
	good	446	33.6	35.9	62.1
	very good	354	26.7	28.5	90.6
	extremely good	117	8.8	9.4	100.0
	Total	1244	93.8	100.0	
Missing	other comment	3	.2		
	blank	79	6.0		
	Total	82	6.2		
Total		1326	100.0		

11c rate: services to seniors

					Cumulative
		Frequency	Percent	Valid Percent	Percent
Valid	extremely poor	3	.2	.2	.2
	very poor	12	.9	1.0	1.2
	poor	43	3.2	3.6	4.8
	just average	394	29.7	32.6	37.4
	good	461	34.8	38.2	75.6
	very good	238	17.9	19.7	95.3
	extremely good	57	4.3	4.7	100.0
	Total	1208	91.1	100.0	
Missing	other comment	6	.5		
	blank	112	8.4		
	Total	118	8.9		
Total		1326	100.0		

11d rate: recreation center

					Cumulative
		Frequency	Percent	Valid Percent	Percent
Valid	extremely poor	8	.6	.6	.6
	very poor	8	.6	.6	1.3
	poor	33	2.5	2.7	4.0
	just average	199	15.0	16.1	20.1
	good	412	31.1	33.4	53.5
	very good	407	30.7	33.0	86.5
	extremely good	166	12.5	13.5	100.0
	Total	1233	93.0	100.0	
Missing	other comment	3	.2		
	blank	90	6.8		
	Total	93	7.0		
Total		1326	100.0		

# 11e rate: city planning and zoning

					Cumulative
		Frequency	Percent	Valid Percent	Percent
Valid	extremely poor	37	2.8	3.0	3.0
	very poor	41	3.1	3.3	6.4
	poor	166	12.5	13.5	19.9
	just average	407	30.7	33.2	53.1
	good	397	29.9	32.4	85.4
	very good	140	10.6	11.4	96.8
	extremely good	39	2.9	3.2	100.0
	Total	1227	92.5	100.0	
Missing	other comment	3	.2		
	blank	96	7.2		
	Total	99	7.5		
Total		1326	100.0		

# 11f rate: Springville City's web site

					Cumulative
		Frequency	Percent	Valid Percent	Percent
Valid	extremely poor	9	.7	.7	.7
	very poor	19	1.4	1.5	2.3
	poor	61	4.6	5.0	7.2
	just average	387	29.2	31.4	38.7

		4.40	00.4	20.0	
	good	443	33.4	36.0	74.7
	very good	239	18.0	19.4	94.1
	extremely good	73	5.5	5.9	100.0
	Total	1231	92.8	100.0	
Missing	other comment	4	.3		
	blank	91	6.9		
	Total	95	7.2		
Total		1326	100.0		

# 11g rate: city campgrounds in Hobble Creek canyon

					Cumulative
		Frequency	Percent	Valid Percent	Percent
Valid	extremely poor	3	.2	.2	.2
	very poor	3	.2	.2	.5
	poor	23	1.7	1.9	2.4
	just average	231	17.4	18.7	21.1
	good	488	36.8	39.5	60.6
	very good	358	27.0	29.0	89.6
	extremely good	128	9.7	10.4	100.0
	Total	1234	93.1	100.0	
Missing	other comment	3	.2		
	blank	89	6.7		
	Total	92	6.9		
Total		1326	100.0		

# 11h rate: Hobble Creek Golf course

					Cumulative
		Frequency	Percent	Valid Percent	Percent
Valid	extremely poor	4	.3	.3	.3
	very poor	1	.1	.1	.4
	poor	4	.3	.3	.8
	just average	222	16.7	18.6	19.4
	good	394	29.7	33.1	52.4
	very good	384	29.0	32.2	84.6
	extremely good	183	13.8	15.4	100.0
	Total	1192	89.9	100.0	
Missing	other comment	4	.3		
	blank	130	9.8		

Total	134	10.1	
Total	1326	100.0	

# 11i rate: residential recycling programs

					Cumulative
		Frequency	Percent	Valid Percent	Percent
Valid	extremely poor	29	2.2	2.4	2.4
	very poor	44	3.3	3.6	5.9
	poor	157	11.8	12.7	18.7
	just average	401	30.2	32.5	51.2
	good	351	26.5	28.5	79.6
	very good	196	14.8	15.9	95.5
	extremely good	55	4.1	4.5	100.0
	Total	1233	93.0	100.0	
Missing	other comment	2	.2		
	blank	91	6.9		
	Total	93	7.0		
Total		1326	100.0		

# 11j rate: walking and biking paths

					Cumulative
		Frequency	Percent	Valid Percent	Percent
Valid	extremely poor	21	1.6	1.7	1.7
	very poor	18	1.4	1.4	3.1
	poor	87	6.6	7.0	10.1
	just average	299	22.5	23.9	34.0
	good	459	34.6	36.7	70.7
	very good	273	20.6	21.8	92.6
	extremely good	93	7.0	7.4	100.0
	Total	1250	94.3	100.0	
Missing	other comment	1	.1		
	blank	75	5.7		
	Total	76	5.7		
Total		1326	100.0		

11k rate: trash and weed control on private property

					Cumulative
		Frequency	Percent	Valid Percent	Percent
Valid	extremely poor	60	4.5	4.7	4.7
	very poor	70	5.3	5.5	10.3
	poor	221	16.7	17.5	27.8
	just average	434	32.7	34.3	62.1
	good	344	25.9	27.2	89.3
	very good	99	7.5	7.8	97.2
	extremely good	36	2.7	2.8	100.0
	Total	1264	95.3	100.0	
Missing	blank	62	4.7		
Total		1326	100.0		

# 11I rate: yard waste compost facility

					Cumulative
		Frequency	Percent	Valid Percent	Percent
Valid	extremely poor	6	.5	.5	.5
	very poor	8	.6	.6	1.1
	poor	19	1.4	1.5	2.7
	just average	235	17.7	19.0	21.7
	good	394	29.7	31.9	53.6
	very good	371	28.0	30.1	83.7
	extremely good	201	15.2	16.3	100.0
	Total	1234	93.1	100.0	
Missing	other comment	2	.2		
	blank	90	6.8		
	Total	92	6.9		
Total		1326	100.0		

# 11m rate: flood control

					Cumulative
		Frequency	Percent	Valid Percent	Percent
Valid	extremely poor	6	.5	.5	.5
	very poor	16	1.2	1.3	1.8
	poor	33	2.5	2.7	4.4
	just average	283	21.3	22.9	27.3
	good	455	34.3	36.8	64.1
	very good	329	24.8	26.6	90.6

	extremely good	116	8.7	9.4	100.0
	Total	1238	93.4	100.0	
Missing	other comment	2	.2		
	blank	86	6.5		
	Total	88	6.6		
Total		1326	100.0		

# 11n rate: city sponsored sports programs

					Cumulative
		Frequency	Percent	Valid Percent	Percent
Valid	extremely poor	7	.5	.6	.6
	very poor	8	.6	.7	1.2
	poor	37	2.8	3.0	4.3
	just average	310	23.4	25.4	29.6
	good	436	32.9	35.7	65.4
	very good	316	23.8	25.9	91.2
	extremely good	107	8.1	8.8	100.0
	Total	1221	92.1	100.0	
Missing	other comment	3	.2		
	blank	102	7.7		
	Total	105	7.9		
Total		1326	100.0		

# 110 rate: quality of the on-line bill-paying service

					Cumulative
		Frequency	Percent	Valid Percent	Percent
Valid	extremely poor	4	.3	.3	.3
	very poor	5	.4	.4	.7
	poor	25	1.9	2.0	2.8
	just average	240	18.1	19.5	22.2
	good	425	32.1	34.5	56.7
	very good	342	25.8	27.8	84.5
	extremely good	191	14.4	15.5	100.0
	Total	1232	92.9	100.0	
Missing	other comment	5	.4		
	blank	89	6.7		
	Total	94	7.1		
Total		1326	100.0		

11p rate: Springville Civic Center splash pad

					Cumulative
		Frequency	Percent	Valid Percent	Percent
Valid	extremely poor	4	.3	.3	.3
	very poor	1	.1	.1	.4
	poor	16	1.2	1.3	1.7
	just average	174	13.1	14.1	15.8
	good	405	30.5	32.8	48.5
	very good	464	35.0	37.5	86.1
	extremely good	172	13.0	13.9	100.0
	Total	1236	93.2	100.0	
Missing	other comment	4	.3		
	blank	86	6.5		
	Total	90	6.8		
Total		1326	100.0		

11q rate: Wayne Bartholomew family park and pond

					Cumulative
		Frequency	Percent	Valid Percent	Percent
Valid	extremely poor	5	.4	.4	.4
	very poor	2	.2	.2	.6
	poor	5	.4	.4	1.0
	just average	162	12.2	13.0	14.0
	good	378	28.5	30.4	44.4
	very good	454	34.2	36.5	80.9
	extremely good	237	17.9	19.1	100.0
	Total	1243	93.7	100.0	
Missing	other comment	4	.3		
	blank	79	6.0		
	Total	83	6.3		
Total		1326	100.0		

# 12. Overall, how would you rate the quality of services provided by Springville City?

12 Overall, how would you rate the quality of services provided by Springville City?

					Cumulative
		Frequency	Percent	Valid Percent	Percent
Valid	extremely poor	3	.2	.2	.2
	very poor	3	.2	.2	.5
	poor	14	1.1	1.2	1.6
	just average	168	12.7	13.8	15.5
	good	469	35.4	38.6	54.1
	very good	467	35.2	38.4	92.5
	extremely good	91	6.9	7.5	100.0
	Total	1215	91.6	100.0	
Missing	blank	111	8.4		
Total		1326	100.0		

# 13. Below are some suggestions that Springville citizens have mentioned as possible ways to improve the City. What priority level do you think the City should give to requests for additional funds to make each of the suggested improvements?

13a additional funds: improving traffic flow

	·				Cumulative
		Frequency	Percent	Valid Percent	Percent
Valid	very low priority	32	2.4	2.6	2.6
	low priority	112	8.4	8.9	11.5
	moderate priority	350	26.4	27.9	39.4
	high priority	478	36.0	38.1	77.6
	very high priority	281	21.2	22.4	100.0
	Total	1253	94.5	100.0	
Missing	blank	73	5.5		
Total		1326	100.0		

13b additional funds: reducing traffic

					Cumulative
		Frequency	Percent	Valid Percent	Percent
Valid	very low priority	37	2.8	3.0	3.0
	low priority	183	13.8	14.7	17.7
	moderate priority	373	28.1	30.0	47.7

	high priority	386	29.1	31.1	78.8
	very high priority	264	19.9	21.2	100.0
	Total	1243	93.7	100.0	
Missing	blank	83	6.3		
Total		1326	100.0		

# 13c additional funds: additional youth recreational sports programs

					Cumulative
		Frequency	Percent	Valid Percent	Percent
Valid	very low priority	67	5.1	5.4	5.4
	low priority	264	19.9	21.4	26.9
	moderate priority	538	40.6	43.7	70.5
	high priority	298	22.5	24.2	94.7
	very high priority	65	4.9	5.3	100.0
	Total	1232	92.9	100.0	
Missing	other comment	1	.1		
	blank	93	7.0		
	Total	94	7.1		
Total		1326	100.0		

# 13d additional funds: preserving historic building and historic neighborhoods

					Cumulative
		Frequency	Percent	Valid Percent	Percent
Valid	very low priority	67	5.1	5.4	5.4
	low priority	276	20.8	22.2	27.6
	moderate priority	522	39.4	42.0	69.6
	high priority	279	21.0	22.4	92.0
	very high priority	99	7.5	8.0	100.0
	Total	1243	93.7	100.0	
Missing	other comment	1	.1		
	blank	82	6.2		
	Total	83	6.3		
Total		1326	100.0		

13e additional funds: developing more neighborhood parks

		Frequency	Percent	Valid Percent	Cumulative Percent
Valid	very low priority	42	3.2	3.4	3.4
	low priority	239	18.0	19.3	22.6
	moderate priority	542	40.9	43.7	66.3
	high priority	295	22.2	23.8	90.1
	very high priority	123	9.3	9.9	100.0
	Total	1241	93.6	100.0	
Missing	blank	85	6.4		
Total		1326	100.0		

## 13f additional funds: acquiring more open space land

					Cumulative
		Frequency	Percent	Valid Percent	Percent
Valid	very low priority	69	5.2	5.6	5.6
	low priority	270	20.4	22.0	27.6
	moderate priority	479	36.1	39.0	66.6
	high priority	278	21.0	22.6	89.2
	very high priority	133	10.0	10.8	100.0
	Total	1229	92.7	100.0	
Missing	blank	97	7.3		
Total		1326	100.0		

## 13g additional funds: improving pedestrian and bike trails

					Cumulative
		Frequency	Percent	Valid Percent	Percent
Valid	very low priority	35	2.6	2.8	2.8
	low priority	201	15.2	16.1	18.9
	moderate priority	489	36.9	39.2	58.2
	high priority	337	25.4	27.0	85.2
	very high priority	184	13.9	14.8	100.0
	Total	1246	94.0	100.0	
Missing	blank	80	6.0		
Total		1326	100.0		

## 13h additional funds: increasing services for seniors

			Cumulative
Frequency	Percent	Valid Percent	Percent

Valid	very low priority	55	4.1	4.5	4.5
	low priority	233	17.6	19.0	23.5
	moderate priority	583	44.0	47.5	71.0
	high priority	282	21.3	23.0	94.0
	very high priority	74	5.6	6.0	100.0
	Total	1227	92.5	100.0	
Missing	other comment	2	.2		
	blank	97	7.3		
	Total	99	7.5		
Total		1326	100.0		

# 13i additional funds: adding more space for arts/cultural events

					Cumulative
		Frequency	Percent	Valid Percent	Percent
Valid	very low priority	116	8.7	9.4	9.4
	low priority	373	28.1	30.1	39.5
	moderate priority	468	35.3	37.8	77.3
	high priority	216	16.3	17.4	94.7
	very high priority	65	4.9	5.3	100.0
	Total	1238	93.4	100.0	
Missing	other comment	1	.1		
	blank	87	6.6		
	Total	88	6.6		
Total		1326	100.0		

# 13j additional funds: increasing art in public places

					Cumulative
		Frequency	Percent	Valid Percent	Percent
Valid	very low priority	186	14.0	15.1	15.1
	low priority	424	32.0	34.3	49.4
	moderate priority	433	32.7	35.1	84.5
	high priority	137	10.3	11.1	95.5
	very high priority	55	4.1	4.5	100.0
	Total	1235	93.1	100.0	
Missing	other comment	2	.2		
	blank	89	6.7		
	Total	91	6.9		
Total		1326	100.0		

13k additional funds: reducing crime

					Cumulative
		Frequency	Percent	Valid Percent	Percent
Valid	very low priority	32	2.4	2.6	2.6
	low priority	112	8.4	9.1	11.6
	moderate priority	413	31.1	33.4	45.0
	high priority	475	35.8	38.4	83.4
	very high priority	205	15.5	16.6	100.0
	Total	1237	93.3	100.0	
Missing	blank	89	6.7		
Total		1326	100.0		

## 13I additional funds: providing additional transportation options

					Cumulative
		Frequency	Percent	Valid Percent	Percent
Valid	very low priority	92	6.9	7.4	7.4
	low priority	254	19.2	20.4	27.8
	moderate priority	452	34.1	36.4	64.2
	high priority	310	23.4	24.9	89.1
	very high priority	135	10.2	10.9	100.0
	Total	1243	93.7	100.0	
Missing	blank	83	6.3		
Total		1326	100.0		

## 13m additional funds: reducing illegal drug use

					Cumulative
		Frequency	Percent	Valid Percent	Percent
Valid	very low priority	44	3.3	3.6	3.6
	low priority	161	12.1	13.0	16.6
	moderate priority	364	27.5	29.5	46.1
	high priority	400	30.2	32.4	78.5
	very high priority	266	20.1	21.5	100.0
	Total	1235	93.1	100.0	
Missing	blank	91	6.9		
Total		1326	100.0		

13n additional funds: providing additional adult recreational sports programs

		Frequency	Percent	Valid Percent	Cumulative Percent
Valid	very low priority	122	9.2	9.9	9.9
	low priority	372	28.1	30.0	39.9
	moderate priority	492	37.1	39.7	79.6
	high priority	192	14.5	15.5	95.2
	very high priority	60	4.5	4.8	100.0
	Total	1238	93.4	100.0	
Missing	other comment	2	.2		
	blank	86	6.5		
	Total	88	6.6		
Total		1326	100.0		

# 130 additional funds: increasing library's book collection

					Cumulative
		Frequency	Percent	Valid Percent	Percent
Valid	very low priority	105	7.9	8.5	8.5
	low priority	298	22.5	24.1	32.7
	moderate priority	511	38.5	41.4	74.1
	high priority	230	17.3	18.6	92.7
	very high priority	90	6.8	7.3	100.0
	Total	1234	93.1	100.0	
Missing	other comment	2	.2		
	blank	90	6.8		
	Total	92	6.9		
Total		1326	100.0		

# 13p additional funds: developing additional parks

					Cumulative
		Frequency	Percent	Valid Percent	Percent
Valid	very low priority	76	5.7	6.1	6.1
	low priority	282	21.3	22.8	29.0
	moderate priority	515	38.8	41.7	70.6
	high priority	252	19.0	20.4	91.0
	very high priority	111	8.4	9.0	100.0
	Total	1236	93.2	100.0	
Missing	other comment	1	.1		
	blank	89	6.7		

Total	90	6.8	
Total	1326	100.0	

# 13q additional funds: increasing police presence in your neighborhood

					Cumulative
		Frequency	Percent	Valid Percent	Percent
Valid	very low priority	94	7.1	7.6	7.6
	low priority	314	23.7	25.3	32.8
	moderate priority	515	38.8	41.4	74.3
	high priority	234	17.6	18.8	93.1
	very high priority	86	6.5	6.9	100.0
	Total	1243	93.7	100.0	
Missing	other comment	1	.1		
	blank	82	6.2		
	Total	83	6.3		
Total		1326	100.0		

#### 13r additional funds: increasing police presence in downtown areas

					Cumulative
		Frequency	Percent	Valid Percent	Percent
Valid	very low priority	72	5.4	5.9	5.9
	low priority	280	21.1	22.8	28.6
	moderate priority	518	39.1	42.1	70.7
	high priority	283	21.3	23.0	93.7
	very high priority	77	5.8	6.3	100.0
	Total	1230	92.8	100.0	
Missing	other comment	1	.1		
	blank	95	7.2		
	Total	96	7.2		
Total		1326	100.0		

#### 13s additional funds: increasing housing for low or moderate income people

					Cumulative
		Frequency	Percent	Valid Percent	Percent
Valid	very low priority	173	13.0	13.9	13.9
	low priority	277	20.9	22.3	36.3
	moderate priority	396	29.9	31.9	68.2
	high priority	240	18.1	19.3	87.5

	very high priority	155	11.7	12.5	100.0
	Total	1241	93.6	100.0	
Missing	blank	85	6.4		
Total		1326	100.0		

# 13t additional funds: repairing/construction of public streets

					Cumulative
		Frequency	Percent	Valid Percent	Percent
Valid	very low priority	19	1.4	1.5	1.5
	low priority	156	11.8	12.6	14.1
	moderate priority	548	41.3	44.2	58.4
	high priority	378	28.5	30.5	88.9
	very high priority	138	10.4	11.1	100.0
	Total	1239	93.4	100.0	
Missing	other comment	1	.1		
	blank	86	6.5		
	Total	87	6.6		
Total		1326	100.0		

# 13u additional funds: increasing library's special programs

					Cumulative
		Frequency	Percent	Valid Percent	Percent
Valid	very low priority	144	10.9	11.7	11.7
	low priority	342	25.8	27.8	39.5
	moderate priority	500	37.7	40.6	80.1
	high priority	186	14.0	15.1	95.2
	very high priority	59	4.4	4.8	100.0
	Total	1231	92.8	100.0	
Missing	other comment	1	.1		
	blank	94	7.1		
	Total	95	7.2		
Total		1326	100.0		

#### 13v additional funds: increasing fire protection

					Cumulative
		Frequency	Percent	Valid Percent	Percent
Valid	very low priority	54	4.1	4.4	4.4
	low priority	225	17.0	18.2	22.6

	moderate priority	580	43.7	46.9	69.5
	high priority	306	23.1	24.8	94.3
	very high priority	71	5.4	5.7	100.0
	Total	1236	93.2	100.0	
Missing	blank	90	6.8		
Total		1326	100.0		

## 13w additional funds: improving water and sewer systems

					Cumulative
		Frequency	Percent	Valid Percent	Percent
Valid	very low priority	39	2.9	3.2	3.2
	low priority	222	16.7	17.9	21.1
	moderate priority	579	43.7	46.8	67.9
	high priority	308	23.2	24.9	92.8
	very high priority	89	6.7	7.2	100.0
	Total	1237	93.3	100.0	
Missing	blank	89	6.7		
Total		1326	100.0		

## 13x additional funds: increasing water supplies

					Cumulative
		Frequency	Percent	Valid Percent	Percent
Valid	very low priority	44	3.3	3.6	3.6
	low priority	193	14.6	15.6	19.2
	moderate priority	509	38.4	41.2	60.5
	high priority	371	28.0	30.1	90.5
	very high priority	117	8.8	9.5	100.0
	Total	1234	93.1	100.0	
Missing	blank	92	6.9		
Total		1326	100.0		

## 13y additional funds: providing access to high speed internet

					Cumulative
		Frequency	Percent	Valid Percent	Percent
Valid	very low priority	120	9.0	9.7	9.7
	low priority	273	20.6	22.0	31.7
	moderate priority	421	31.7	34.0	65.6
	high priority	254	19.2	20.5	86.1

	very high priority	172	13.0	13.9	100.0
	Total	1240	93.5	100.0	
Missing	other comment	1	.1		
	blank	85	6.4		
	Total	86	6.5		
Total		1326	100.0		

13z1 additional funds: reducing junk and garbage around homes

					Cumulative
		Frequency	Percent	Valid Percent	Percent
Valid	very low priority	97	7.3	7.8	7.8
	low priority	251	18.9	20.2	28.0
	moderate priority	404	30.5	32.5	60.5
	high priority	330	24.9	26.5	87.0
	very high priority	161	12.1	13.0	100.0
	Total	1243	93.7	100.0	
Missing	blank	83	6.3		
Total		1326	100.0		

13z2 additional funds: increasing weed control in the city

					Cumulative
		Frequency	Percent	Valid Percent	Percent
Valid	very low priority	101	7.6	8.1	8.1
	low priority	249	18.8	20.0	28.1
	moderate priority	407	30.7	32.7	60.9
	high priority	327	24.7	26.3	87.1
	very high priority	160	12.1	12.9	100.0
	Total	1244	93.8	100.0	
Missing	blank	82	6.2		
Total		1326	100.0		

14. From the list above, what three improvements would you pick as your top three priorities for additional funds? List in order of preference with #1 being your top priority for improvement.

q14\_1 top three priorities for additional funds: #1

		Frequency	Percent	Valid Percent	Cumulative Percent
Valid	improve traffic flow	276	20.8	24.3	24.3
valiu				12.7	
	reduce traffic	144	10.9		37.0
	more youth sports programs	13	1.0	1.1	38.1
	preserve historic building and	20	1.5	1.8	39.9
	historic neighborhoods	50	4.0	4 7	44.0
	develop more neighborhood	53	4.0	4.7	44.6
	parks acquire more open space	30	2.3	2.6	47.2
	land				
	improve pedestrian and bike	69	5.2	6.1	53.3
	trails				
	increase services for seniors	24	1.8	2.1	55.4
	add more space for	13	1.0	1.1	56.6
	arts/cultural events				
	increase art in public places	4	.3	.4	56.9
	reduce crime	68	5.1	6.0	62.9
	provide additional	37	2.8	3.3	66.2
	transportation options				
	reduce illegal drug use	49	3.7	4.3	70.5
	additional adult sports	12	.9	1.1	71.5
	programs				
	increase library's book	23	1.7	2.0	73.6
	collection				
	develop additional parks	21	1.6	1.9	75.4
	increase police presence in	26	2.0	2.3	77.7
	your neighborhood				
	increase police presence in	8	.6	.7	78.4
	downtown areas				
	increase housing for low or	61	4.6	5.4	83.8
	moderate income people				
	repair/construction of public	33	2.5	2.9	86.7
	streets				
	increase library's special	5	.4	.4	87.1
	programs				
	increase fire protection	15	1.1	1.3	88.5
	improve water and sewer	23	1.7	2.0	90.5
	systems				

	increase water supplies	32	2.4	2.8	93.3
	access to high speed internet	21	1.6	1.9	95.2
	reduce junk and garbage	34	2.6	3.0	98.1
	around homes				
	increase weed control in city	21	1.6	1.9	100.0
	Total	1135	85.6	100.0	
Missing	unintelligible	1	.1		
	other response	51	3.8		
	blank	139	10.5		
	Total	191	14.4		
Total		1326	100.0		

q14\_2 top three priorities for additional funds: #2

					Cumulative
		Frequency	Percent	Valid Percent	Percent
Valid	improve traffic flow	128	9.7	11.3	11.3
	reduce traffic	145	10.9	12.8	24.1
	more youth sports programs	23	1.7	2.0	26.1
	preserve historic building and historic neighborhoods	24	1.8	2.1	28.2
	develop more neighborhood parks	53	4.0	4.7	32.9
	acquire more open space	41	3.1	3.6	36.5
	improve pedestrian and bike trails	71	5.4	6.3	42.8
	increase services for seniors	20	1.5	1.8	44.5
	add more space for arts/cultural events	24	1.8	2.1	46.6
	increase art in public places	14	1.1	1.2	47.9
	reduce crime	101	7.6	8.9	56.8
	provide additional transportation options	52	3.9	4.6	61.4
	reduce illegal drug use	66	5.0	5.8	67.2
	additional adult sports	17	1.3	1.5	68.7
	increase library's book collection	16	1.2	1.4	70.1

	develop additional parks	34	2.6	3.0	73.1
	increase police presence in your neighborhood	25	1.9	2.2	75.3
	increase police presence in downtown areas	15	1.1	1.3	76.6
	increase housing for low or moderate income people	50	3.8	4.4	81.0
	repair/construction of public streets	35	2.6	3.1	84.1
	increase library's special programs	12	.9	1.1	85.2
	increase fire protection	17	1.3	1.5	86.7
	improve water and sewer systems	25	1.9	2.2	88.9
	increase water supplies	21	1.6	1.9	90.7
	access to high speed internet	34	2.6	3.0	93.7
	reduce junk and garbage around homes	43	3.2	3.8	97.5
	increase weed control in city	28	2.1	2.5	100.0
	Total	1134	85.5	100.0	
Missing	unintelligible	1	.1		
	other response	46	3.5		
	blank	145	10.9		
	Total	192	14.5		
Total		1326	100.0		

q14\_3 top three priorities for additional funds: #3

					Cumulative
		Frequency	Percent	Valid Percent	Percent
Valid	improve traffic flow	79	6.0	7.2	7.2
	reduce traffic	52	3.9	4.7	11.9
	more youth sports programs	28	2.1	2.5	14.4
	preserve historic building and	27	2.0	2.4	16.8
	historic neighborhoods				
	develop more neighborhood	36	2.7	3.3	20.1
	parks				
	acquire more open space	38	2.9	3.4	23.6
	land				

	improve pedestrian and bike	71	5.4	6.4	30.0
	trails				
	increase services for seniors	35	2.6	3.2	33.2
	add more space for	32	2.4	2.9	36.1
	arts/cultural events				
	increase art in public places	9	.7	.8	36.9
	reduce crime	61	4.6	5.5	42.4
	provide additional	42	3.2	3.8	46.2
	transportation options				
	reduce illegal drug use	79	6.0	7.2	53.4
	additional adult sports	17	1.3	1.5	54.9
	programs				
	increase library's book	22	1.7	2.0	56.9
	collection				
	develop additional parks	35	2.6	3.2	60.1
	increase police presence in	34	2.6	3.1	63.1
	your neighborhood				
	increase police presence in	12	.9	1.1	64.2
	downtown areas				
	increase housing for low or	63	4.8	5.7	69.9
	moderate income people				
	repair/construction of public streets	61	4.6	5.5	75.5
	increase library's special programs	17	1.3	1.5	77.0
	increase fire protection	22	1.7	2.0	79.0
	improve water and sewer	34	2.6	3.1	82.1
	systems				
	increase water supplies	52	3.9	4.7	86.8
	access to high speed internet	34	2.6	3.1	89.9
	reduce junk and garbage around homes	64	4.8	5.8	95.7
	increase weed control in city	48	3.6	4.3	100.0
	Total	1104	83.3	100.0	. 3 3.10
Missing	unintelligible	2	.2		
3	other response	63	4.8		
	blank	157	11.8		
	Total	222	16.7		

Total	1326	100.0	

# 15. Please rate the quality of customer service you have received at the following Springville facilities:

15a rate: quality service received at: Clyde Recreation Center

					Cumulative
		Frequency	Percent	Valid Percent	Percent
Valid	never used	283	21.3	22.7	22.7
	extremely poor	6	.5	.5	23.2
	very poor	6	.5	.5	23.7
	poor	16	1.2	1.3	25.0
	just average	147	11.1	11.8	36.8
	good	242	18.3	19.5	56.3
	very good	294	22.2	23.6	79.9
	extremely good	250	18.9	20.1	100.0
	Total	1244	93.8	100.0	
Missing	other comment	2	.2		
	blank	80	6.0		
	Total	82	6.2		
Total		1326	100.0		

15b rate: quality service received at: library

		Fraguanay	Doroont	Valid Dargant	Cumulative
		Frequency	Percent	Valid Percent	Percent
Valid	never used	152	11.5	12.1	12.1
	extremely poor	2	.2	.2	12.3
	very poor	1	.1	.1	12.4
	poor	11	.8	.9	13.3
	just average	76	5.7	6.1	19.3
	good	193	14.6	15.4	34.7
	very good	363	27.4	29.0	63.7
	extremely good	454	34.2	36.3	100.0
	Total	1252	94.4	100.0	
Missing	other comment	1	.1		
	blank	73	5.5		

Total	74	5.6	
Total	1326	100.0	

15c rate: quality service received at: utility and billing office

					Cumulative
		Frequency	Percent	Valid Percent	Percent
Valid	never used	159	12.0	12.7	12.7
	extremely poor	5	.4	.4	13.1
	very poor	8	.6	.6	13.8
	poor	17	1.3	1.4	15.1
	just average	150	11.3	12.0	27.1
	good	315	23.8	25.2	52.3
	very good	378	28.5	30.2	82.6
	extremely good	218	16.4	17.4	100.0
	Total	1250	94.3	100.0	
Missing	blank	76	5.7		
Total		1326	100.0		

15d rate: quality service received at: parks and recreation building

					Cumulative
		Frequency	Percent	Valid Percent	Percent
Valid	never used	368	27.8	29.6	29.6
	extremely poor	6	.5	.5	30.0
	poor	13	1.0	1.0	31.1
	just average	160	12.1	12.9	43.9
	good	260	19.6	20.9	64.8
	very good	276	20.8	22.2	87.0
	extremely good	162	12.2	13.0	100.0
	Total	1245	93.9	100.0	
Missing	blank	81	6.1		
Total		1326	100.0		

15e rate: quality service received at: community development office

					Cumulative
		Frequency	Percent	Valid Percent	Percent
Valid	never used	665	50.2	53.8	53.8
	extremely poor	11	.8	.9	54.7
	very poor	13	1.0	1.1	55.8

	poor	31	2.3	2.5	58.3
	just average	170	12.8	13.8	72.1
	good	176	13.3	14.3	86.3
	very good	123	9.3	10.0	96.3
	extremely good	46	3.5	3.7	100.0
	Total	1235	93.1	100.0	
Missing	other comment	1	.1		
	blank	90	6.8		
	Total	91	6.9		
Total		1326	100.0		

### 16. Please rate the quality of each of the following in your neighborhood:

16a rate: sense of community in your neighborhood

					Cumulative
		Frequency	Percent	Valid Percent	Percent
Valid	extremely poor	13	1.0	1.0	1.0
	very poor	17	1.3	1.4	2.4
	poor	77	5.8	6.2	8.5
	just average	248	18.7	19.8	28.4
	good	324	24.4	25.9	54.2
	very good	387	29.2	30.9	85.1
	extremely good	186	14.0	14.9	100.0
	Total	1252	94.4	100.0	
Missing	blank	74	5.6		
Total		1326	100.0		

16b rate: cleanliness of neighborhood

					Cumulative
		Frequency	Percent	Valid Percent	Percent
Valid	extremely poor	13	1.0	1.0	1.0
	very poor	15	1.1	1.2	2.2
	poor	70	5.3	5.6	7.8
	just average	223	16.8	17.7	25.5
	good	362	27.3	28.8	54.2
	very good	419	31.6	33.3	87.5

	extremely good	157	11.8	12.5	100.0
	Total	1259	94.9	100.0	
Missing	blank	67	5.1		
Total		1326	100.0		

16c rate: attractiveness of neighborhood

					Cumulative
		Frequency	Percent	Valid Percent	Percent
Valid	extremely poor	14	1.1	1.1	1.1
	very poor	19	1.4	1.5	2.6
	poor	79	6.0	6.3	8.9
	just average	244	18.4	19.4	28.3
	good	356	26.8	28.3	56.6
	very good	397	29.9	31.5	88.1
	extremely good	150	11.3	11.9	100.0
	Total	1259	94.9	100.0	
Missing	blank	67	5.1		
Total		1326	100.0		

16d rate: safety of neighborhood

					Cumulative
		Frequency	Percent	Valid Percent	Percent
Valid	extremely poor	6	.5	.5	.5
	very poor	7	.5	.6	1.0
	poor	38	2.9	3.0	4.1
	just average	158	11.9	12.6	16.6
	good	402	30.3	32.0	48.6
	very good	468	35.3	37.3	85.9
	extremely good	177	13.3	14.1	100.0
	Total	1256	94.7	100.0	
Missing	blank	70	5.3		
Total		1326	100.0		

16e rate: speed of traffic in the neighborhood

					Cumulative
		Frequency	Percent	Valid Percent	Percent
Valid	extremely poor	98	7.4	7.8	7.8
	very poor	79	6.0	6.3	14.1

	_				
	poor	180	13.6	14.3	28.4
	just average	258	19.5	20.5	48.8
	good	347	26.2	27.6	76.4
	very good	216	16.3	17.2	93.6
	extremely good	81	6.1	6.4	100.0
	Total	1259	94.9	100.0	
Missing	other comment	1	.1		
	blank	66	5.0		
	Total	67	5.1		
Total		1326	100.0		

#### 16f rate: volume of traffic in the neighborhood

					Cumulative
		Frequency	Percent	Valid Percent	Percent
Valid	extremely poor	75	5.7	6.0	6.0
	very poor	61	4.6	4.8	10.8
	poor	113	8.5	9.0	19.8
	just average	314	23.7	24.9	44.7
	good	334	25.2	26.5	71.2
	very good	260	19.6	20.7	91.9
	extremely good	102	7.7	8.1	100.0
	Total	1259	94.9	100.0	
Missing	blank	67	5.1		
Total		1326	100.0		

#### 16g rate: quietness of neighborhood

					Cumulative
		Frequency	Percent	Valid Percent	Percent
Valid	extremely poor	46	3.5	3.7	3.7
	very poor	35	2.6	2.8	6.4
	poor	79	6.0	6.3	12.7
	just average	247	18.6	19.6	32.4
	good	364	27.5	28.9	61.3
	very good	333	25.1	26.5	87.8
	extremely good	154	11.6	12.2	100.0
	Total	1258	94.9	100.0	
Missing	other comment	2	.2		
	blank	66	5.0		

Total	68	5.1	
Total	1326	100.0	

16h rate: street lighting

					Cumulative
		Frequency	Percent	Valid Percent	Percent
Valid	extremely poor	28	2.1	2.2	2.2
	very poor	29	2.2	2.3	4.5
	poor	116	8.7	9.2	13.8
	just average	266	20.1	21.2	34.9
	good	406	30.6	32.3	67.2
	very good	295	22.2	23.5	90.7
	extremely good	117	8.8	9.3	100.0
	Total	1257	94.8	100.0	
Missing	other comment	1	.1		
	blank	68	5.1		
	Total	69	5.2		
Total		1326	100.0		

16i rate: closeness to parks

					Cumulative
		Frequency	Percent	Valid Percent	Percent
Valid	extremely poor	26	2.0	2.1	2.1
	very poor	31	2.3	2.5	4.5
	poor	85	6.4	6.8	11.3
	just average	255	19.2	20.3	31.6
	good	370	27.9	29.5	61.1
	very good	332	25.0	26.5	87.6
	extremely good	156	11.8	12.4	100.0
	Total	1255	94.6	100.0	
Missing	blank	71	5.4		
Total		1326	100.0		

16j rate: access to shopping opportunities

					Cumulative
		Frequency	Percent	Valid Percent	Percent
Valid	extremely poor	57	4.3	4.5	4.5
	very poor	77	5.8	6.1	10.7

	poor	180	13.6	14.3	25.0
	just average	372	28.1	29.6	54.6
	good	323	24.4	25.7	80.3
	very good	172	13.0	13.7	94.0
	extremely good	76	5.7	6.0	100.0
	Total	1257	94.8	100.0	
Missing	blank	69	5.2		
Total		1326	100.0		

16k rate: adequacy of streets, sidewalks, curbs

					Cumulative
		Frequency	Percent	Valid Percent	Percent
Valid	extremely poor	44	3.3	3.5	3.5
	very poor	38	2.9	3.0	6.5
	poor	111	8.4	8.8	15.3
	just average	279	21.0	22.2	37.5
	good	394	29.7	31.3	68.8
	very good	259	19.5	20.6	89.4
	extremely good	134	10.1	10.6	100.0
	Total	1259	94.9	100.0	
Missing	other comment	1	.1		
	blank	66	5.0		
	Total	67	5.1		
Total		1326	100.0		

#### 17. Please tell us how strongly you support or oppose each item below:

q17a financial incentives to attract new types of retail business

		Frequency	Percent	Valid Percent	Cumulative Percent
Valid	strongly oppose	65	4.9	5.3	5.3
	oppose	129	9.7	10.4	15.7
	equally support-oppose	343	25.9	27.7	43.4
	support	459	34.6	37.1	80.5
	strongly support	242	18.3	19.5	100.0
	Total	1238	93.4	100.0	
Missing	blank	88	6.6		

Total	1326	100.0	
. 016.	.0=0		

#### q17b efforts to revitalize downtown Springville

					Cumulative
		Frequency	Percent	Valid Percent	Percent
Valid	strongly oppose	17	1.3	1.4	1.4
	oppose	58	4.4	4.7	6.0
	equally support-oppose	252	19.0	20.2	26.2
	support	607	45.8	48.7	74.9
	strongly support	313	23.6	25.1	100.0
	Total	1247	94.0	100.0	
Missing	blank	79	6.0		
Total		1326	100.0		

#### q17c efforts to include more affordable housing in new developments

					Cumulative
		Frequency	Percent	Valid Percent	Percent
Valid	strongly oppose	114	8.6	9.2	9.2
	oppose	170	12.8	13.8	23.0
	equally support-oppose	387	29.2	31.3	54.3
	support	357	26.9	28.9	83.2
	strongly support	207	15.6	16.8	100.0
	Total	1235	93.1	100.0	
Missing	blank	91	6.9		
Total		1326	100.0		

#### q17d expansion of youth activities and facilities

					Cumulative
		Frequency	Percent	Valid Percent	Percent
Valid	strongly oppose	30	2.3	2.4	2.4
	oppose	82	6.2	6.7	9.1
	equally support-oppose	450	33.9	36.5	45.6
	support	529	39.9	42.9	88.5
	strongly support	142	10.7	11.5	100.0
	Total	1233	93.0	100.0	
Missing	other comment	2	.2		
	blank	91	6.9		
	Total	93	7.0		

Total	1326	100.0	

#### q17e mandatory measures to conserve water

					Cumulative
		Frequency	Percent	Valid Percent	Percent
Valid	strongly oppose	103	7.8	8.3	8.3
	oppose	223	16.8	17.9	26.2
	equally support-oppose	416	31.4	33.4	59.6
	support	383	28.9	30.8	90.4
	strongly support	119	9.0	9.6	100.0
	Total	1244	93.8	100.0	
Missing	other comment	1	.1		
	blank	81	6.1		
	Total	82	6.2		
Total		1326	100.0		

## q17f expand efforts to enforce existing city codes concerning junk, garbage, and weeds in property

		Frequency	Percent	Valid Percent	Cumulative Percent
Valid	strongly oppose	46	3.5	3.7	3.7
	oppose	102	7.7	8.2	11.9
	equally support-oppose	360	27.1	29.0	40.9
	support	480	36.2	38.7	79.6
	strongly support	253	19.1	20.4	100.0
	Total	1241	93.6	100.0	
Missing	blank	85	6.4		
Total		1326	100.0		

#### q17g improve emergency services

					Cumulative
		Frequency	Percent	Valid Percent	Percent
Valid	strongly oppose	6	.5	.5	.5
	oppose	25	1.9	2.0	2.5
	equally support-oppose	417	31.4	33.7	36.2
	support	636	48.0	51.4	87.6
	strongly support	154	11.6	12.4	100.0
	Total	1238	93.4	100.0	

Missing	other comment	2	.2	
	blank	86	6.5	
	Total	88	6.6	
Total		1326	100.0	

## 18. Based on your interactions with Springville City, how likely are you to recommend Springville City and its services to a friend or colleague?

q18 Based on your interactions with Springville City, how likely are you to recommend Springville City and its services to a friend or colleague?

					Cumulative
		Frequency	Percent	Valid Percent	Percent
Valid	not likely	11	.8	.9	.9
	2	15	1.1	1.2	2.1
	3	22	1.7	1.8	3.8
	4	22	1.7	1.8	5.6
	5	66	5.0	5.3	10.9
	6	91	6.9	7.3	18.1
	7	196	14.8	15.6	33.8
	8	326	24.6	26.0	59.8
	9	277	20.9	22.1	81.9
	very likely	227	17.1	18.1	100.0
	Total	1253	94.5	100.0	
Missing	blank	73	5.5		
Total		1326	100.0		

### Now a few last questions about you. These questions will only be used for statistical comparisons.

q19 What is your sex?

					Cumulative
		Frequency	Percent	Valid Percent	Percent
Valid	male	567	42.8	45.5	45.5
	female	679	51.2	54.5	100.0
	Total	1246	94.0	100.0	
Missing	other comment	3	.2		
	blank	77	5.8		

Total	80	6.0	
Total	1326	100.0	

q20 In what year were you born?

					Cumulative
		Frequency	Percent	Valid Percent	Percent
√alid	1927	1	.1	.1	
	1928	3	.2	.3	
	1929	2	.2	.2	
	1930	3	.2	.3	
	1931	3	.2	.3	1.
	1932	1	.1	.1	1.
	1933	4	.3	.3	1.
	1934	4	.3	.3	1.
	1935	5	.4	.4	2.
	1936	8	.6	.7	2.
	1937	3	.2	.3	3.
	1938	11	.8	.9	4.
	1939	10	.8	.8	4.
	1940	12	.9	1.0	5
	1941	9	.7	.8	6
	1942	11	.8	.9	7.
	1943	8	.6	.7	8
	1944	17	1.3	1.4	9
	1945	13	1.0	1.1	10
	1946	18	1.4	1.5	12
	1947	21	1.6	1.8	13
	1948	16	1.2	1.3	15
	1949	34	2.6	2.8	18
	1950	25	1.9	2.1	20
	1951	18	1.4	1.5	21
	1952	20	1.5	1.7	23
19	1953	30	2.3	2.5	25
	1954	27	2.0	2.3	28
	1955	17	1.3	1.4	29
	1956	24	1.8	2.0	31
	1957	17	1.3	1.4	32
	1958	30	2.3	2.5	35

1959	20	1.5	1.7	37.1
1960	24	1.8	2.0	39.1
1961	20	1.5	1.7	40.8
1962	27	2.0	2.3	43.0
1963	21	1.6	1.8	44.8
1964	22	1.7	1.8	46.6
1965	19	1.4	1.6	48.2
1966	22	1.7	1.8	50.0
1967	15	1.1	1.3	51.2
1968	18	1.4	1.5	52.8
1969	16	1.2	1.3	54.1
1970	16	1.2	1.3	55.4
1971	19	1.4	1.6	57.0
1972	21	1.6	1.8	58.8
1973	8	.6	.7	59.4
1974	21	1.6	1.8	61.2
1975	12	.9	1.0	62.2
1976	16	1.2	1.3	63.5
1977	18	1.4	1.5	65.0
1978	25	1.9	2.1	67.1
1979	24	1.8	2.0	69.1
1980	29	2.2	2.4	71.5
1981	24	1.8	2.0	73.5
1982	21	1.6	1.8	75.3
1983	16	1.2	1.3	76.6
1984	23	1.7	1.9	78.5
1985	12	.9	1.0	79.5
1986	21	1.6	1.8	81.3
1987	20	1.5	1.7	82.9
1988	15	1.1	1.3	84.2
1989	15	1.1	1.3	85.4
1990	23	1.7	1.9	87.3
1991	20	1.5	1.7	89.0
1992	25	1.9	2.1	91.1
1993	23	1.7	1.9	93.0
1994	19	1.4	1.6	94.6
1995	16	1.2	1.3	95.9
1996	15	1.1	1.3	97.2

	_				
	1997	9	.7	.8	97.9
	1998	11	.8	.9	98.8
	1999	6	.5	.5	99.3
	2000	2	.2	.2	99.5
	2001	2	.2	.2	99.7
	2002	2	.2	.2	99.8
	2003	1	.1	.1	99.9
	2004	1	.1	.1	100.0
	Total	1200	90.5	100.0	
Missing	other comment	17	1.3		
	blank	109	8.2		
	Total	126	9.5		
Total		1326	100.0		

q21 how many years have you lived in Springville?

					Cumulative
		Frequency	Percent	Valid Percent	Percent
Valid	1	45	3.4	3.6	3.6
	2	66	5.0	5.3	8.9
	3	90	6.8	7.2	16.0
	4	44	3.3	3.5	19.6
	5	52	3.9	4.2	23.7
	6	52	3.9	4.2	27.9
	7	39	2.9	3.1	31.0
	8	48	3.6	3.8	34.8
	9	22	1.7	1.8	36.6
	10	38	2.9	3.0	39.6
	_11	20	1.5	1.6	41.2
	12	40	3.0	3.2	44.4
	13	19	1.4	1.5	45.9
	14	18	1.4	1.4	47.3
	15	27	2.0	2.2	49.5
	16	18	1.4	1.4	50.9
	17	32	2.4	2.6	53.5
	18	30	2.3	2.4	55.9
	19	18	1.4	1.4	57.3
	20	46	3.5	3.7	61.0
	21	14	1.1	1.1	62.1

22 23 24 25 26 27 28 29 30	17 32 20 27 16 10 13 9	1.3 2.4 1.5 2.0 1.2 .8 1.0	1.4 2.6 1.6 2.2 1.3 .8	63.4 66.0 67.6 69.8 71.0 71.8
24 25 26 27 28 29	20 27 16 10 13	1.5 2.0 1.2 .8 1.0	1.6 2.2 1.3 .8	67.6 69.8 71.0
25 26 27 28 29	27 16 10 13 9	2.0 1.2 .8 1.0	2.2 1.3 .8	69.8 71.0
26 27 28 29	16 10 13 9	1.2 .8 1.0	1.3	71.0
27 28 29	10 13 9	.8 1.0	.8	
28 29	13	1.0		71.8
29	9		1.0	
		_	1.0	72.9
30	39	.7	.7	73.6
		2.9	3.1	76.7
31	14	1.1	1.1	77.8
32	6	.5	.5	78.3
33	6	.5	.5	78.8
34	9	.7	.7	79.5
35	19	1.4	1.5	81.0
36	7	.5	.6	81.6
37	3	.2	.2	81.8
38	7	.5	.6	82.4
39	4	.3	.3	82.7
40	22	1.7	1.8	84.4
41	4	.3	.3	84.8
42	5	.4	.4	85.2
43	9	.7	.7	85.9
44	6	.5	.5	86.4
45	14	1.1	1.1	87.5
46	6	.5	.5	87.9
47	9	.7	.7	88.7
48	4	.3	.3	89.0
49	5	.4	.4	89.4
50	10	.8	.8	90.2
51	4	.3	.3	90.5
53	7	.5	.6	91.1
54	8	.6	.6	91.7
55	4	.3	.3	92.0
56	4	.3	.3	92.3
57	2	.2	.2	92.5
58	3	.2	.2	92.7
59	2	.2	.2	92.9
60	15	1.1	1.2	94.1

62         2         .2         .2         .94.           63         4         .3         .3         .95.           64         5         .4         .4         .95.           65         1         .1         .1         .95.           66         2         .2         .2         .95.           67         1         .1         .1         .95.           68         4         .3         .3         .96.           69         1         .1         .1         .1         .96.           70         9         .7         .7         .96.         .96.           71         1         .1         .1         .1         .96.           72         3         .2         .2         .97.           73         6         .5         .5         .97.           74         3         .2         .2         .97.           75         5         .4         .4         .98.           76         1         .1         .1         .1         .98.           80         3         .2         .2         .98.           81         1						
63		61	5	.4	.4	94.5
64		62	2	.2	.2	94.7
65		63	4	.3	.3	95.0
66       2       .2       .2       .95.         67       1       .1       .1       .95.         68       4       .3       .3       .96.         69       1       .1       .1       .96.         70       9       .7       .7       .96.         71       1       .1       .1       .1       .96.         72       3       .2       .2       .97.         73       6       .5       .5       .5       .97.         74       3       .2       .2       .97.         75       5       .4       .4       .98.         77       2       .2       .2       .98.         80       3       .2       .2       .98.         81       1       .1       .1       .1       .98.         82       3       .2       .2       .99.         84       5       .4       .4       .99.         85       2       .2       .2       .99.         88       3       .2       .2       .99.         99       1       .1       .1       .1       .1		64	5	.4	.4	95.4
67		65	1	.1	.1	95.5
68       4       .3       .3       96.         69       1       .1       .1       .96.         70       9       .7       .7       .96.         71       1       .1       .1       .96.         72       3       .2       .2       .97.         73       6       .5       .5       .97.         74       3       .2       .2       .2       .97.         75       5       .4       .4       .98.         76       1       .1       .1       .1       .98.         80       3       .2       .2       .2       .98.         81       1       .1       .1       .98.         82       3       .2       .2       .2       .99.         84       5       .4       .4       .99.         85       2       .2       .2       .99.         99       1       .1       .1       .1       .1         70       5.3       .3       .2       .2       .99.         99       1       .1       .1       .1       .1       .100.         7		66	2	.2	.2	95.6
69 1 1 1 1 96. 70 9 .7 .7 96. 71 1 1 .1 .1 96. 72 3 .2 .2 97. 73 6 .5 .5 97. 74 3 .2 .2 97. 75 5 .4 .4 98. 76 1 .1 .1 .1 98. 77 2 .2 .2 .2 98. 80 3 .2 .2 98. 81 1 .1 .1 .1 98. 82 3 .2 .2 99. 84 5 .4 .4 99. 85 2 .2 .2 99. 86 3 .2 .2 99. 87 90 1 .1 .1 .1 99. 99 1 .1 .1 .1 99. 99 1 .1 .1 .1 99.  Total 1253 94.5 100.0		67	1	.1	.1	95.7
70       9       .7       .7       96.         71       1       .1       .1       .96.         72       3       .2       .2       .97.         73       6       .5       .5       .97.         74       3       .2       .2       .97.         75       5       .4       .4       .98.         76       1       .1       .1       .98.         80       3       .2       .2       .2       .98.         81       1       .1       .1       .98.         82       3       .2       .2       .99.         84       5       .4       .4       .99.         85       2       .2       .2       .99.         90       1       .1       .1       .99.         99       1       .1       .1       .1       .100.         Total       1253       94.5       100.0         Missing       other response       3       .2         blank       70       5.3         Total       73       5.5		68	4	.3	.3	96.0
71       1       .1       .1       .96         72       3       .2       .2       .97         73       6       .5       .5       .97         74       3       .2       .2       .97         75       5       .4       .4       .98         76       1       .1       .1       .98         80       3       .2       .2       .2       .98         80       3       .2       .2       .98         81       1       .1       .1       .98         82       3       .2       .2       .99         84       5       .4       .4       .99         85       2       .2       .2       .99         88       3       .2       .2       .99         90       1       .1       .1       .1       .99         99       1       .1       .1       .1       .1       .100         Total       1253       94.5       100.0         Missing       other response       3       .2       .2       .2       .2       .2       .2       .2       .2		69	1	.1	.1	96.1
72     3     .2     .2     .97       73     6     .5     .5     .97       74     3     .2     .2     .97       75     5     .4     .4     .98       76     1     .1     .1     .1     .98       80     3     .2     .2     .2     .98       81     1     .1     .1     .1     .98       82     3     .2     .2     .99       84     5     .4     .4     .99       85     2     .2     .2     .99       88     3     .2     .2     .99       99     1     .1     .1     .1     .1       70     1     .1     .1     .1     .1     .1       Missing     other response     3     .2       blank     70     5.3     .3       Total     73     5.5		70	9	.7	.7	96.8
73       6       .5       .5       97.         74       3       .2       .2       97.         75       5       .4       .4       98.         76       1       .1       .1       .98.         80       3       .2       .2       98.         81       1       .1       .1       .1       .98.         82       3       .2       .2       .99.         84       5       .4       .4       .99.         85       2       .2       .2       .99.         90       1       .1       .1       .99.         99       1       .1       .1       .1       100.         Total       1253       94.5       100.0         Missing       other response       3       .2       .2       .9         blank       70       5.3       .3            Total       73       5.5		71	1	.1	.1	96.9
74       3       .2       .2       97.         75       5       .4       .4       98.         76       1       .1       .1       .98.         80       3       .2       .2       .98.         81       1       .1       .1       .98.         82       3       .2       .2       .99.         84       5       .4       .4       .99.         85       2       .2       .2       .99.         88       3       .2       .2       .99.         99       1       .1       .1       .1       .100.         Total       1253       94.5       100.0         Missing       other response       3       .2       .2           Total       70       5.3 <td></td> <td>72</td> <td>3</td> <td>.2</td> <td>.2</td> <td>97.1</td>		72	3	.2	.2	97.1
75     5     .4     .4     98.       76     1     .1     .1     .98.       77     2     .2     .2     .98.       80     3     .2     .2     .98.       81     1     .1     .1     .98.       82     3     .2     .2     .99.       84     5     .4     .4     .99.       85     2     .2     .2     .99.       88     3     .2     .2     .99.       99     1     .1     .1     .1     .100.       Total     1253     .94.5     100.0       Missing     other response     3     .2       blank     70     5.3       Total     73     5.5		73	6	.5	.5	97.6
76       1       .1       .1       .98         77       2       .2       .2       .98         80       3       .2       .2       .98         81       1       .1       .1       .98         82       3       .2       .2       .99         84       5       .4       .4       .99         85       2       .2       .2       .99         88       3       .2       .2       .99         90       1       .1       .1       .1       .99         99       1       .1       .1       .1       .100         Total       1253       94.5       100.0         Missing       other response       3       .2         blank       70       5.3         Total       73       5.5		74	3	.2	.2	97.8
77     2     .2     .2     .98       80     3     .2     .2     .98       81     1     .1     .1     .1     .98       82     3     .2     .2     .99       84     5     .4     .4     .99       85     2     .2     .2     .99       90     1     .1     .1     .1     .99       99     1     .1     .1     .1     .100       Total     1253     94.5     100.0       Missing     other response     3     .2       blank     70     5.3       Total     73     5.5		75	5	.4	.4	98.2
80     3     .2     .2     98.       81     1     .1     .1     .98.       82     3     .2     .2     .99.       84     5     .4     .4     .99.       85     2     .2     .2     .99.       88     3     .2     .2     .99.       90     1     .1     .1     .1     .99.       99     1     .1     .1     .1     .100.       Total     1253     94.5     100.0       Missing     other response     3     .2       blank     70     5.3       Total     73     5.5		76	1	.1	.1	98.3
81       1       .1       .1       .98         82       3       .2       .2       .99         84       5       .4       .4       .99         85       2       .2       .2       .99         88       3       .2       .2       .99         90       1       .1       .1       .1       .99         99       1       .1       .1       .1       .100         Total       1253       94.5       100.0         Missing       other response       3       .2         blank       70       5.3         Total       73       5.5		77	2	.2	.2	98.5
82     3     .2     .2     99       84     5     .4     .4     99       85     2     .2     .2     99       88     3     .2     .2     99       90     1     .1     .1     .1     99       99     1     .1     .1     .1     100.0       Total     1253     94.5     100.0       Missing     other response     3     .2       blank     70     5.3       Total     73     5.5		80	3	.2	.2	98.7
84     5     .4     .4     99.       85     2     .2     .2     99.       88     3     .2     .2     99.       90     1     .1     .1     .99.       99     1     .1     .1     .1     100.       Total     1253     94.5     100.0       Missing     other response     3     .2       blank     70     5.3       Total     73     5.5		81	1	.1	.1	98.8
85     2     .2     .2     .99       88     3     .2     .2     .99       90     1     .1     .1     .1     .99       99     1     .1     .1     .1     100.0       Total     1253     94.5     100.0       Missing     other response     3     .2       blank     70     5.3       Total     73     5.5		82	3	.2	.2	99.0
88     3     .2     .2     99       90     1     .1     .1     .99       99     1     .1     .1     .1     100.0       Total     1253     94.5     100.0       Missing     other response     3     .2       blank     70     5.3       Total     73     5.5		84	5	.4	.4	99.4
90 1 .1 .1 99. 99 1 .1 .1 .1 100.  Total 1253 94.5 100.0  Missing other response 3 .2 blank 70 5.3  Total 73 5.5		85	2	.2	.2	99.6
99 1 .1 .1 100.  Total 1253 94.5 100.0  Missing other response 3 .2  blank 70 5.3  Total 73 5.5		88	3	.2	.2	99.8
Total         1253         94.5         100.0           Missing         other response         3         .2           blank         70         5.3           Total         73         5.5		90	1	.1	.1	99.9
Missing         other response         3         .2           blank         70         5.3           Total         73         5.5		99	1	.1	.1	100.0
Missing         other response         3         .2           blank         70         5.3           Total         73         5.5		Total	1253	94.5	100.0	
blank         70         5.3           Total         73         5.5	Missing	other response	3	.2		
			70	5.3		
Total 1326 100.0		Total	73	5.5		
	Total		1326	100.0		

#### q22 What is the highest grade or level of education that you have completed?

					Cumulative
		Frequency	Percent	Valid Percent	Percent
Valid	1-11 grade	11	.8	.9	.9
	h.s. diploma	106	8.0	8.6	9.5
	some college	263	19.8	21.3	30.8
	AA degree	128	9.7	10.4	41.2

	BA degree	445	33.6	36.1	77.2
	MA degree	215	16.2	17.4	94.7
	PhD, MD, JD	66	5.0	5.3	100.0
	Total	1234	93.1	100.0	
Missing	other comment	3	.2		
	blank	89	6.7		
	Total	92	6.9		
Total		1326	100.0		

### q23 Which category best describes the ethnic or racial group that you identify yourself with?

					Cumulative
		Frequency	Percent	Valid Percent	Percent
Valid	Hispanic/Latino	59	4.4	4.8	4.8
	African-American/Black	3	.2	.2	5.0
	Asian/Pacific Islander	12	.9	1.0	6.0
	White	1132	85.4	91.8	97.8
	Native American	5	.4	.4	98.2
	other	22	1.7	1.8	100.0
	Total	1233	93.0	100.0	
Missing	other comment	1	.1		
	blank	92	6.9		
	Total	93	7.0		
Total		1326	100.0		

#### q24 Is there any language other than English regularly spoken at home?

					Cumulative
		Frequency	Percent	Valid Percent	Percent
Valid	yes	100	7.5	8.1	8.1
	no	1142	86.1	91.9	100.0
	Total	1242	93.7	100.0	
Missing	blank	84	6.3		
Total		1326	100.0		

#### q25 Do you have high-speed internet access in your home?

			Cumulative
Frequency	Percent	Valid Percent	Percent

Valid	yes	1084	81.7	87.3	87.3
	no	108	8.1	8.7	96.0
	not sure	50	3.8	4.0	100.0
	Total	1242	93.7	100.0	
Missing	other comment	1	.1		
	blank	83	6.3		
	Total	84	6.3		
Total		1326	100.0		

#### q26 Do you currently have a social media account?

		_	Б	V :: 15	Cumulative
		Frequency	Percent	Valid Percent	Percent
Valid	yes	990	74.7	80.0	80.0
	no	247	18.6	20.0	100.0
	Total	1237	93.3	100.0	
Missing	other comment	2	.2		
	blank	87	6.6		
	Total	89	6.7		
Total		1326	100.0		

### q27 In total, how many people, including yourself, currently live in your household?

-					
					Cumulative
		Frequency	Percent	Valid Percent	Percent
Valid	1.0	155	11.7	12.4	12.4
	2.0	430	32.4	34.5	46.9
	2.5	1	.1	.1	47.0
	3.0	189	14.3	15.1	62.1
	4.0	190	14.3	15.2	77.3
	5.0	121	9.1	9.7	87.0
	6.0	86	6.5	6.9	93.9
	7.0	38	2.9	3.0	97.0
	8.0	18	1.4	1.4	98.4
	9.0	16	1.2	1.3	99.7
	10.0	4	.3	.3	100.0
	Total	1248	94.1	100.0	
Missing	blank	78	5.9		
Total		1326	100.0		

q28 What is your current martial status?

					Cumulative
		Frequency	Percent	Valid Percent	Percent
Valid	married	954	71.9	77.1	77.1
	separated	10	.8	.8	77.9
	divorced	96	7.2	7.8	85.6
	widowed	101	7.6	8.2	93.8
	never married	77	5.8	6.2	100.0
	Total	1238	93.4	100.0	
Missing	other comment	1	.1		
	blank	87	6.6		
	Total	88	6.6		
Total		1326	100.0		

#### q29 Which category best describes the house or apartment/townhouse you live in?

					Cumulative
		Frequency	Percent	Valid Percent	Percent
Valid	single family	1020	76.9	82.3	82.3
	duplex (2 units)	87	6.6	7.0	89.3
	apartment (3-4 units)	42	3.2	3.4	92.7
	apartment (5 or more units)	39	2.9	3.1	95.8
	mobile home	16	1.2	1.3	97.1
	other	36	2.7	2.9	100.0
	Total	1240	93.5	100.0	
Missing	other comment	2	.2		
	blank	84	6.3		
	Total	86	6.5		
Total		1326	100.0		

#### q30 Do you own or rent the house or apartment where you live?

					Cumulative
		Frequency	Percent	Valid Percent	Percent
Valid	own	1100	83.0	89.6	89.6
	rent	127	9.6	10.4	100.0
	Total	1227	92.5	100.0	
Missing	other comment	1	.1		
	blank	98	7.4		

Total	99	7.5	
Total	1326	100.0	

#### q31 What is your current employment status?

					Cumulative
		Frequency	Percent	Valid Percent	Percent
Valid	employed full-time	477	36.0	38.6	38.6
	employed part-time	114	8.6	9.2	47.8
	homemaker	141	10.6	11.4	59.2
	retired	411	31.0	33.3	92.5
	student	7	.5	.6	93.0
	unemployed	17	1.3	1.4	94.4
	left blank, but answered q32	69	5.2	5.6	100.0
	Total	1236	93.2	100.0	
Missing	blank	90	6.8		
Total		1326	100.0		

#### q32 Where is your work located?

					Cumulative
		Frequency	Percent	Valid Percent	Percent
Valid	Springville	194	14.6	29.3	29.3
	Provo	143	10.8	21.6	50.8
	Spanish Fork	40	3.0	6.0	56.9
	Orem	71	5.4	10.7	67.6
	other	24	1.8	3.6	71.2
	Lehi	20	1.5	3.0	74.2
	American Fork	18	1.4	2.7	76.9
	Pleasant Grove	16	1.2	2.4	79.3
	Lindon	23	1.7	3.5	82.8
	Salt Lake City	19	1.4	2.9	85.7
	West Jordan	4	.3	.6	86.3
	Midvale	1	.1	.2	86.4
	South Jordan	4	.3	.6	87.0
	Sandy	2	.2	.3	87.3
	Riverton	4	.3	.6	87.9
	Draper	11	.8	1.7	89.6
	Mapleton	14	1.1	2.1	91.7
	Payson	10	.8	1.5	93.2

	other city - Utah County	12	.9	1.8	95.0
	other city - Salt Lake County	7	.5	1.1	96.1
	other city - south of Utah	4	.3	.6	96.7
	County				
	other city - north of Salt Lake	3	.2	.5	97.1
	County				
	city outside of Utah	9	.7	1.4	98.5
	entire state	10	.8	1.5	100.0
	Total	663	50.0	100.0	
Missing	based on previous response,	555	41.9		
	respondent was not expected				
	to answer this question				
	other comment	20	1.5		
	blank	88	6.6		
	Total	663	50.0		
Total		1326	100.0		

#### q33 Do you telecommute to your job from your residence in Springville?

		Frequency	Percent	Valid Percent	Cumulative Percent
Valid	yes	190	14.3	30.3	30.3
	no	437	33.0	69.7	100.0
	Total	627	47.3	100.0	
Missing	based on previous response,	542	40.9		
	respondent was not expected				
	to answer this question				
	blank	157	11.8		
	Total	699	52.7		
Total		1326	100.0		

## q34 If you consider all of your earnings, investments, and personal income, about how much was your total family income last year (2022)?

					Cumulative
		Frequency	Percent	Valid Percent	Percent
Valid	less than \$15,000	25	1.9	2.1	2.1
	\$15,000-\$34,999	81	6.1	6.9	9.0
	\$35,000-\$49,999	143	10.8	12.2	21.2
	\$50,000-\$74,999	243	18.3	20.7	41.8

	\$75,000-\$99,999	214	16.1	18.2	60.0
	\$100,000-\$124,999	176	13.3	15.0	75.0
	\$125,000-\$149,999	106	8.0	9.0	84.0
	\$150,000+	188	14.2	16.0	100.0
	Total	1176	88.7	100.0	
Missing	blank	137	10.3		
	written statement refusing to	13	1.0		
	answer question				
	Total	150	11.3		
Total		1326	100.0		

#### q35 What do you like most about living in Springville?

					Cumulative
		Frequency	Percent	Valid Percent	Percent
Valid	no response provided	233	17.6	17.6	17.6
	comment made	1093	82.4	82.4	100.0
	Total	1326	100.0	100.0	

#### q36 What one thing would make Springville a better place to live?

					Cumulative
		Frequency	Percent	Valid Percent	Percent
Valid	no response provided	231	17.4	17.4	17.4
	comment made	1095	82.6	82.6	100.0
	Total	1326	100.0	100.0	

q37 To help us know what neighborhood you talked about, please put a visible "X" on the map near the location of your home. Do not use a dot — use an "X" so we know the right neighborhood.

					Cumulative
		Frequency	Percent	Valid Percent	Percent
Valid	West Fields	130	9.8	10.9	10.9
	West Fields South	126	9.5	10.5	21.4
	north central	51	3.8	4.3	25.6
	plat A	105	7.9	8.8	34.4
	South Central	112	8.4	9.3	43.7
	North East	128	9.7	10.7	54.4
	Memorial Park	119	9.0	9.9	64.4
	Brookside	127	9.6	10.6	75.0

	Foothills	67	5.1	5.6	80.6
	Murdock	71	5.4	5.9	86.5
	Hunter Valley	96	7.2	8.0	94.5
	Camelot/Outlook	66	5.0	5.5	100.0
	Total	1198	90.3	100.0	
Missing	blank	128	9.7		
Total		1326	100.0		

### **Survey information**

#### Survey mode

					Cumulative
		Frequency	Percent	Valid Percent	Percent
Valid	online	446	33.6	33.6	33.6
	paper	880	66.4	66.4	100.0
	Total	1326	100.0	100.0	

#### Language of survey instrument

					Cumulative
		Frequency	Percent	Valid Percent	Percent
Valid	English	1313	99.0	99.0	99.0
	Spanish	13	1.0	1.0	100.0
	Total	1326	100.0	100.0	

#### 2023 SPRINGVILLE CITIZENS' VIEWPOINTS

# Written response to Question 35: What do you like most about living in Springville?

- ID 1: Relatively quiet city. Friendliness of neighbors. Access to some shopping without a lot of traffic. Proximity to canyons, mountains
- ID 2: It feels like a small town while still being relatively close to lots of shopping, stores, restaurants in neighboring cities. The sense of community is lovely
- ID 3: This is where I grew up
- ID 4: The friendliness of the people who live here.
- ID 5: I know people.
- ID 6: I like te Generaly Quiet neiborhood. The access to canyons and Recreation areas. The New mcDonals on 4<sup>th</sup> so, and walmart, smiths is a few min. Away I feel safe and enjoy Springville as its not as busy as Provo, or orem, and can go around town easly But traffic is getting worse, but not as Bad as other Places. I Love Living in Springville and I Love the People Here. It's a greaT Place to Live.
- ID 7: How family friendly it is
- ID 8: ---
- ID 9: SPringville is a safe place to raise a family.
- ID 10: I like the small town feel. I really like the activities around Springville at the library, rec center, folk fest etc. I love the charming homes.
- ID 11: people help each other. If I needed a neighbor there's four I could call who would be at my house in a short time.
- ID 12: Mountain view Small town but close to good shopping areas. Youth recreation. Recycle program
- ID 13: Rec Center. Trees. Less traffic and congestion than Provo + Orem
- ID 14: I like the Monday Farmer's Market very much. I like the small town feel BUT I think Springville needs to have more retail and dining places. In the 3 years I've lived here I've seen and regularly go to Spanish Fork to shop and dine. Springville is a great city but we need to be more progressive. It's been years since the Allen's area has been vacant and it could have been developed by now compared to SF. We had a 3<sup>rd</sup> McDonald's built, why? We have 2 Taco Bells, why? We only have one or 2 real family dining places. We don't even have a Dollar Tree. That could bring in so much revenue. We have so many banks and credit unions- How many does 1 small town need? Continued below (drawn arrow to Q36).

ID 15: ---

- ID 16: The Relax way of life
- ID 17: ---
- ID 18: Family Friendly 😊
- ID 19: ---
- ID 20: The feeling of small town with modern conveniences
- ID 21: Beautiful, safe, quiet, convenient, centralized to my activities.
- ID 22: Closeness to job, family, groceries, car wash, library, quiet backroads (and neighborhoods) for biking and driving, decent traffic outside of rush hour.
- ID 23: I love the quietness, the view & easy access to Hobble Creek Canyon. We [heart] being so close to all the stores as well as the city center. We moved to Springville as a young couple and we hope to always reside in Sprigville
- ID 24: Close to work
- ID 25: Peacefull good vibe
- ID 26: ---
- ID 27: The small town feel, but that is disappearing.
- ID 28: Mr. Cope, I am [name redacted] that lives on [address redacted]. I am so sorry that I cannot help you with your citizen's viewpoints, because I am 92 years old and I hardly know a thing about our town, even though I have lived here all my life. The only that I really know is...I have loved every minute of it. Oh yes, my husband dies 15 years ago. Good luck with your survey. [signature redacted].
- ID 29: Quite, beautiful, good schools, nice neighborhoods, love the walking and bike paths.
- ID 30: The people the senior center our LDS ward family nearby good neighbors
   it was affordable when we moved here in 1992 now we couldn't afford any home in Springville.
- ID 31: I like that Springville does not have the unsightly sprawl of Lehi. I like the thoughtful planning and open spacing. I like the convenient location of services that I use regularly. I like the hometown atmosphere. I like the open access to art, education, non-politized, conservative approach to growth and development.
- ID 32: Small town living. Good people.
- ID 33: My neighbors are fantastic, Springville City services are exceptional and city employees have great atitudes.
- ID 34: ---

ID 35: As long as I can remember, Springville was always small, clean, & peaceful. I loved it even before I moved here. I wish it would stay that way. ID 36: ---ID 37: ---ID 38: ---ID 39: Small town feel & the people ID 40: ---ID 41: Are family all lives close! ID 42: Every thing ID 43: Calmer atmosphere than most places. ID 44: I love the city and private owned businesses such as Clyde Rec Center, Library, Reams, Smiths – but I also love that Springville is primarily residential, and I hope it stays that way. ID 45: ---ID 46: The rural feel we had when we first moved here, but now that is going away & so times are changing & Springville needs to compromise. ID 47: it used to be a quiet bedroom city, but its lost its luster with too many inhabitants, but it still much better than most cities – I've always been proud to say im from Springville! ID 48: Love that Springville isn't commercialized and has a special "town/city" feel. Nice to see support for small business' actually happening. ID 49: Small town ID 50: So a nice commity-ID 51: ---ID 52: I feel safe and the beauty of the area ID 53: ---ID 54: Still feels like a small Town. ID 55: how it still was that small town vibe & everyone know's each other ID 56: Nice people, safe, Art Museum, Parks, Canyon access ID 57: ---ID 58: ---ID 59: It's nice & quiet in the neighborhood ID 60: That its a smaller town, not to big yet.

- ID 61: I like the 'small town' feel and I hope the City takes steps to preserve that feel. The Art Museum is a great asset to the town and the Art week in the Fall is enjoyable. The people nice neighbors Bartholemew park is a great place wish we had more parks like it!
- ID 62: ---
- ID 63: ---
- ID 64: Good neighbors. Close to CHURCH AND SHOPPING
- ID 65: The "small town" feel with plenty of nearby amenities. -The sense of community. -The safety.
- ID 66: Lack of constant construction, access to art museum, and recreational activities, preservation of historical Homes/neighborhoods, feeling safe raising children, current efforts to revitalize city parks. Emergency response times.
- ID 67: neighbordiness, arts, security/safety, more residential than commercial
- ID 68: I love how beautiful it is here. The natural scenery & the historical buildings combine in such a uniquely-Springville way. I love that this town down NOT feel like Orem. I like that it's artsy and has a strong feeling of community. I feel like it's the perfect place to raise my young children. And I'm happy to feel safe here at all times.
- ID 69: Main street charm, walkable to work, stores, park. Park almost finished near our home. Monday Farmers Market, Farm land- Harwards, Jackers, EDS- Deaf + Blind school
- ID 70: Has a friendly, small town feel, close to the city.
- ID 71: People
- ID 72: Family / Water / Friends
- ID 73: ---
- ID 74: ---
- ID 75: Small town feeling
- ID 76: Art City Days and the running path into Hobble Creek. Can we get the dirt parking lot paved? The bike path is always full of rock at the spot where people drive into it for overflow parking at the reservoir.
- ID 77: Still small and nice people, great canyon
- ID 78: Close to my job. A new place to explore.
- ID 79: Less congestion than north or south
- ID 80: Framer's market, Hobble creek, how quite it is.
- ID 81: Small town feel. Everything is close. I know a lot people in the community.
- ID 82: The small town, close knit community feel that Springville has. I feel like people take pride in the community and want to make it a good place to live.

- ID 83: It was a nice quite small town when I moved here. I wish it had stayed that way.
- ID 84: the people I get to interact with are kind, caring & helpful.
- ID 85: The area I live in
- ID 86: ---
- ID 87: I grew up here, so it's mostly nostalga.
- ID 88: That we have good officers (mostly) We do have a great town My only complain is our new code inforcement officer. He is not friendly or nice and he picks and chooses what code to enforce. He doesn't act fair at all.
- ID 89: Free yard waste disposal center. Clean, cooperative people.
- ID 90: its quiet & close to Spanish Fork, I've got a yard
- ID 91: Cloes proximity to commercial resources. Family friendly (parks/open spaces / library)
- ID 92: It is a nice, quiet town. I like that it's close to the mountains. It's a good place to raise a family with good schools and good communities.
- ID 93: ---
- ID 94: Smaller Town, less noise, confusion, traffic, crime. Great neighborhood. Good city services.
- ID 95: Small town feeling
- ID 96: Quiet, wide streets
- ID 97: ---
- ID 98: ---
- ID 99: ---
- ID 100: ---
- ID 101: ---
- ID 102: ---
- ID 103: I feel safe and neighbors are good. Relatively quiet environment.
- ID 104: Peaceful, great community. The people.
- ID 105: The sense of community. I love the services offered for recreation and outdoor activities.
- ID 106: The country feeling but yet it has all the shopping and eating you could want.
- ID 107: My home, nearby park, views of the mountains, Hobble Creek Canyon, the Bartholomew Park, Reams! sense of community. Art City Days, quiet neighborhood, the library, proximity to shopping in SF and professional and educational opportunities in Provo. Sandwiched in between two great cities, and the people.

- ID 108: Small town atmosphere Community connectedness Easy access to vital facitities: ie, bank, dr's office, grocery store
- ID 109: I Like not feeling like I'm in the city. It's Quieter, people are friendly and good schools/ teachers for my kids
- ID 110: Our house and yard
- ID 111: I like the outdoor opportunities so close to our home. The mountains have so much to offer.
- ID 112: The quiet neighborhoods
- ID 113: I have lived here since 1967. We first lived in [city redacted] 9 years. My kids went to school here except for 1 or 2 years for my older sons. So even though I was born and raised in [City, State redacted], this is my home. It is also where my maternal grandmother was born and raised.
- ID 114: Nie people + great senior center
- ID 115: It's a quiet Nice community
- ID 116: good friendly people Quiet and apart from other communities yet accessable to transportation and amenities
- ID 117: People have a great respect for each other. Police, fire & ambulance services are doing a good job. Electrical services are excellent. Sufficient water for follage keeps my house a little cooler and provide oxygen on sight for breathing. Rock gardens don't do this.
- ID 118: Proximity to services such as grocery store, post office; proximity to Provo/Orem; public transportation
- ID 119: The feeling of community and friendship here. It's natural beauty and close proximity to mountains, lakes and city accommodations. The variety of community activities and city sponsored family opportunities. It's safe.
- ID 120: Still have quiet single homes.
- ID 121: Quiet Neighborhood
- ID 122: Quality of life, weather
- ID 123: That is mostly clean and quite were I'm living and it's a really nice area!
- ID 124: Small town feeling
- ID 125: SPRINGVILLE IS A CLEAN CITY WHERE I FEEL SAFE AND MOST PEOPLE TAKE GOOD CARE OF THEIR HOMES AND YARDS. SPRINGVILLE STILL HAS A SMALL TOWN FEEL WITH A VARIETY OF OPPORTUNITIES FOR JOBS, SHOPPING, DINING, RECREATION, AND SERVICE. SPRINGVILLE IS ALSO CLOSE TO MOUNTAINS, LAKES AND STREAMS.
- ID 126: It's still a quiet bedroom community

- ID 127: I grew up here. I know a lot of people that have been here a long time and it's nice to visit with them on occasion we meet. Once a "Red Devil" always a "Red Devil". Right? Haha.
- ID 128: Slower paced living, including reduced traffic.
- ID 129: (1) people (2) very good Electric, water, garbage (etc) services (3) Close to big cities with many Activities (Springville is close to almost any kind of activities, events, shopping, etc. So Springville doesn't need to have a lot of those kind of places (4) I like a small town environment but close to larger cities (5) I feel like Springville Government does care about it citizens
- ID 130: ---
- ID 131: Quiet
- ID 132: The scenic beauty and overall quietness. I like living close to shopping/ entertainment without dealing with the "busyness" of it. It is a quiet bedroom community and that is what drew us here.
- ID 133: I absolutely love the library. I also love my own house.
- ID 134: The balance of life enriching opportunities, like parks and recreation, the art museum, city festivals and fairs is great. The schools, especially the Junior High, are excellent. People are kind and helpful.
- ID 135: ---
- ID 136: It's cheaper to live here than Provo or Orem.
- ID 137: Friendly people
- ID 138: Friendly neighbors
- ID 139: Generally speaking it is a nice place to lie except for the loud train that passes by our home during day and night hours honking horn starting at our home.
- ID 140: Close to family & friends. Close to entertainment.
- ID 141: Safe + easy to get groceries
- ID 142: My mom lives here, the rest of my family has moved to Spanish Fork.
- ID 143: It's a friendly place.
- ID 144: Safety
- ID 145: The small town feel --
- ID 146: Small-town friendly vibe, as compared to Orem/Provo complex.
- ID 147: I love all the programs at the library and at the rec center. I also love all the beautiful trees.
- ID 148: It's a great place to raise kids, there are lots of kid friendly activities throughout the year and good schools.

- ID 149: Less traffic-smaller town.
- ID 150: My husband dies in 2022, after a very long illness. I started filling out the form, but realized I was pretty out of touch with city stuff during his years of illness. We have loved living in Springville, just not too involved in a lot of the questions on your form.
- ID 151: It is a beautiful, clean, friendly, comfortable place to live. Besides it is "Home" (born and raised)
- ID 152: Small town feel, with stores 10 minutes away.
- ID 153: Safety
- ID 154: My neighborhood
- ID 155: I love everything.
- ID 156: Parks, closeness to shopping, community.
- ID 157: Tranquility, little trafic, security
- ID 158: My neighborhood is quiet and looks nice.
- ID 159: Kinda of a small town.
- ID 160: Quality of life
- ID 161: The peace & quiet. Clean beautiful city. Good place to live!
- ID 162: The fact that this is the ancestral family home. Lately I'm not liking Springville so much anymore. Too busy, too much traffic; it's lost the "old Springville" feeling.
- ID 163: The small town community safe feeling that this is home. My family goes way back to the Pioneers always has been home.
- ID 164: It has very low crime. Strong sense of American spirit and close neighborhood. Safe enough from potential dangers. Close fancities good frineds. Strong sense of public centered safety. Trust neighbours to protect family.
- ID 165: Art City Days- we have the best city celebration of any in Utah.
- ID 166: Beauty, peace, quiet-good quality water
- ID 167: Mountains people safe
- ID 168: For the most part Springville is a great place to live and raise a family. I like the schools system and the great teachers.
- ID 169: High percentage of LDS people living here.
- ID 170: The location, the people, and everything Springville is and ever was. It has always been "home" to me.
- ID 171: Simple life.
- ID 172: Good location, close to freeway but canyons are nearby. It's a livable city. I also LOVE that Google Fiber is here.

- ID 173: 1- quiet, small town feel, safe 2- [unitelligble] opportunities in HC canyon and golf course
- ID 174: Peaceful- close to family
- ID 175: In general it is a safe place to raise my kids. The resources @ the schools have been a lifesaver for my kids. The neighbors are friendly and my home was affordable. I wouldn't be able to afford the homes @ the current price so I'm glad I got a home before the housing market went up.
- ID 176: ---
- ID 177: The people!
- ID 178: The small-town feel, opportunities to be involved in the community, shopping at Ream's, the nearness of recreational opportunities. If I need to go shopping for item other than food, Provo + Spanish Fork are close enough.
- ID 179: Wonderful people, city, kids, programs, access to outdoor recreation, fun community events
- ID 180: I love raising my children here with great schools, parks, library, and city events.
- ID 181: Small town feel, nice youth rec. Program, safe
- ID 182: Close to other cities, clean, peaceful place to live.
- ID 183: Easy quiet life [unreadable]. Can ride on bikes from north to south [unreadable] of time on side streets without much traffic.
- ID 184: Quiet neighborhood and beautiful mountain views.
- ID 185: peaceful, like minded people
- ID 186: The walkway along the creek.
- ID 187: The sense of community in my neighborhood and at places like the Library, splash pad, art museum, etc.
- ID 188: The small town feel but ability to have access to ease for shopping and city close. The people living in Springville look out for each other. Sense of community
- ID 189: It is still a place where my name is appreciated and known for my involvement in youth sports programs.
- ID 190: I liked and miss the small town feeling- But I know that is NOT coming Back, only getting worse!
- ID 191: nice people
- ID 192: I love the people here, and that it's such a great place to raise a family!
- ID 193: The small town feeling. Good people, great community events like Art City days. Farmer's Market, Art Museum, library etc.
- ID 194: ---

- ID 195: ---
- ID 196: ---
- ID 197: ---
- ID 198: ---
- ID 199: ---
- ID 200: ---
- ID 201: ---
- ID 202: ---
- ID 203: ---
- ID 204: ---
- ID 205: ---
- ID 206: ---
- ID 207: ---
- ID 208: ---
- ID 209: ---
- ID 210: ---
- ID 211: ---
- ID 212: ---
- ID 213: Springville still has that small town feel!
- ID 214: It is relatively safe. There are a lot of saints.
- ID 215: The quite slower paced atmosphere.
- ID 216: Rec. Center; Library; Art Museum; Sense of Community
- ID 217: The people are friendly and helpful.
- ID 218: It is home!
- ID 219: ---
- ID 220: It's beauty
- ID 221: Peaceful & safe & friendly
- ID 222: Quite; Easy to get around int eh city
- ID 223: Retirement
- ID 224: Quiet; Not over populated; small town feel
- ID 225: I like how the history of this town is preserved and respected.
- ID 226: The small town feeling . Quite and friendly

- ID 227: Small town feel
- ID 228: Location; Great people
- ID 229: Climate and quality of life.
- ID 230: ---
- ID 231: Safety and enjoy to live here!!
- ID 232: ---
- ID 233: ---
- ID 234: Less people
- ID 235: The museum and Parks
- ID 236: People care about each other.
- ID 237: Low density
- ID 238: Not too much
- ID 239: Neighbors, trees, my house.
- ID 240: Low crime rates
- ID 241: Branding itself as "Art City"." Historic areas and new development areas.
- ID 242: ---
- ID 243: Closeness to shopping
- ID 244: Close to family
- ID 245: Cultural opportunities, community support
- ID 246: Its location
- ID 247: Small town feel
- ID 248: Good clean place to live
- ID 249: Well run city. Safe, quiet, culturally oriented.
- ID 250: Peaceful, feeling safe, pretty mountains, smaller.
- ID 251: ---
- ID 252: It's home. I am a Red Devil!
- ID 253: Grew up here!
- ID 254: Quiet neighborhoods, friendly.
- ID 255: That it's a small town.
- ID 256: Quietness
- ID 257: Small like Brigham City
- ID 258: Quiet

- ID 259: Near my children
- ID 260: Small town, born and raised here.
- ID 261: Quiet, hometown feel
- ID 262: It's quiet, safe, small town & people are friendly.
- ID 263: It's home!
- ID 264: It has everything I need.
- ID 265: The beauty of it. It is still a small town fell, maybe not for long.
- ID 266: I do like how Springville felt like a smallish town/city, but it is growing substantially now.
- ID 267: ---
- ID 268: The parks are immaculate, so well-cared for and loved. The power rates and service are phenomenal do quick to respond and share info and restore any loss of power. Love google fiber. I love the intelligence and care of city administrators. The library is a treasure. They always have a variety of events and a great collection. The manager (short blond hair) is doing a phenomenal job running things she is smart and creative. The staff is great.
- ID 269: Golf course.
- ID 270: The sense of community and emphasis on arts and culture.
- ID 271: Warm, friendly atmosphere.
- ID 272: Peaceful and quite and friendly.
- ID 273: ---
- ID 274: Proximity to mts and the lake.
- ID 275: I like the small town feel, quite and good place to raise a family.
- ID 276: I like the beautiful surroundings of my neighborhood. I like the quiet peaceful area.
- ID 277: I love that most services I need are a very close distance from where I live.
- ID 278: Short commute to work
- ID 279: Good family atmosphere. Lots of friends for my kids. Close access to the freeway and close to lots of other places but doesn't feel crowded living here.
- ID 280: ---
- ID 281: It is my hometown. I have many valuable relationships here.
- ID 282: ---
- ID 283: Good neighborhood
- ID 284: Small town feel with larger cites close by
- ID 285: It was small town, not no more. To many foreigners moving in.
- ID 286: ---

- ID 287: We have lived in various states—Pennsylvania, Texas, Idaho, California, and I have never felt safer in a community than Springville, UT. I love that kids play and have so many places to play. It is certainly not like this everywhere. There are many community events. I love how helpful police and fireman are. Fireman helped us when carbon monoxide went off.
- ID 288: ---
- ID 289: Our church; our neighborhood, close to Hobble Creek Canyon, Bartholomew family park, fireworks, family-oriented town, the DI.
- ID 290: The small-town feel as well as the numerous community events available for kids and families.
- ID 291: Quiet neighborhoods for the most part. Low traffic (generally) on side streets.
- ID 292: We love the small town feel. The look of the buildings on 400 s and 400 E with older style and some of the updated historical buildings and homes downtown. The small Reams store.
- ID 293: Close to family
- ID 294: I love ho quiet it used to be. It is now too busy. Too many condensed houses/apartments.
- ID 295: I love the small town feel. It's quiet but still active enough. I love my neighbors.
- ID 296: Small town vibes without feeling like an actual "small town." Tight knit community, pioneer history, proximity to Provo/SLC, access to nature. Not a hyper-progressive embarrassment. Moderate, artistic, beautiful community.
- ID 297: SAFETY; UTILITY SERVICES (EXCEPT ELECTRICITY, VERY EXPENSIVE); PEACEFUL, FRIENDLY NEIGHBORHOOD; HOBBLE CREEK CANYON + PARKS
- ID 298: Small town feel Good People! You know your neighbors Safe + friendly
- ID 299: The quietness it Provides. very relaxed and chill neighboorhoods. A great Place for a family to raise our kids.
- ID 300: DOESN'T FEEL AS BUSY (TRAFFIC) AS OREM OR PROVO.
- ID 301: IT'S A QUIET TOWNTHAT'S BECOMING LESS QUIET
- ID 302: That it still feels like a small town, with beautiful old homes where people have lived for ages and people care about each other.
- ID 303: -The museum -Parks up the canyon -Small businesses
- ID 304: Slower, more relaxed pace of life. Community activities are great.
- ID 305: Close to my friends and family and the neighborhood
- ID 306: Small town atmosphere. Good water. Hobble creek canyon
- ID 307: No high or medium density housing. Small town feel. Sense of community.
- ID 308: The size and climate. Art City days, the oak tree in the Fall by the fire station, on Center Street, "Bright Red", Park Ro She. The people. It's my town.

- ID 309: HAVING LIVED HERE ALL MY LIFE, I AM TOTALLY FAMILIAR WITH ITS HISTORY AND WITH THE WAY IT HAS EVOLVED IN MY LIFETIME. I'VE SEEN IT GROW FROM A QUIET LITTLE TOWN OF 7,000 ± TO WHAT IT IS TODAY. I STILL LIVE IN THE QUIET LITTLE NEIGHBORHOOD I WAS BORN IN, AND I'VE NEVER WANTED TO LIVE ANYWHERE ELSE!
- ID 310: Great neighborhood, close to a variety of recreation and business opportunities.
- ID 311: I live in a nice quiet neighborhood with great neighbors.
- ID 312: Good people, city government makes good decisions and uses revenues responsibly.
- ID 313: I like the small town feel & how it is less busy than neighboring cities. I enjoy the community activities such as; Art City days, Farmers market, Rec center. I also love the trails & the canyon close by.
- ID 314: I live in a quiet neighborhood.
- ID 315: ---
- ID 316: ---
- ID 317: \*Small town feel. \*Emphasis on arts\* Location\* Recreational opportunities.
- ID 318: Peaceful, calm, quiet
- ID 319: parks, library, rec center, close to mountains, canyons, schools
- ID 320: I love here for the small town feel but now there are so many people.
- ID 321: Smaller city atmosphere, community support, wonderful neighbors, beautiful surroundings!
- ID 322: love hobble creek canyon, Bartholomew Res, library, Bike path, Reams, Smiths, Clyde Rec, People are friendly, kids are safe and walk to school. Super excited about the new bike park!
- ID 323: Small town feel, Safety, Slower, uncongested pace
- ID 324: Most of the time it is quiet.
- ID 325: I like that Springville has a small town feel, but is close enough to other amenities. I like that people are generally friendly, and it's nice to run into people you know at Reams.
- ID 326: I like the "small town" feel. I like the community feeling. I enjoy the city library and the city parks, including Kelly's Grove. I just love it here.
- ID 327: Able to walk to some locations if needed, small town feeling but changing quickly!
- ID 328: Free access, close to Walmart & Smiths also Clyde Rec. Center
- ID 329: It's down Home feel!
- ID 330: I love the community feel and quiet residential area where I love. I love the incorporation of art throughout the city. I like the convenience to the freeway. I like the

community events held throughout the year. I love the canyon access. Overall, I think the city is well maintained.

- ID 331: We live in a semi quiet area. I love the people here.
- ID 332: Family. four seasons. mountains. library. rec. Center
- ID 333: The Springville Library 😊
- ID 334: how great the small town feel is, but have access to things just outside the city
- ID 335: close to outdoor recreation
- ID 336: The sense of community. We moved from out of state but have been accepted and embraced as part of the neighborhood. We love Springville!
- ID 337: Home Town
- ID 338: Small town feel
- ID 339: Sense of community. Rec center. Arts/museum. Canyons. Pride in the way the civic center buildings look. Parks are well-kept
- ID 340: Moved from Provo in April (15<sup>th</sup>) 2023. Before that I lived in my home state of North Dakota for 7 years. Before that, we resided in Springville from 2008 to 2014. Four of my seven children were born in Utah. Three were born in my home state of ND. I like Utah, and in particular, Springville. Springville has grown so much since 2014. When we moved back, we saw how much Springville has expanded. The city still has the feeling of smaller town, compared to Provo. Its much quieter, less traffic than Provo. But since the city has grown, the traffic congestion has worsened. 400 South first bridge going west has a 35 mph speed limit but people drive up to 50 mph!
- ID 341: Small town feel with just the right amount of family activities. We love Hobble Creek, Jolleys ranch, bike trails, the pond, Reams, the library, splash pad, city activities, art city days, city recreation programs at affordable prices, beautiful mountains, farm lands, City rates are pretty good but starting to climb. We love Springville. It is the best! Thank you, Thank you! Small, personal businesses and business owners who like here in arty city [illegible] copies plus, Reams, Johnson Tire, Toy story, etc. FAITH + FAMILY + COMMUNITY + OUTDOORS
- ID 342: Family, schools, services, neighbors. I dearly love Springville. I choose to live here rather than move closer to where I work (Lehi). I like being in between Provo and Spanish Fork. I like access to our own canyon and the safety of the city.
- ID 343: My wife grew up here. We moved back in 1999-we have a son & daughter who bought homes in Springville-we have granddaughter who is building a home here-it is our hometown now-we have enjoyed seeing our grandchildren grow up and attend school here-go Red Devils-
- ID 344: It is more remote than Lehi, Eagle Mountain, + other quickly growing areas. It is not a college town. There are less obnoxious billboards than other areas of the Wasatch Front. Houses around here have character. The mountains are so close.

- ID 345: The small-town feeling- + its potential To be more charming!
- ID 346: Quiet residential suburbs
- ID 347: I love our neighbors. The house is very close to several schools. I love that it is easy to get to other cities where I can shop or go out to eat, because there are <u>very</u> limited options here in Springville.
- ID 348: It is mostly quite I do like the small town feel
- ID 349: When we moved here it was the quiet, country atmosphere
- ID 350: Convenience... easy access to shopping, big box stores, groceries... gas... freeway... rail... schools, churches, hospitals, doctors, dentists... fast food... (limited). Fire station... recreation... art exhibits... golf... mountains... wildlife... lakes... big cities, temples... trails... (walk, hike, bike)... great services... volume of traffic an issue, BIG! Youth programs—need for more pickle courts...
- ID 351: I love the beauty of the surrounding mountains, the friendly people, the safe neighborhood I live in. I think Springville City has done a great job of improving main street, adding Bartholomew Pond, trails, etc.
- ID 352: We intentionally moved from Spanish Fork to Springville because of the school sizes, traffic, and the vibe that is Art City  $\bigcirc$
- ID 353: Friendly, small-feeling, quiet
- ID 354: Grew up here, moved away many years, easy & pleasant but too many people now. Pretty city, not too big YET. Close to medical & shopping in other cities.
- ID 355: Easy access to amenities in Spanish Fork and Provo/Orem without the heavy traffic in those communities, the "smaller town" aspect of Springville
- ID 356: Good quiet neighborhood with a green space behind us. Good neighbors. Good library. Open agricultural lands (Harward Farms). Please don't tax them out of existence. And give them a tax break. We need open areas like they provide instead of clustered housing!
- ID 357: CALM, QUIET, RELATIVELY SAFE.
- ID 358: Beautiful views. Sufficient grocery stores. Not enough, but sufficient. I love the property/home we own. Made some good friends here. Bartholemew pond is a fun attraction
- ID 359: Safe, community events like Art City Days, the Library and Rec center are huge draws for me when picking a city to live in.
- ID 360: quiet neighborhood, close to family
- ID 361: It is quiet besides the Freight train. Young families. Big roads. Library and stores are very close to us.
- ID 362: The small town feel of my neighborhood and the community events. The convenience of Reams grocery.

- ID 363: It's close to Provo + Spanish Fork + my daughters, my health providers.
- ID 364: ---
- ID 365: small town feel, close to canyon, close to larger metro areas, generally safe community. I do feel that the city cares about our community and is slowly progressing in the right direction. Hard to balance progress and keeping our small town feel. Thank you!
- ID 366: LIBERALS ARE FEW AND FAR BETWEEN WE MOVED HERE TO ESCAPE THE LIBERALS AND ALL THE DAMAGE THEY ARE DOING! DO <u>NOT</u> ALLOW HOMELESS ON STREETS AND <u>NO</u> LOW INCOME HOUSING. IT WILL BRING THE THINGS A COMMUNITY DOES <u>NOT</u> WANT. I'VE SEEN IT HAPPEN
- ID 367: Very Good Community
- ID 368: My quite neighborhood, small town feel.
- ID 369: Living close to family, the beautiful mountains big community of our religion. Grass, flowers, trees, I love springville but I feel like every new business are pizza or more than likely take-out options. Just to have some nice family options like a TGI Fridays or Red Robin any place you can get lots of options on a menu for family or dates.
- ID 370: IT'S A BEAUTIFUL AREA, CLEAN AND FRIENDLY. THE FARMERS MARKET IS A WONDERFUL ACTIVITY IN THE SUMMER.
- ID 371: The size. Not too small, not too big, and it's close to larger cities with more things.
- ID 372: I love the small town feel but having access to all of the businesses I need. Walmarts, Smith's, Costco are just a few minutes away. I love seeing open fields and quiet neighborhoods. People move here because it is safe, clean, and slower paced but all of that is disappearing quickly.
- ID 373: It is a smaller & quieter community A home town feeling.
- ID 374: Safe, quiet community; good people of all types (religions, races, nationalities, etc.)
- ID 375: Quality of life. For the most part quiet, peaceful community with low crime.
- ID 376: It's beautiful and safe
- ID 377: I love the small town feel as I drive in my neighborhood and downtown. I love some of the historic buildings downtown But I love the people here in Springville the most. The Springville Rec Center is truly incredible and so is the Art Museum.
- ID 378: ---
- ID 379: ---
- ID 380: Safety, attractive, everything I want is within 5 minutes of my house
- ID 381: Got married moved to Springville never moved anywhere else great place to live.
- ID 382: –Small town feel –library –local restaurants + businesses (like Gingers Garden Café) bike trails (Wayne Barth. Park –having a grocery store (Smiths) –new EOS gym coming soon

- ID 383: Location; generally quiet pace of life. Low crime, good emergency services
- ID 384: "Art City" The museum and library. Utility rates are very reasonable. Proud of how the Administration runs the city. Love all the parks
- ID 385: Rent I can afford
- ID 386: Art City, Mountains, creek, strong LDS neighbors, take care of each other. I teach art out of my home business 28 yrs. Have worked with city council, art museum and school district. Have given internships and apprenticeships over 28 years. Volunteer opportunities at all levels! Love Springville!
- ID 387: My adult children who live in Salt Lake keep telling me how wonderful it is.
- ID 388: I like the sense of community w/ Art City Days & Farmer's Market.
- ID 389: Very family friendly. We love main street & activities there (library, etc.) & business there.
- ID 390: It's not Provo.
- ID 391: Perfect amount of <u>Quiet</u> (traffic, shops, people, etc) with enough access to what we want & need. Spanish Fork & everything Provo & North is to loud & busy & congested, but Salem, Payson, & Santaquin are too remote. Mapleton is just too expensive. Springville has a lovely balance.
- ID 392: Easy to get to the I-15
- ID 393: The friends I've made over the 30 years of living here. Canyon parks, Green waste, Art city days, the good water, disaster prep, just to name a few.
- ID 394: It feels like a small town with nice community activities. I feel much safer from where I moved from. People are very friendly. Close to Spanish Fork and Provo that have more shopping and dining, yet we can still feel small with farms and fields. Love the Farmer's Market and variety of activities!
- ID 395: I loved that when we moved in we were surrounded by farms. It was quiet. It quickly got built up and I expected that, but it did happen very quickly and for more compact than our neighborhood was. I like that despite that, it's still relatively quiet with the convenience of Smith's being so close by.
- ID 396: very family friendly town like that businesses are planned in an area that doesn't impact neighborhoods beautiful library, art gallery (wish it had later hours) -potential for improvement in future growth
- ID 397: good place to raise family.
- ID 398: Everything, people, city, environment
- ID 399: I <u>love</u> the small town feel and the sense of community. We love the opportunities for fun & service (youth court, library).
- ID 400: ---

## ID 401: THE SCENERY AND THE SMALL TOWN FEEL!

- ID 402: I do like the small town feel, but I feel like we need invite businesses to our town to create a tax base to offset our property taxes. Our families need activities here for our children to enjoy (bowling alley, movie theaters etc.) It would be nice to go to a restaurant that is close instead of going to another town. We have not utilized 400 South effectively (senior living & banks). That should have been our commercial base area. Taxes don't come from apartments, senior living centers & banks! Poor planning for that real!
- ID 403: We love the historical downtown and original Platt. The Art Museum is a jewel as are the Golf Course and recreational.
- ID 404: It's where I was raised.
- ID 405: GOOD PEOPLE AND NICE AREA.
- ID 406: It is a wonderful place to live
- ID 407: The sense of community. Quiet and safe everything I need is within 10 min.
- ID 408: slow pace, friendly people
- ID 409: Springville is very family-friendly. We love the library! It's quiet and has lots of small town characters. We enjoy living here.
- ID 410: The neighborhood close to the mountains with lots of hiking opportunities. The Springville Museum of Art and other art offerings. The festivals and food trucks on Main Streer. We moved to Springville in 2015 because it was a quiet, slow-paced community not anymore. Too much development is not a good thing.
- ID 411: I love the sense of community. I know during hard times that people come together to support one another. I love our proximity to Hobble Creek Canyon and Bartholomew Park.
- ID 412: Born & Raised here
- ID 413: It's a bedroom community
- ID 414: A good Senior Cetner, library, rec. Center, walking paths, activities
- ID 415: ---
- ID 416: The quality of life
- ID 417: It's close to the temple + the Family Search Cetner. Art is at least mentioned in the city's descriptor.
- ID 418: I LOVE SPRINGBROOK VILLAS 55+. ALL KINDS OF ACTIVITIES AND EASY ACCESS. WONDERFUL PEOPLE AND SENSE OF COMMUNITY.
- ID 419: great views of mountains. For the most part it is a great city it also seems to be a city of commuters.

- ID 420: I feel safe, it's close to my employer, not too busy/ commercial yet. Quiet neighborhood except for 4<sup>th</sup> of July annoying neighbor.
- ID 421: I love Springville. I love its quiet, family feel.
- ID 422: I love the unity of Springville
- ID 423: Sense of community. People are patriotic, & care about others, care about their homes & homes appearance.
- ID 424: Convenience of grocery stores, public services; cheap and amazing high speed internet; very safe neighborhoods
- ID 425: our home, yard & friends we've made over the years.
- ID 426: \*beautiful mountains
- ID 427: Very nice town. Wonderful people. Comfortable. Beautiful scenery.
- ID 428: \*The quiet. \*The people we live around. \*Church. \*Provo Airport need more airlines & more flight times.
- ID 429: We're close to everything.
- ID 430: I enjoy shopping main st. small business & restaurants. We moved to Springville because there is less trafic (big business is close to I-15)
- ID 431: NOT YET TOO OVERPOPULATED + RUN DOWN LIKE SALT LAKE + EXPENSES DESTROYED BY HOMELESS + LAWYERS
- ID 432: Small town feel, Community Sponsored activities, Parks, Activities in the Parks, Utility Prices, Farmer's Market!, Art City Days!
- ID 433: Quiet neighborhood. Small town feel- I don't mind driving to neighboring cities for most services (except as noted below  $\bigcirc$  )
- ID 434: Peaceful. Trees. Well kept. I love Springville
- ID 435: Good neighbors
- ID 436: We love the farmers market. Street tacos. Hobble creek and newer food options. It's quiet and nice!
- ID 437: The Clyde Recreation Center is where I have felt the best sense of community in Springville. It is awesome!
- ID 438: I like that is clean and it has lots of shopping near by.
- ID 439: It is a lovely city. Great people. Traffic for such a small city can be exhausting. Good amenities, but there could be better parks, bike, and walking lanes.
- ID 440: "Small town fuel, closeness to mountains."

- ID 441: We loved & raised our family in Springville; recently moved into a 55+ community. Both of our homes/neighborhoods were so appealing that I commuted elsewhere for work for 24 years! Neighbors would be paramount in both neighborhoods
- ID 442: It is a safe, pretty, historic city. Has beautiful canyons & Bartholomew Reservoir.
- ID 443: The beauty and friendliness of Springville.
- ID 444: My neighborhood. It's a senior community. My daughter from Provo takes me for my doctor's appointments. I am past 100 years so I don't shop, I haven't been in a grocery store for 3 years. I have wonderful neighbors. They are delightful [unreadable text]. I live alone & care for myself, my daughter who lives in Springville gets my groceries. I moved from Colo. To Springville when I was 8 years old. I live in Spring [unreadable word]. I am at the best place I could be for someone my age. I go to church & my daughters of Utah Pioneer's meetings. I gave up driving when I was 98 + 10 months. I don't know anything about Springville Schools & activities etc. My neighborhood is very safe.
- ID 445: I like that it feels small & quiet. I like the fields & the agriculture.
- ID 446: "That it is a small city."
- ID 447: Nice people, friendly environment. Services are good, government is run well. Parks, Arts, schools all very well-run. Nice place to live.
- ID 448: Beautiful city, downtown shopping & businesses, parks, Rec center
- ID 449: --
- ID 450: I like the central location and the easy proximity to everywhere and the airport. Coming from a very small town it is great to have so many more options for everything.
- ID 451: I like the easy access to other locations, usually quiet.
- ID 452: I am near family & the schools around offer immersion programs.
- ID 453: It is a nice town with a lot of cultural, social, and sports activities available. It is small enough. You feel part of something and can really root for the local high school team! It has not grown so fast like the neighboring town that seems to be losing it's identity.
- ID 454: Lots of good, friendly people. Wonderful amenities like the library, museum and canyon parks. Thank you for providing the yard waste compost facility.
- ID 455: That it cares about the arts People are friendly

- ID 456: It is still smaller and has a lot of opportunities for shopping. It's quiet and the city focuses on public space to make it nice, like Bartholomew pond and trails
- ID 457: Having personal contact with city leaders. Knowing who to contact with concerns and issues. Using canyon parks with family
- ID 458: It's a beautiful town, good schools, great library, great rec. Center, lots of nice parks, very friendly people, lots of beautiful trees, wide streets, Reams 😊
- ID 459: The people, the friendliness, Easier to get around in a smaller town. Springville City cares about its people. They do a great job in taking care of it.
- ID 460: semi-rural atmosphere Like going back in time.
- ID 461: Small town feel but close to city. Close to mountains. Great neighbors
- ID 462: It's a small town with many great features. We love the rec. Center, the parks, the schools and the community.
- ID 463: The people who Live here
- ID 464: Mostly friendly people
- ID 465: Access to the Springville Art Museum is what I like best about living in Springville. The Springville Art Museum is a unique, precious + priceless cultural resource that must be cared for and appreciated by the City + its citizens in perpetuity.
- ID 466: I like that Springville is close to other towns and still retains a remote, small town feel.
- ID 467: Natural Resources/Mountains, Creek
- ID 468: It still has a small town feel. It is getting to big. My wife and I have lived here our whole life and Springville still has the feel it did when I was young.
- ID 469: The overall feel and attitude of the citizens
- ID 470: –Quiet small town feeling –Minimal traffic
- ID 471: good family living, keep it a "small town feel"
- ID 472: I like that Springville has a strong sense of community and it is safe. Additionally the proximity to schools is great for my young family.
- ID 473: Very quiet, great neighbors, still a small town would not like it to grow like Spanish Fork.
- ID 474: Close to family living in Amer. Fork, Spanish Fork, Saratoga Springs, Orem. Also, easy access to LDS Temples.
- ID 475: My house is paid off
- ID 476: Small town feel, easy access to the canyon, friendly people

- ID 477: IT'S CALM
- ID 478: Strong feeling of community, especially at community events like Art City Days, the art festival, Christmas at the civic center park, & library events, and at local places like Ream's & Jaker's. We really have a lot of great people here.
- ID 479: I like the small town feel and the beautiful neighborhoods both old & new
- ID 480: Close to my Job. Live in a good neighborhood.
- ID 481: the mountains
- ID 482: I love the area, the mountains and the accessability to all my needs. The people in this area are awesome
- ID 483: Family friendliness, closeness to recreation, overall safety of city, Cleanliness
- ID 484: Low traffic, small town downtown, close to canyons/ mountains, short commute to larger cities.
- ID 485: Nice clean neighborhood. Ease of commute to work. Small town feel
- ID 486: I Lived in Salt Lake most my life, and the city was just to busy and over populated, drugs, crime was a big problem for my family some moved here so far I Love it, its quiet and relaxing and the people here are friendly.
- ID 487: our neighborhood & neighbors. Reams! Central location to come back to. View fo the mountains. Parks. Walking trails. Cleanliness
- ID 488: Small town feeling
- ID 489: It's the town where I was raised. A little secluded and rural then! I enjoy the canyons and the proximity to Sundance etc... Felt safe as a child however was unaware of the "river city" nickname. My parents built several homes here. It was a good childhood. The rec center is a great addition- however its going to have too many members with all the move ins.
- ID 490: Quiet Community with a lot of residential area. Closeness to the Mountains (Hobble Creek). Family owned Grocer Store (Reams). Small businesses and a good Involved local library.
- ID 491: Beautiful city w/ great community events
- ID 492: I love our view of the mountains. I love the bike trails & nearby park & the Bartholomew pond.
- ID 493: your coming low taxes + low electric + garbage + water etc.
- ID 494: I seriously love all the trees around town. Springville has a unique feel to it (small town), but it could stand some improvements and undergo some commercial growth. I love the friendliness of the citizens here. I wish it felt a little more well-kept and ritzy in some ways. It feels a little poor and cheap to me, like we sometimes cut corners instead of doing things top notch.

- ID 495: IT HAS A PENSE OF IDENTITY. I LOVE THE FOCUS ON ART AND CULTURE, AS WELL AS THE AMOUNT OF COMMUNITY ACTIVITIES. IT HAS A NICE FEEL TO IT.
- ID 496: Friendliness of people. Generally, a small town feeling.
- ID 497: I ♥ the library, Art Museum, City Buildings, & the people!
- ID 498: There are a lot of good people that live and work in this town.
- ID 499: We love close to our children. We love the mountains, bike trails, cultural experiences, closeness to Provo airport, and the Rec. Center.
- ID 500: It is the perfect alternative to Lehi, AF, Orem, and Provo. Those places have become over developed. Springville is less densely populated, less open spaces, and is a nice place to live.
- ID 501: generally quiet neighborhoods
- ID 502: pretty much everything
- ID 503: –Love neighborhood we live in-everyone takes care of property –Living close to Hobble Creek and mountains –Very nice to have Reams Neighborhood Market close by –Small town feel
- **ID 504: Opportunities**
- ID 505: WE MOVED HERE IN 2000 BECAUSE S. WAS AFFORDABLE, CLOSE TO THE MOUNTAINS AND GREAT CANYONS, AND THAT IT WAS A QUIET COMMUNITY CLOSE TO PLACES THAT HAD GOOD ENTERTAINMENT, AND CLOSE ENOUGH TO AN INTERNATIONAL AIRPORT WITH ACCESS TO GREAT WORLD TRAVEL. BECAUSE IT WAS A FAMILY COMMUNITY WE FIGURED THERE WOULD BE ADEQUATE FAMILY RECREATION, AND IT HAS MET OUR NEEDS MOSTLY. WE REALLY LIKE REC. CENTER AND ARE GLAD MOST OF THE COMMERCIAL DEVELOPMENT IS BY I-15 & SPANISH FORK!
- ID 506: I was born here, a very quiet town. Safe-no problems. It is now a busy city, but I still feel safe and comfortable.
- ID 507: ---
- ID 508: Fair priced services.
- ID 509: I love my neighborhood for the great neighbors and the beautiful environment with mountain views, proximity to mountains and parks, access to stores in Spanish Fork [unreadable word] Springville has not been very accommodating to new businesses.
- ID 510: I love all of Springville's trees (tree lined streets)! Our family loved Springville because of its 'small town' charm. It has been a lovely place to raise our family. Great community and neighborhood feel. Close to canyon, golf course, small neighborhood grocery store, lots of trees and beautiful old homes. Art City Days & Great firework show! Jakers, farm and agriculture feel (we miss that, sad to see so much growth).
- ID 511: The distinct residential feel of housing neighborhoods, separate & distinct from industrial and commercial areas. Commercials Pods like Rains [not for sure] is perfect.

- ID 512: I live in a quiet street with great neighbors. Springville City services are great and the people that work for the city do a great job.
- ID 513: We live in a quiet residential neighborhood with a neighborhood grocery store nearby.
- ID 514: It's quietness, ease to trails & parks. Variety of recreation activities free of charge!
- ID 515: I like the community feel. I love my neighbors and how safe my neighborhood feels. I love that we zone for low-income housing near higher income housing.
- ID 516: Quiet neighborhood & open space in neighborhood.
- ID 517: For the most part, it feels "small town" and we love the overall community, smallness, and closeness to everything.
- ID 518: \*Immediate access to the beautiful mountains and canyons of Wasatch. \*A city that prioritizes its citizens quality of life is a city I can be proud of. \*The water tastes amazing. Nowhere else seems to get that right. \*Utilites are reasonably priced.
- ID 519: Beautiful views.
- ID 520: Quiet, friendly neighborhoods. Beautiful scenery. Close to canyons and lake. Small town feel but fairly close to neighboring cities that have better dining and shopping options.
- ID 521: -A feeling of peace & quiet, surrounded by our beautiful mountains. I love to be active and I only need to run, ride, drive a very short distance to enjoy our world class setting!

  This is a special place with special people! I would brag more about Springville, & yet we are busting at the seams now! Thank you for asking!
- ID 522: I love the small town feel and it is a safe place to raise a family for the most part. It provides ample outdoor recreational opportunities being so close to Hobble Creek Canyon as well as Utah Lake.
- ID 523: All the trees & old town atmosphere.
- ID 524: Beautiful views of the mountains, small hometown feel, close proximity to provo & orem but out of the busy/crowded parts.
- ID 525: Small town feel than Provo/Orem, community events, canyons.
- ID 526: <u>Our neighborhood.</u> Great neighbors, convenient to shopping & services, parks, entertainment, etc. Properties are well maintained; it is an attractive & pleasant neighborhood in which to live.
- ID 527: The small close-knit community that is safe and family friendly. The location-close to the mountains, Hobble Creek, walking/bike paths.
- ID 528: I love that it's much quieter here & family friendly compared to most UT county cities. Love raising my kids here.
- ID 529: ---
- ID 530: ---
- ID 531:---

- ID 532:---
- ID 533:---
- ID 534:---
- ID 535:---
- ID 536: ---
- ID 537:---
- ID 538: ---
- ID 539:---
- ID 540:---
- ID 541:---
- ID 542:---
- ID 543:---
- ID 544:---
- ID 545:---
- ID 546: ---
- ID 547:---
- ID 548:---
- ID 549: ---
- ID 550:---
- ID 551:---
- ID 552:---
- ID 553:---
- ID 554:---
- ID 555:---
- ID 556:---
- ID 557:---
- ID 558: ---
- ID 559:---
- ID 560:---
- ID 561:---
- ID 562:---

ID 563: ---ID 564: ---ID 565: ---ID 566:---ID 567:---ID 568: ---ID 569:---ID 570:---ID 571:---ID 572: ---ID 573: ---ID 574: ---ID 575: Hobble Creek; Laid back lifestyle; Recreation opportunities in Hobble Creek Canyon ID 576: Not too big Not too small ID 577:I love living close to the mountains! ID 578: Air quality ID 579: Small town feeling ID 580: Its different than other Utah County cities ID 581: Quiet ID 582: Peaceful ID 583: Small town feel ID 584: Friendly ID 585: Access to my needs & desires is very good ID 586: Most people are pleasant and helpful ID 587: The small town atmosphere where I know most people in the city. ID 588: The neighbors we've had! ID 589: Peaceful surroundings and cleanliness of city. ID 590: Springville celebration days; Parade; Carnival; Car show; Etc.. ID 591: People ID 592: Beautiful city. Love it – Always home. ID 593:---

- ID 594: Safe, clean, close to mountains.
- ID 595: Peaceful
- ID 596: My neighborhood is fantastic
- ID 597: It's quiet
- ID 598: It still a nice little town. LOL
- ID 599: It still has that small town feeling.
- ID 600: The people
- ID 601: Good people & beautiful surroundings
- ID 602: Nice people; Close to shopping
- ID 603: The beauty of the city
- ID 604: It's home
- ID 605: The unity in the community!
- ID 606: The small town feeling.
- ID 607: Clean & Safe
- ID 608: My hometown—grew up here
- ID 609: The area is nestled in the mountains and is away from freeway
- ID 610: The "good people" in our neighborhood!
- ID 611: Our neighborhood
- ID 612: The proximity to mountains & the museum and library.
- ID 613: Only moved here this year.
- ID 614: I like the trees and access to the mountains.
- ID 615: Quiet
- ID 616: Family lives here. Used to be small town—now growing too fast.
- ID 617: Safe for families. Still small town feel.
- ID 618: The small town feel.
- ID 619: It's nice and safe.
- ID 620: Le generations of both sides of my family so the sense of belonging.
- ID 621: Quiet neighborhoods & clean streets.
- ID 622: La mayoria de la sente es muy amigabley dispuesta a ayudar, es un ciudad limpia y agradable para river.
- ID 623: Friendly people, Trees, quiet.

ID 624: I like my neighbors

ID 625: Very safe and friendly.

ID 626: Small town feel that's still close to larger cities

ID 627: Our neighborhood

ID 628: It's home

ID 629: The sense of community here.

ID 630: Nice neighbors, quiet

ID 631: Recreation

ID 632: Neighbors, close to nature

ID 633: Parks, bike paths, small town feel

ID 634: It's still a good, safe place to live and raise a family.

ID 635: My family is here; Mt's; canyon; good people; good police; not crowded with condos

ID 636: I don't. I dislike Springville.

ID 637: Quiet, peaceful, access to many activities within hours, variety of fun things to do.

ID 638: Quiet neighborhood

ID 639: Small town vibes

ID 640: Hometown feel

ID 641: Natural beauty, friendly people, caring neighbors, good schools, safety, pedestrian and bike paths, nice parks—especially ones with paths.

ID 642: Family oriented community

ID 643: Having good neighbors

ID 644: Still feels small like when I grew up here.

ID 645: Hometown feeling.

ID 646: The small-town feel and friendly people

ID 647: It is safe & affordable.

ID 648: Small town feel

ID 649: Hobble Creek canyon

ID 650: Safety, sense of community, Bartholomew Park, Rec Center, Library, art museum.

ID 651: My back yard. Lights on trees @ Christmas

ID 652: The Areas is beautiful, the people are friendly.

ID 653: Peaceful

- ID 654: Great place to raise a family
- ID 655: Community feel
- ID 656: ---
- ID 657: Location and people
- ID 658: Still feels like a small town
- ID 659: Used to be small town living. Getting too big for it's britches now.
- ID 660: Sense of community & unity
- ID 661: Nice quiet town
- ID 662: Great all-around community
- ID 663: Close to my children & grandchildren
- ID 664: I grew up in small won Lehi. Springville reminds me of that. There is farming & city life.
- ID 665: Closeness to mountains
- ID 666: The small town feel and sense of community we have. Love all the older homes and buildings.
- ID 667: Closeness to the mountains. Great family community.
- ID 668: Family friendly & lots of activities available. i.e. splash pad, res, library, MOA.
- ID 669: The small town feel, friendly neighborhoods. Downtown area.
- ID 670: Great community feel, rec programs, proximity to mtns, pride in city & programs, real ID businesses, downtown.
- ID 671: My family has been here for generations. It's home and always has been. I love the small town feel, the safety and the proximity to bigger cities without being big itself.
- ID 672: The people
- ID 673: ---
- ID 674: ---
- ID 675: Close to family; Good friendships; safe.
- ID 676: Quiet hometown.
- ID 677: Small town atmosphere Very nice people
- ID 678: Mountains closeness to canyon.
- ID 679: Good people.
- ID 680: We enjoy the Art & Cultural events. We like the small town feel.
- ID 681: Quite neighborhood.
- ID 682: ---

- ID 683: ---
- ID 684: Small town
- ID 685: Small town feel; current senior center and director.
- ID 686: Peace & safe.
- ID 687: Quiet.
- ID 688: Small town feel, but sill close to what I need.
- ID 689: Quiet, low population, environment (mountains etc.)
- ID 690: Convenient location to everything we need.
- ID 691: The people are friendly and it isn't far from bigger cities but still quiet.
- ID 692: Quiet
- ID 693: The people
- ID 694: ---
- ID 695: Friendly people; quiet evenings; feeling of safety when it was a "small town"
- ID 696: ---
- ID 697: The quiet peaceful community.
- ID 698: The sense of community.
- ID 699: ---
- ID 700: Small town feel.
- ID 701: ---
- ID 702: Close to mountains & parks.
- ID 703:I can walk by myself without fear of being attacked.
- ID 704:I grew up near Salt Lake City and love the smaller town feel of Springville. I love being close to ID shopping and freeways but not too close. I love the sense of community that we have been able to create with our neighbors.
- ID 705: Springville as a city has a strong vision of building a beautiful city & sense of community for all families. I love that it is small promoting small & local businesses. I love that money was invested in building beautiful facilities for residents, the library, the rec center, and fire fall and other city buildings are beautiful & inspiring. I love how many events and programs the city offer for my family.
- ID 706: Good power, water, sewer. Its where I have been my whole life.
- ID 707: My family has appreciated living in Springville because of the service oriented community identity we have experienced at the schools our children have attended and during our employment experiences in Springville and during community events (which

- are many!). We have experienced a team effort on all these fronts. People are good in this city.
- ID 708: We like the support the city gives to the library, art museum, and recreation center. We like the city council and the mayor's goals and open communication with us. The desire to increase our engagement with the city. We like the overall sense of safety here.
- ID 709: Good youth sports programs, grew up here. Family is here.
- ID 710: Short commute to where I work.
- ID 711: Great place to raise a family. Good services from city. Well maintained neighborhoods.
- ID 712: Small Town feel. Good people who live here. Friendly community.
- ID 713: It's still a small town feel but close to cities with shopping/food. The quietness and look of Springville.
- ID 714: Community-focused, lots of family focused activities, easy access to nature.
- ID 715: Clean, grew up in Springville and still here. Streets are great in the winter snowplows do a great job, to keep the streets clear.
- ID 716: We live across from police station, so we feel pretty safe.
- ID 717: ---
- ID 718: Smallness of City and Easy access to shopping.
- ID 719: Low crime rates, Love the beauty of the whole city.
- ID 720: It is guiet and affordable.
- ID 721: Quiet, Not much Traffic (Except Main Streets), Good people, Low crime.
- ID 722: Family & Friends.
- ID 723: Friendly, peaceful, safe, pretty mountains.
- ID 724: Good neighborhoods.
- ID 725: It's quiet.
- ID 726: Small town feel in my neighborhood.
- ID 727: Small community atmosphere.
- ID 728: ---
- ID 729: Comfortableness safety friendliness and everything that is good.
- ID 730: Small town feel that close to Provo.
- ID 731: Small town feel, the arts and personality of the town.
- ID 732: Very family friendly. Trees. Retaining a cohesive sense of community and identity in spite of growth (unlike other cities).
- ID 733: Small town atmosphere and very close to different activities and facilities.

- ID 734: The community & activities available.
- ID 735: Wonderful neighbors. Mostly a safe city to live in. Love being close to the canyon.
- ID 736:---
- ID 737: Sence of community involvement, receptiveness of staff and elected officials to new ideas. Opportunity to be involved in citywide decisions.
- ID 738: When I first moved here it was smaller. It has grown considerably to many houses being built. We live in a desert yet we are building more homes that I believe we have the resources to support.
- ID 739: The small town feel and quality of services i.e. schools, community events, etc.
- ID 740: Familiar with everything.
- ID 741: Love the arts.
- ID 742: The location, the peace and quiet, our neighborhood, the people, its beauty.
- ID 743: Size, quiet, friendly, hometown feel.
- ID 744: Beautiful place to live.
- ID 745: This is where I was raised.
- ID 746: The people, the city feel, the setting.
- ID 747: I like the small town feel.
- ID 748: ---
- ID 749: Sense of community
- ID 750: My property
- ID 751:I like that it's a small town feel, but very accessible to many of the conveniences of a city. I also love that the community is very active and friendly.
- ID 752: Small town feel, and sense of community.
- ID 753: Small town feel with more accommodations than expected.
- ID 754: ---
- ID 755: It feels like a small town. (until you get stuck in all the congestion)
- ID 756: close to everything we need, but not in the middle of everything.
- ID 757: Its a quiet town that and the fire chief and police force are amazing people. I dare say we have better facebook pages than orem and kaysville fire
- ID 758: Safety and arts!
- ID 759: Small town feel
- ID 760: The small town feel. The cleanliness and the friendliness
- ID 761: Our neighborhood. It's quiet and comfortable. It's also close to work.

- ID 762: Small-town feel.
- ID 763:I like how clean the city is and that it has a hometown feel, but is close to most things I need.
- ID 764: Sense of community. Not overdeveloped.
- ID 765:I like that it's not too big and has a little bit of a small-town, friendly feel to it while still having good services, like a great library.
- ID 766: Smaller feel, community
- ID 767: Small town feel near lots of bigger city opportunkties
- ID 768: Community events, recreational activities available
- ID 769: ---
- ID 770: The family atmosphere, safety, and beauty
- ID 771: 100% the Library.
- ID 772: Not as crowded as AF
- ID 773: Su tranquilidad
- ID 774: Out of hustle and bussle.
- ID 775: Quiet neighborhood, ability to have chickens, great access to the mountains, love Bartholomew pond, jolleys ranch, kelly's grove, clean city, fiscally responsible
- ID 776: Neighborhood, safety, clean, friendly, canyon
- ID 777: Friendly people. A little slower pace.
- ID 778: Small town feel though not as much as in years past.
- ID 779: ---
- ID 780: It's a safe and quaint city.
- ID 781: The size, that the schools all feed into one high school.
- ID 782: Magleby's restaurant
- ID 783: The small town feel
- ID 784: I love the library and the programs for children and teens that Springville offers.
- ID 785: the small town feel and accessibility to most building
- ID 786: Super safe, clean and the community feeling here.
- ID 787: Stress with small town atmosphere and aesthetic, the water 🖨
- ID 788: Good, quiet, safe, friendly neighborhoods with a lot of good people. It has an excellent small town feel.
- ID 789: Size of city. Being close to family. Clean quiet neighborhood. Church. Friendly community.

- ID 790: Close but not too close to Provo
- ID 791: The small town feel of community
- ID 792: a safe environment and well located to many desirable features
- ID 793:---
- ID 794: The community feel! More than any other place I've lived, Springville feels like a community. We work together, we play together, we handle the hard stuff together. I LOVE the effort the city puts in to hosting events & activities for families (especially the library).
- ID 795: In general it has the bones of greatness. The greatest part for me is the proximity to Spanish Fork retail. As well it still has a great small town feel.
- ID 796:1 like that Springville feels like a smaller, less busy town than nearby cities.
- ID 797: Visually attractive, less busy than a larger city, quiet at night. Close canyons, mountains, friendly people.
- ID 798: It's safe
- ID 799: The quiet neighborhoods and parks.
- ID 800: I love the amount of parks- although I think several need to be updated. I love the sense of community and the library and art museum and all the awesome programs we have.
- ID 801: Friendly and inclusive
- ID 802:---
- ID 803: Quiet neighborhood.
- ID 804: center of action...lots of things happening
- ID 805:---
- ID 806: Close to work, family atmosphere, small town feel, great people, close to the mountains.
- ID 807: The arts Community
- ID 808: Peace and tranquility.
- ID 809: Farmers market. And library
- ID 810: We live in a safe and peaceful area. The neighbors are good. And we feel safe. Good access to groceries and stores.
- ID 811: How wide the roads are and sense of community.
- ID 812: I think we have great community activities and festivals like Art City Days, farmers market, etc
- ID 813: It is quite
- ID 814: Great parks, good access to outdoors.

ID 815: The small-town feel.

ID 816: The community

ID 817: The quiet, solitude but close enough to shopping and work that allows us to enjoy our home and privacy. We like having the ability to be close to what we want and need but have a peaceful place to return. I appreciate the ability to ride my bike on the trails up the canyon but do wish there were more accessible trails along the river through town. The Bonneville Shoreline trail is a great place to walk on, but it could definitely use some maintenance, like what Provo City is doing on their portion of the trail. I do believe it is easy to stay in my own bubble and not be aware of what is happening in the community because it is still very LDS centered so it would be nice if the splash pad was open on Sunday and could be utilized then. There is still very much an LDS component to a lot of the city, which makes it a bit harder to connect to people in other ways than church.

ID 818: My neighborhood.

ID 819: Not super busy area

ID 820: Mountains are close by.

ID 821: ---

ID 822: WE have great neighbors

ID 823:---

ID 824: Pretty place. Nice people.

ID 825: Being closer to family1

ID 826: It's quiet and close to family and larger towns like Spanish Fork or Provo/Orem

ID 827:---

ID 828: Not cramp with housing; streets don't have a lot of pot holes, bumps and other things; trees on streets; lots of activities at the library; the right people being in charge of the city, voted in and hired.

ID 829: It's clean and there aren't a lot of plazas and shops making it busy and difficult to get around like Spanish Fork. I also like that the city enforces the parking violations in neighborhoods when it comes to RVs, trailers and boats.

ID 830: It's generally quiet and less busy

ID 831: Close to the mountains

ID 832: Still feels like a small city

ID 833: Parks, our neighbors

ID 834: Small town feel

ID 835: The rec center, close access to reams and a park down the street. I love the Christmas lights on main street and the pretty library and art museum. I love the character the houses have when they are kept up.

- ID 836: I love the small town feel.
- ID 837:I love the simplicity in Springville. It still feels like an "old school" intimate town yet provides good schooling and good affordable recreation opportunities for our children. I love the focus on art in our town. I also appreciate the good services at the library. Also, Hobble Creek Canyon provides an amazing array of family entertainment, and recreation.
- ID 838: ---
- ID 839: The history of Springville, the small town feel and how kind everyone is.
- ID 840: The mountains
- ID 841: Hometown
- ID 842: beautiful city, nice neighborhood, good community that cares
- ID 843: The people who live there
- ID 844: ---
- ID 845: Family centered activities
- ID 846: The smaller town feel with enough shopping options nearby where travel isn't needed
- ID 847: ---
- ID 848: ---
- ID 849: ---
- ID 850: ---
- ID 851: Convenience to shopping, highway, and work
- ID 852: ---
- ID 853: Clean and Quiet
- ID 854: ---
- ID 855: Quiet
- ID 856: Library, small town feeling
- ID 857: Small town feel but near large town amenities
- ID 858: family friendly, neighborly, access to arts and recreation that encourages a better work-life balance
- ID 859: ---
- ID 860: Smaller, historical town feel including double wide streets
- ID 861: Small town feel, it's not Provo, access to most things nearby (Spanish Fork), while not feeling metropolitan.

ID 862: The mountains, Hobble Creek canyon, Reams nearby, the parks, the art museum, a sense of community pride

ID 863: ---

ID 864: Quieter, small town feel

ID 865: Lo que más me gusta de vivir en springville es que mi vecindario es muy tranquilo y es muy seguro para mis niños y nosotros

ID 866: Old neighborhoods, small, love hobble creek

ID 867: Smaller town feeling.

ID 868: The community feel.

ID 869: Small town feel but access to shopping/dining.

ID 870: It's a relatively quiet and safe community.

ID 871: Quiet, safe

ID 872:1 live in a good community with amazing neighbors.

ID 873: It's quite and lower key than surrounding cities

ID 874: Our view of mountains

ID 875:I love the Clyde Rec Center; I signed up for a membership the same day that I moved in. I really like that Springville has its own municipal power company. The rates we pay are very reasonable, and are cheaper than what I was paying to Rocky Mountain. I like the beautiful park around City Hall. The traffic on most roads in Springville is usually pretty light. It is easy to get from Springville to neighboring cities, such as to a BYU game in Provo or down to Spanish Fork. Proximity to a lot of things to do, without having to house all of them in our city. The canyons are all nearby and are a lot of fun as well.

ID 876: safety, community, importance of family, quiet small streets, neighbors, clean parks and cemetaries

ID 877: Springville has a more welcoming feel than other cities in Utah County. It is more diverse.

878: I love how small the city is. It has a small town feel and is easy access to the interstate to commute and get to bigger areas. I

ID 879: Small town vibe

ID 880: Quiet Good place to raise a family.

ID 881: Friends

ID 882: Ciudad muy tranquila

ID 883: It's a nice sized town without too much hustle and bustle

ID 884: still a small town feel, sense of community

- ID 885: Our quiet neighborhood.
- ID 886: Es una ciudad tranquila
- ID 887: Great young families in our neighborhood. Not a lot of traffic, great place to raise our family.
- ID 888: Small community
- ID 889: Our neighbors are wonderful, we love living in an older established neighborhood with trees and no construction. Access to hobble creek canyon (especially walking trail), splash pad, library, west fields.
- ID 890: I love most of my neighbors they are so loving and kind. I also like that most things are in walking distance.
- ID 891: The community, peaceful and beautiful area to live.
- ID 892:1 did like the small town feel which is rapidly being lost.
- ID 893:1 like that (so far) Springville has retained it's small town feel.
- ID 894: The people
- ID 895:---
- ID 896: Relaxed and homey atmosphere. Friendly people.
- ID 897:I like the feel of a small town, the closeness to others I live and work around. I like the quite life and the friendliness of my neighbors. I like to be able to go a sort distance and fish and shoot my guns. I like the friendliness of our police and other public servants.
- ID 898: ---
- ID 899: "It is secluded but still close to other cities with a variety of amenities.
- ID 900: I love the library, the art museum, the parks, the downtown area, the access to the mountains through hobble Creek canyon. "
- ID 901: The established neighborhoods, closeness to mountains, quietness, lack of major business (results in less traffic).
- ID 902: How quiet and safe it feels. I like the small town feel, great neighborhood and neighbors and hobble creek is my favorite golf course
- ID 903: ---
- ID 904:1 like downtown and the small town feel. Great community.
- ID 905: Small town feel; open spaces
- ID 906: The neighborhood that I live in is new and clean. I like the Rec center close by and that I'm close to shopping in Spanish fork
- ID 907: The recreation and small town feel
- ID 908: Good place to raise a family

ID 909: Friendly Neighborhood

ID 910: It has a more small town feel

ID 911: Young families in our neighborhood.

ID 912: Hometown feel

ID 913: Location to National Parks

ID 914: ---

ID 915: Friendliness of people

ID 916: In a very secluded cul-de-sac but can be anywhere I want in the county in 30 minutes.

ID 917: It feels like home. Great people, fun activities.

ID 918: People and events

ID 919: Beautiful town

ID 920: ---

ID 921: It's still relatively a small town and I've lived here for 20 years after moving from my home state of California.

ID 922: Quiet, cute downtown, small town feeling without being in the sticks.

ID 923:---

ID 924: Small town feel

ID 925: My neighbors

ID 926: Proximity to freeway, nice people around us, clean air with beautiful views.

ID 927:I love how close we are to the mountains and convenient shopping of Provo/Orem without the crazy of the bigger cities.

ID 928: ---

ID 929: Just about everything!

ID 930: It is mostly safe and quiet.

ID 931: ---

ID 932: My neighborhood

ID 933: ---

ID 934: The peaceful feeling. There are less people!

ID 935: Recreation opportunities, safety, community, small town feel

ID 936: Friendly and quiet

ID 937: ---

- ID 938: It doesn't feel too busy, but it's close to so many amenities. It feels like a good community to raise kids.
- ID 939: The small-town feel and sense of community, yet the access to the same type of recreation opportunities as larger cities and towns e.g., the golf course, the reservoir, recreation center, art museum and city parks.
- ID 940: We love the "small town" vibe, especially the downtown area.
- ID 941: good friends, low traffic and beautiful city.
- ID 942: Love the quiet small town feel but would love a more revitalized down town especially the Allen's area and the North end of Springville Main Street.
- ID 943: Neighbors, resources in Hobble Creek Canyon (walking trail, Jolley's Ranch campground, etc)
- ID 944: My particular neighborhood. Small town feel. Access to freeway.
- ID 945: Quiet hometown feel, not a lot of high density new construction. Love the wide open streets and general openness around the neighborhoods.
- ID 946: Quite and is affordable.
- ID 947: It's familiar.
- ID 948:1 enjoy the scenery. I have outdoor recreation nearby.
- ID 949: The single family homes.
- ID 950: Fairly safe, quiet neighborhood, charming downtown, Clyde Rec center.
- ID 951: Close-knit community. Quiet.
- ID 952: Access to Hobble Creek Canyon.
- ID 953: Still has a small town feel
- ID 954: The small town and friendly feeling. There is a great sense of community and support from leaders. I love that I feel safe here.
- ID 955: It is nice being so close to the mountains.
- ID 956: It is a conservative community inhabited by a lot of very good people
- ID 957:I don't. I tried to avoid HOAs only to find Springville is one big HOA with higher taxes than other city's that offer more.
- ID 958: The sense of community
- ID 959: ---
- ID 960: Not overly developed. Small town.
- ID 961:---
- ID 962: Great rec center, splash pad, and library

ID 963: ---

ID 964: Everything

ID 965: It's not too busy, hobble creek is beautiful, feels safe.

ID 966: Proximity to mountains for hiking

ID 967:---

ID 968: Small town feel, Good schools"

ID 969: I like the being close to everything - I can easily drive to Spanish Fork or Provo/Orem, depending on my plans for the day. Lots of opportunities to go to parks and the library is wonderful.

ID 970: Living close to friends.

ID 971: ---

ID 972: The community, library and access to parks.

ID 973: The smaller town atmosphere with its order (meaning it's nothing like the terror of the downtown lack of city planning in Spanish Fork). The closeness to the mountains and outdoor activities. The feeling of community

ID 974: Kids grew up here and have friends, good rec center, good schools, safe, close to nature

ID 975:I enjoy the parks and youth facilities that are provided for the residents. the green waste is something that I really like as well.

ID 976: Safe small to mid size town

ID 977:1 enjoy how quiet the city is but also how supportive city staff is.

ID 978: ---

ID 979: Maple Mountain

ID 980: ---

ID 981: It's quiet

ID 982: ---

ID 983: Quiet

ID 984: Quiet, safe neighborhood to raise my family.

ID 985: I love the city, I love that the city genuinely seems to care

ID 986: It doesn't feel over populated. Lots of fun parks and city activities.

ID 987: My neighborhood

ID 988: Is a nice quiet community

ID 989: Close to many of the things I like to do.

ID 990:---

ID 991: Country feel but also near city

ID 992: Modern, safe, small town

ID 993: Quiet and calm neighborhoods

ID 994: My neighbors

ID 995: Small town community feeling. Access to many unique activities and nearby shopping yet close to the mountains, canyons and solitude.

ID 996: It's not Provo... we love the splashpad, library, farmer's market/civic center, and the museum!

ID 997: i like the peace and quiet of the city.

ID 998: I grew up here. It's home.

ID 999: Small town feel

ID 1000: The library

ID 1001: Close to I15

ID 1002: It's home.

ID 1003: The small town feel (but sadley it is rapidly disappearing)

ID 1004: Kindness of people, fast internet with (relatively) low price, geographical beauty

ID 1005: The peace and quiet

ID 1006: It's close to everything but you don't get feel like you are stuck in the city

ID 1007: Small city government influence

ID 1008: "small town feel with access to larger cities real sense of community"

ID 1009: ---

ID 1010: Safe, Good neighborhood

ID 1011: Not as busy as SLC/Upper Utah county areas. Close access to mountains, parks, etc.

ID 1012: Quiet and close to everything (shopping, food, freeway, etc)

ID 1013: ---

ID 1014: It is beautiful here. More of a small town feel. Some good shopping places.

ID 1015: Small peaceful town close to other towns with more shopping, family friendly

ID 1016: The people

ID 1017: I like visiting the library the most. It's peaceful and relaxing. The park next to it and the outdoor benches are also nice to visit when it's cool outside.

ID 1018: Short commute to work. Library, Rec center, and the museum

ID 1019: Being close to Walmart, Cafe Rio and the highway.

ID 1020: Close to jobs in Provo and Spanish Fork

ID 1021: It is close to other cities and provides access to all the things my family needs.

People are also more genuine and community driven in Springville compared to other cities in the area.

ID 1022: Very family friendly, quiet feel, good community events

ID 1023: Small town community feel

ID 1024: Good place to raise a family. We feel very safe.

ID 1025: The library and the museum and the general quiet slow pace. And the trees.

ID 1026: Proximity to parks

ID 1027: It's very pretty, lots of trees, and quiet

ID 1028: Good sense of community

ID 1029: ---

ID 1030: ---

ID 1031: Great place to live and raise a family. Children are involved in many sports and activities.

ID 1032: ---

ID 1033: ---

ID 1034: ---

ID 1035: I used to like the size and sense of community but feel it has deteriorated

ID 1036: It's a calm atmosphere near the action of Provo / SF

ID 1037: It is guiet but still close to amenities in other cities.

ID 1038: The community and the beautiful land.

ID 1039: Safety and community

ID 1040: Recreation activities and facilities

ID 1041: Small town feel. Not as congested as Provo or Orem.

ID 1042: The quietude.

ID 1043: When we moved here we liked the small town feel.

ID 1044: It is safe to raise a family in.

ID 1045: Connection to the mountains, arts, and family (including family heritage).

ID 1046: The irrefutable evidence o kind citizens.

ID 1047: Being near my brother's family

ID 1048: It's a safe place to raise kids, there's quick freeway access, two Walmarts nearby, it's pretty and green here.

ID 1049: Quiet living.

ID 1050: Quiet neighborhood and small town feel

ID 1051: It's close to enough things that we need. Quiet and a fun area. Great people.

ID 1052: Small town, with adequate stores and recreation. Easy access to canyon and bigger cities

ID 1053: Being close to the mountains

ID 1054: Clean, friendly community

ID 1055: Easy access to the freeway, and community facilities, rec center, library. We love the resivor, hobble creek canyon. The views of the mountains.

ID 1056: Tranquilo

ID 1057: Small town feel. However, it was better before the housing boom

ID 1058: Great city location in Utah county.

ID 1059: Living near family

ID 1060: ---

ID 1061: ---

ID 1062: Small town feel with options

ID 1063: La tranquilidad, seguridad y ambiente amigable con el medio ambiente

ID 1064: Small town feel with easy access to businesses in this town and neighboring towns

ID 1065: It is less busy and crowded than northern Utah County.

ID 1066: ---

ID 1067: It's a quiet retreat from busier surrounding cities

ID 1068: Home small town feel

ID 1069: Quiet friendly community plus closeness to Provo Orem Spanish fork where all the shopping and food restaurants are

ID 1070: I really enjoy living in Springville. Overall it is a nice community and I enjoy the farmers market, library and Rex center.

ID 1071: Small town feel and the great sense of community. We chose to retire to Springville after living overseas for 19 years.

ID 1072: The parks and places for kids to play

ID 1073: Small town atmosphere with family values and art appreciation

It's safe and the people are nice and good. ID 1074: ID 1075: ID 1076: The people, the beauty, the services I liked that it was smaller and quiet but it's now the same as all the other cities ID 1077: busy. ID 1078: ---ID 1079: Sense of community ID 1080: Proximity to larger city. Hometown feel. ID 1081: my amazing location ID 1082: ID 1083: I love that is has both a small town farm-like feel but also the convenience of a larger city depending on where you go. ID 1084: good quality schools ID 1085: I like the small town feel it has here and the close community ID 1086: The small town feel ID 1087: ID 1088: The small town. Stop fucking it up with high density housing and worthless shopping expansion ID 1089: ID 1090: It feels like home! It is close enough to Provo/Orem, but still feels isolated without being too "off the map" (I.e. Santaquin, Nephi...) ID 1091: ID 1092: I love how close it is to the freeway and how close it is to Spanish fork without being too busy. ID 1093: ---ID 1094: ID 1095: I really like the community activities that occur during the spring and summer. ID 1096: ID 1097: ID 1098: ID 1099: Quiet ID 1100: ID 1101: Small town feel and friendly people

ID 1102: Fewer Sirens. Can walk or run at night without worry

ID 1103: Small town feel

ID 1104: Peaceful, friendly.

ID 1105: Still has that small town feel

ID 1106: ---

ID 1107: The sense of community and the empathy of its residents.

ID 1108: Living next to water and mountains, low crime.

ID 1109: ---

ID 1110: ---

ID 1111: Beautiful scenery, close to theaters in surrounding communities

ID 1112: I generally have liked the total lower cost of living (until recently utilities, rent, food, & gas have skyrocketed). I like the quiet peaceful small town feel, relatively clean, happy people, family friendly, perception of low crime, ease of getting around due to low traffic (even though its getting worse now), easy access to I-15 freeway & neighboring cities, pleasant farmland to drive by (although its disappearing), some nice essential stores nearby to shop at, plenty of churches, parks, and schools, & the Springville government puts on occasional free public festivities.

ID 1113: The community services it provides: Rec center, library, city parks, Bartholomew pond, etc. the city's public service and Rec buildings are well taken care of. And of course, Reams.

ID 1114: ---

ID 1115: The people and recreation and leisure activities.

ID 1116: ---

ID 1117: ---

ID 1118: La tranquilidad, Buenos vecinos y hermosos paisajes.

ID 1119: Fellow citizens are clean living and friendly, and their homes and yards generally reflect those qualities.

ID 1120: ---

ID 1121: Close to other cities, sense of community, small town feel

ID 1122: Small town feel

ID 1123: Easygoing and close to most places in Utah County

ID 1124: Beautiful areas

ID 1125: Access to canyon and recreation activities, small community feel and near everything you need. Also, eating popcorn and watching Spanish fork explode with growth, then shopping at all their stores.

ID 1126: ---

ID 1127: ---

ID 1128: ---

ID 1129: Not a big city and has a rural feel

ID 1130: Small town feel

ID 1131: The neighborhood

ID 1132: ---

ID 1133: We could afford a beautiful home here. I like the community activities.

ID 1134: ---

ID 1135: Small town feel

ID 1136: Schools are very good

ID 1137: ---

ID 1138: ---

ID 1139: It's a great place to raise a family. My neighborhood feels safe and quiet. And while there maybe aren't as many businesses here, Spanish Fork and Provo are close and have most everything we want.

ID 1140: ---

ID 1141: Access to mountains, Good place to raise a family,

ID 1142: ---

ID 1143: Rural feel

ID 1144: The community and the recreation activities

ID 1145: I enjoy being close to the mountains and having the opportunity to enjoy nature at my leisure. However, I would be able to do this more often if the sidewalks and biking paths were improved.

ID 1146: The Schools and the people.

ID 1147: All the family events and programs throughout the year (art city days, the Halloween pond thing, Christmas festival & market, farmers market, recreation programs) and the library and it's programs.

ID 1148: I'm a Photographer, this is a Beautiful area...

ID 1149: Jolley's Ranch

ID 1150: ---

ID 1151: I like this small city and how it feels.

ID 1152: ---

ID 1153: It's quiet, quaint, artsy, small town feel, easy access to canyon and other parks, feels safe, great youth sports programs.

ID 1154: ---

ID 1155: ---

ID 1156: ---

ID 1157: The people and the history

ID 1158: ---

ID 1159: The friendly people the church setting, the beautiful seasons or the year

ID 1160: ---

ID 1161: I like that it is a small and quiet community with some fun/unique quirks like the crate businesses near Walmart.

ID 1162: There is a great sense of community in Springville. There is a certain type of Springville pride which is fun to see.

ID 1163: Small town feel, not too busy

ID 1164: I like the close access to both the mountains and the freeway. I also like the feel of downtown Main Street.

ID 1165: I love the country feel, but it's close enough to "cities" to be accessible to more shopping. I don't might the small-town feel.

ID 1166: ---

ID 1167: Small town feel. And sense of community. Quiet neighborhoods.

ID 1168: The community

ID 1169: ---

ID 1170: It's home

ID 1171: A quiet town with easy access to the highway

ID 1172: ---

ID 1173: Reams, access to everything, smaller town,

ID 1174: Its a smaller town feel

ID 1175: Great, family-friendly community

ID 1176: Small town feel, which is rapidly leaving.

ID 1177: ---

ID 1178: ---

ID 1179: The small-town atmosphere, sense of community, and safe environment.

ID 1180: ---

ID 1181: The small town feel with stores like Walmart, Smiths, and Reams nearby.

ID 1182: ---

ID 1183: Quite and family oriented

ID 1184: The quiet, community based feel. In general it is clean and close to amenities. We love the library and recreation programs.

ID 1185: Wide streets, better traffic than other areas, great neighborhood, LDS presence.

ID 1186: ---

ID 1187: People

ID 1188: The beauty of the semi-rural setting where we're at. Quick access to services my family uses (library, rec center, shopping, commuting, etc.). Good neighbors.

ID 1189: ---

ID 1190: ---

ID 1191: The small town atmosphere.

ID 1192: Small town community feel

ID 1193: We love our neighborhood. We are in such close proximity to a nice little park, and there are lots of families with little kids that can play with each other.

ID 1194: The events (e.g. Art City Days, Farmers Market, etc) and places (e.g. Museum of Art, Downtown, etc) that bring people together. The location, with proximity to Hobble Creek Canyon on one side and Utah Lake on the other, and close to downtown Provo.

ID 1195: Not as busy as Provo or Spanish Fork. Sense of community

ID 1196: The quiet neighborhood and small country feel, but close to bigger cities. People are friendly and down to earth.

ID 1197: ---

ID 1198: Quiet, safe, pretty

ID 1199: I live in North Springville where there is little construction. I like that. It's a slower-paced living!

ID 1200: My neighborhood feels safe and the streets and homes are clean.

ID 1201: Smalltown feel, close to mountains while also close to Spanish Fork, Provo, and Orem for shopping.

ID 1202: Comfortable, reasonably quiet, better than average Utah small town.

ID 1203: It's fairly clean and safe and still small enough that we run into neighbors at stores.

ID 1204: It's home.

ID 1205: It's a good place to raise a family.

ID 1206: Small town feel, Hobble Creek path, location

ID 1207: The people. The view of the mountains. The art museum and all our statues.

ID 1208: Was affordable when I bought.

ID 1209: The small town feel

ID 1210: ---

ID 1211: ---

ID 1212: ---

ID 1213: ---

ID 1214: ---

ID 1215: Everything. It's a great place to live and retire!

ID 1216: The events put on in the community (farmers' market, art ball, Art City Days). Proximity to freeway, Spanish Fork, things that you need (hospital, grocery store, restaurants, recreation).

ID 1217: I love the quiet neighborhoods and amount of parks!

ID 1218: Quiet. Polite. Not hassled by drugs or transient populations.

ID 1219: I love Springville. I think it's a beautiful town with wonderful people, amazing art, and good services. There are opportunities to be involved in many activities. Outdoor enthusiasts have many options here.

ID 1220: Financial responsibility with the city and council. Not a business meca like Spanish Fork. Beautiful neighborhoods (mostly). Kudos to the Council, administration, and staff.

ID 1221: Its quaint vibes. I love the quiet neighborhoods, cute downtown, and BEAUTIFUL canyon. It's a place that's easy to call home with all the essential services I need without the busy commercial districts that Spanish Fork or Orem have.

ID 1222: It feels safe and quiet, the people are friendly and helpful, and the mountains are beautiful.

ID 1223: A little more quiet than other cities. Used to have a nice, smaller town feel. Shopping is good. Pretty views. Cute downtown. Cultural/civic activities.

ID 1224: Still a small town setting.

ID 1225: It's a smaller community.

- ID 1226: The sense of community. Art City Days. Good neighborhoods. I like the parks & Art Museum. Great place for families.
- ID 1227: It's nice. I live with a friend but with people that lives above you had more respect of the tenants. And they don't.
- ID 1228: Quiet neighborhoods, reliable power, somewhat of a small town feel, close to Hobbe Creek Canyon, lots of wide streets, good water, nice view of the mountains.
- ID 1229: The sense of a small but thriving community. I feel like it is a great sized town with a sense of a small hometime feel.
- ID 1230: Used to be a small town, it's getting too big. We like small shopping stores.
- ID 1231: Having small town feeling, being close to stores, Dr. office, etc. Awesome town to raise a family.
- ID 1232: It is really close to Spanish Fork, which has a ton of great restaurants, shopping places, big name stores, leisure facilities, sporting amenities, etc.
- ID 1233: Good family community- relatively quiet and safe. Reliable services and schools. Access to parks and walking.
- ID 1234: It has been a wonderful place to raise my family. All of our 5 children graduated from Springville High School. I love living at the base, or by, the mountains. Our neighborhood by Westside Elementary has been good. I love the people of Springville.
- ID 1235: I enjoy Springville. It is quiet and safe. My biggest complaint is the city government's determination to close (unintelligible) in Springville. Specifically eliminating the (unintelligible) ditch. We have an (unintelligible) and use that water to maintaining the property. What is most frustrating is that the city has (unintelligible) decided it no longer needed. It's been a heavy handed mandate on their part. I feel they are doing it to simplify their life and to get more revenue by (unintelligible) this water. Our field will die and also our property value.
- ID 1236: The friendly people, willing to look out for their neighbors & friends. Council members willing to listen to concerns of Springville citizens.
- ID 1237: The people, the mountains, the history, the churches, the parks.
- ID 1238: I love that my husband grew up here & that my children will grow up here. It has a small town feel, but access to a variety of things. I like that from my house we can walk to the library, the post office, Reams, parks, & school. The people here aren't trying to impress or show off, they're just living their lives.
- ID 1239: It still remains a small town feel. The sports for youth are great-lots of opportunities for the kids to stay busy.
- ID 1240: It is more laid back.
- ID 1241: The art culture, the water park-pond, the mountain/canyon

- ID 1242: Art City Days. It has been a great place to grow up, raise a family, and now our grandkids are enjoying this great city.
- ID 1243: Not too crowded or crazy! Small town feel without being in the middle of nowhere. People are so kind.
- ID 1244: Quiet, relaxed & not a commercial hub.
- ID 1245: Being retired. It is a good place for us. Good neighborhood, good people close to shopping & medical needs.
- ID 1246: Quiet neighborhoods, closeness to mountains, cleanliness, quality of people.
- ID 1247: Everything is very walkable where I'm at: grocery store, park, library, downtown. Very family friendly. Lots of events @ civic center, library.
- ID 1248: My neighbors- it has nothing to do with the city!!!
- ID 1249: We like the smallness of the city. We like its traffic on the streets.
- ID 1250: Smaller, quiet, (except for barking dogs).
- ID 1251: The small town feel and living by beautiful mountains. Love the summertime community events. Being close to the canyon.
- ID 1252: We don't have high density housing. Easy freeway access. Small town feel-but it is starting to get bigger.
- I like the feel of this city. We raised our family in Mapleton, but prefer Springville. Also we shop much in Spanish Fork but don't like the busy atmosphere of that city. 34 years ago we were warned about Springville being the drug capital of Utah, but we have only felt the goodness of the people and the good way the city is run. :)
- ID 1254: That there are so many great activities close by for our young family- i.e. library, rec center, parks, etc.
- ID 1255: ---
- ID 1256: Quality of life, good neighbors and neighborhood. Springville overall is a well-managed community that is mostly safe. Growth has been managed reasonably well, but commercial development has lagged compared to other surrounding communities.
- ID 1257: Friendly people, beautiful scenery, close knit family friendly feeling.
- ID 1258: It's the town I grew up in. Still feels like home.
- ID 1259: Quiet place
- ID 1260: It is quieter and less hectic than many cities in Utah County. Nice neighbors & not a big city.
- ID 1261: Love that it's the Art City. Love the Art Museum & the Hobble Creek Trail & the Barth. Pond.
- ID 1262: Friends and neighbors.

ID 1263: Peaceful & calm feeling not available in other Utah County cities.

ID 1264: Living by the only good shopping places: Smith's and Walmart. Good people (neighbors). The CRC near me.

ID 1265: Small-town atmosphere, good services, feeling of safety.

ID 1266: Good people, Active community.

ID 1267: Springville Art Museum. Good neighborhoods.

ID 1268: Quiet clean neighborhood w/ good neighbors.

ID 1269: Small town feel, less traffic.

ID 1270: Emphasis on arts& recreation. But needs more businesses to offset property taxes.

ID 1271: Small town feel, but plenty close to everything we need. Love the art theme. Love Art City Days.

ID 1272: Because it's Springville. It's a bedroom community for me.

ID 1273: Despite all its growth it maintains a small-town feel. I love the youth sports, activities at the library and city-wide events/festivals. I love the ability to visit and recreate in the mountains.

ID 1274: It's a great city near the mountains. Pretty diverse with new and old homes.

ID 1275: Small city feel. Closeness to family.

ID 1276: I like the people.

ID 1277: Peaceful- pleasant

ID 1278: View Utah Lake and mountains.

ID 1279: Peaceful.

ID 1280: We have met some great people who live in Springville.

ID 1281: Is quiet, nice neighborhood.

ID 1282: Quiet, friendly people, sense of community, still has a small-town feel.

ID 1283: ---

ID 1284: ---

ID 1285: Close to family & it's a nice area.

ID 1286: It is very nice place to live.

ID 1287: It's a good place.

ID 1288: Family & friends. Our home is close to shopping and the freeway.

ID 1289: I'm close to my children & grandchildren.

ID 1290: The sense of community togetherness. Close to shopping in Provo and Panish Fork.

ID 1291: The scenery, arts park, celebrations. Thanks to Craig Conover.

ID 1292: Nice neighbors, quiet easy lifestyle.

ID 1293: I have lived in Springville most my life. I have watched it become what it is now. I love the people, I like the access to the canyon, I like that for the most part its quiet.

ID 1294: Small town feel, sense of community.

ID 1295: It is small & friendly. We love the library and art museum and proximity to Hobble Creek Canyon.

ID 1296: Nice neighbors, church centered.

ID 1297: The people

ID 1298: Good friends & neighbors. Art museum. Quiet caring neighborhood.

ID 1299: Less people, traffic, cops, noise, crime.

ID 1300: Property, fertile, (unintelligible), peaceful neighborhood.

ID 1301: Family is local.

ID 1302: Small town feel- friendly people. Beautiful. That I can go to Spanish Fork for bigger city needs.

ID 1303: I'm close to my work.

ID 1304: Neighbors and family close.

ID 1305: The strong community feel and great free/inexpensive activities. And overall very clean.

ID 1306: Clean air, clean water, clean city. Great people!

ID 1307: Scenery, people, Reams.

ID 1308: ---

ID 1309: Quiet. More of a smalltown feel. Variety of businesses. Everything is close by.

ID 1310: Friendly people, safe town, small town feel.

ID 1311: Good neighborhood, safe neighborhood. Good police, emergency services, electrical.

ID 1312: It's quiet. It doesn't feel like a city. People are friendly.

ID 1313: Small town atmosphere

ID 1314: Safe, beautiful area.

- ID 1315: I like the sense of community and togetherness here in Springville. I like the feeling of space and room. I like not having a ton of shopping areas- it doesn't feel overrun by non-residents. I like the small town feel.
- ID 1316: I feel it is a good safe community.
- ID 1317: I love that the community has a smaller feel. I love the activities the community provides. I love the people around me. Most are great people. I love that we have the parks up the canyon and rec center. However, I do feel that the rec center was built too small. It especially needs more/larger rooms for classes.
- ID 1318: Friendly
- ID 1319: I love the friendly hometown feel Springville offers and maintains.
- ID 1320: A small town feel with easy access to Spanish Fork, Provo, and Orem.
- ID 1321: A sense of community.
- ID 1322: The library and the Rec center (though it needs to be double in size to accommodate the number of patrons who use it).
- ID 1323: Quiet, nice neighborhoods.
- ID 1324: Actually there isn't much I like about Springville. My husband (partner, not married) don't have the cleanest backgrounds but we left all that in the past, yet we're still harassed by Springville police. They drive by and spotlight our yard. I have a baby and I don't appreciate being woken up.
- ID 1325: Springville is home! It is safe, comfortable, friendly, & beautiful. It is a wonderful place to raise children, excellent schools, freedoms to move about and fly the USA flag. It is the sense of community, neighborliness, & watch care. Springville is HOME!!!
- ID 1326: I've worked in Springville for 26 years but lived in Spanish Fork. I've felt a part of both communities. I love the people in Springville, the neighborhood where I live and I love that Springville continues to bring in more businesses because I love shopping at home as much as possible.

## 2023 SPRINGVILLE CITIZENS' VIEWPOINTS

## Written response to Question 36: What one thing would make Springville a better place to live?

- ID 1: Revitalize down town.
- ID 2: Keep the small town feel.
- ID 3: There are very few places to eat. We need more.
- ID 4: Solve the narrowness of 10<sup>th</sup> South (east of 400 east). When cars are legally parked on both sides of the road, it almost becomes a one-lane street.
- ID 5: Enforce existing yard maintenance and parking codes. My street has a house with two dead cars parked on the city street. They have been there for over two years. I walk this city daily and see violations everywhere I go. Why are my taxes paying for a nuisance cop?
- ID 6: Improve traffic Flow and streets Roads at busy times. Traffic is getting very bad in areas Have sat at traffic lights for long time. During afternoon, evening time's
- ID 7: Make housing more affordable, but I recognize this isn't in our control.
- ID 8: ---
- ID 9: Never Build another apartment complex!
- ID 10: Work on Shopping! I would love to spend my money here and not have to leave the city to buy what I want or need.
- ID 11: educate and enforce people about their animals nothing is more disgusting than having a child roll in animal droppings.
- ID 12: [unreadable] downtown area.
- ID 13: Encourage UDOT to make a Mapleton off ramp to decrease Springville traffic
- ID 14: I feel strongly that Springville is lowing a lot of revenue to Spanish Fork in the long run. I think it would be so profitable to get a Trader Joe's here- so many people I've spoken to wuld shop there. Same with Dolar Tree, a Taco Time, Burger King, Applebee's; more options would keep residents in Springville to spend their money. I know one person suggesting something won't make it so but I know I'm not the only person who feels this way. There is a lot right with Springville but we are becoming "out of touch" in what is needed to keep our town somewhere people want to come to, not necessarily to live but to "get away" to.
- ID 15: ---
- ID 16: More parks with big play grounds and not just grass
- ID 17: ---

- ID 18: More nice parks on west side
- ID 19: ---
- ID 20: Add more family activities and places for teens to go hang out locally.
- ID 21: Connect walking & biking path on west side of city
- ID 22: Something needs to be done immediately to address affordable housing. I have lived in S. Utah County my whole life and will be priced out in only a few years. No protections for single-income residents. I'm against predatory/gluttonous rent increases (30% increase next year). I make decent money and spend 58% on rent. So incredibly sad and frustrating.
- ID 23: We personally would love to see more dog parks and more recreation opportunities, better use of land and roads, designated crosswalk/police to walk kids by train tracks!!!

  More places to eat late @ night!
- ID 24: Traffic control and read to Spanish Fork and Kelvin Grove.
- ID 25: ---
- ID 26: ---
- ID 27: More parks!
- ID 28: ---
- ID 29: Improve availability of shopping and restaurants—expand enlarge the rec center. It is crowded. It is obviously needed and used. Increase rec options. Update and revitalize downtown.
- ID 30: I love it here I love everting about it it is <u>HOME</u>.
- ID 31: The City could offer a place to build a temple for The Church of Jesus Christ of Latter-day Saints.
- ID 32: Add a dog park & get green waste cans
- ID 33: I wish curbsand gutters and sidewalks (and parking strips where possible) were installed throughout the city. I think people should have the choice to pay for the infustructure improvements in front of their property when improvements are made, or with an additional 10yr rated charge on their utility bills, or when property is sold. The last two options at current interest rates.
- ID 34: Reduce Traffic
- ID 35: Stop building, keep farms and open ground.
- ID 36: ---
- ID 37: ---
- ID 38: ---
- ID 39: Use code enforcement office more

- ID 40: (A) FIX TRAFFIC PROBLEMS ASAP SPECIALLY ON 400 SOUTH BETWEEN 1-15 AND MAIN STREET. 9(B) ATRACT GOOD QUALITY RESTAURANTS AND AMMENITIES.
- ID 41: It's been a great place to live all my life. Longer turn lanes into smiths (both exits) less trees in the center of 4<sup>th</sup> south visibility and water
- ID 42: ARTS, MUSEOM, LIBARY, CITY GOVERNMENT
- ID 43: Bring in some stores and eating places so we don't have to go to Spanish Fork or Provo for everything.
- ID 44: 1) Freeway exit into Mapleton to cut down on 400 S and Main St. Traffic. 2) I have seen a huge increase (in the childen and junior department of the library) of books trying to push political/social agendas. I don't like the idea that I have to screen every picture/junior book so my children don't have to be exposed to political/social issues that they should simply not have to worry about under the age of 12. See margins in survey.
- ID 45: ---
- ID 46: More business downtown & along 4<sup>th</sup> South & good restaurants. Make it inviting to spend money here & not Spanish Fork or Provo (no more apartments).
- ID 47: Make a new exit for mapleton. 4<sup>th</sup> south is a nightmare to drive on. Need to do something with the old allen store and property!
- ID 48: We would love to see more walking trails and better playground facilities. Also, a reduction in electrical payments and better tasting water!
- ID 49: less cars parked on side of the road. Roads aren't wide enough and it turns into one way streets. Cars park too close to stop signs. This is in neighborhoods that I experience this most/ Cleanliness on our main roads would be better. Rec center is offering less and less (slides and diving boards often closed) but we pau the same price for limited activities there.
- ID 50:?
- ID 51: ---
- ID 52: Some of us do not get on the city fb site but would like to have notices put into the envelope which comes with the city's bill. Crack down on people who do not stop for stop signs.
- ID 53: lower taxes- no more new schools!
- ID 54: Traffic on Main Street and 400 South. Traffic is crazy on 400 South.
- ID 55: better shopping places of shopping center
- ID 56: Expand Police Services. Need more police officers.
- ID 57: more commercial development- increase sales tax base
- ID 58: ---

- ID 59: Provide more shopping & dining. Also more entertainment opportunties.
- ID 60: Have a better variety of sit down eating establishments. I don't think we need 3 Mcdonalds. Maybe some higher end restaurants.
- ID 61: -TRIM BACK THE TREES/WEEDS! THERE ARE SEVERAL PLACES WHERE OVERGROWN TREES/WEEDS BLOCK STOP SIGNS, PEDESTRIAN SIGNS + VIEW OF INTERSECTIONS CUT THEM BACK! -ENFORCE WITH FINES THE RESIDENTS ACCUMULATE JUNK ON PORCHES, SIDE YARDS ETC -SLOW DOWN TRAFFIC CANYON RD IS DANGEROUS!
- ID 62: ---
- ID 63: ---
- ID 64: A supermarket on Main St. Between 400 So. and 900 EAST Provo is very much needed.
- ID 65: Enforcement of rules regarding junk cars in front of homes, weed management and keep property tidy.
- ID 66: Preserve more farm land. Improvement of roads (repairs). Revitalize civic center splash pads.
- ID 67: Use the revenue from Jolley's Ranch to improve the roads in the Jolley's Ranch campground; and access to water and power in all spaces at Jolley's Ranch. Recognize that Jolley's Ranch is as important to some of us, as Bartholomew Park is to others.
- ID 68: I miss biking as much as I used to in other places I've lived. Springville needs better bike options & visibility. Continuing the bike path North from Mapleton would be amazing. Adding bike lanes on major roads & designating some smaller streets to be "bike paths" (keeping car traffic but adding signs).
- ID 69: Weed control, reducing junk, and unkept yards
- ID 70: Irrigation water instead of culinary water for yards.
- ID 71: Make it easier for people to use and enjoy their own property.
- ID 72: Be progressive with shopping and restaurants. I go to Spanish Fork for all of that. Let's get a Trader Joe's where Allen's was (400/Main).
- ID 73: Get 4<sup>th</sup> south open up. Traffic is bad. Look at Spanish Fork as a model for the city.
- ID 74: ---
- ID 75: When they revitalize downtown, don't run it into a mini-Provo or mini-Slak Lake. Keep the small town feel avoid an urban feeling.
- ID 76: Springville doesn't have many service opportunities on JustServe.org. If you post them, I know youth that would love to be helpful for short-term service but can't commit to things like youth court.
- ID 76: Slow traffic down.
- ID 77: ---
- ID 78: ---

- ID 79: Consult with residents about building projects. I live in Brookline condos and I HATE the new business put in just South of my home! I was led to believe that it would be a development for senior living.
- ID 80: (1) I see pets (dogs & cats) freely roaming <u>all</u> the time, I would like to see people use leashes and installing fences around their homes. Allowing animals to freely roam is waiting for one to get hit by a car. <u>And</u> my dog was almost attached by one who was off leash. (2) safer cross walks (particularly on center & 400 E), cars will drive even thought when I am in the cross walk & children need to be escorted in the morning. Instill blinking light and have <u>more</u> cross walks.
- ID 81: Make some affordable housing in every wealth, middle-class neighborhood. Mix it up! Allow neighbors to take care of neighbors and be example to each other. Buy a big house in an existing neighborhood and make it into a 4-plex. Make a duplex a little farther down.
- ID 82: Take better care of what it already has before adding more.
- ID 83: Better traffic control during rush times.
- ID 84: Not build apartments (high rise) in and around old Allens! There is plenty of space to the west of the town! That will detract from our city and cause major traffic problems.

  Please do not do that! We do not want to ruin our small town feel and make us like Orem!
- ID 85: Get Spanish Fork cable network in Springville.
- ID 86: ---
- ID 87: get rid of ½ The people
- ID 88: Gid Rid of RCV (Rank Choice Voting) its manipulative One day voting on papers ballots would be [unreadable] ideal Also, Springville is horrid at fixing water leaks, water problems and watering roads by the parks. They want to restrict the publics water but don't fix problems within the city.
- ID 89: Continued evaluation and action.
- ID 90: Make parks easer to get to/find 1 Park is closer to me, and its tiny and has nothing to do. Why called a park? it has a bench or two I guess. Also, there is a huge lot behind my house with a bunch of junk..worst sight in town.
- ID 91: !!! Reduce Mosquitos !!!
- ID 92: maintaining the parks we already have better.
- ID 93: ---
- ID 94: Work with the city to solve the traffic problems on 400 south to the freeway. Crack down on loud and unlicensed ATV's moter cycles, etc. Running up and down the streets.
- ID 95: Clean up properties
- ID 96: Clean up the weed fields around town & west by the railroad

- ID 97: ---
- ID 98: ---
- ID 99: ---
- ID 100: ---
- ID 101: ---
- ID 102: ---
- ID 103: Improve traffic flow on 400 South during rush hour traffic.
- ID 104: Bring in more dining options and family entertainment options.
- ID 105: Main Street: more public art and more pedestrian friendly. There are many easy and lower cost ways to make our main street reflect that we are the "Art City."
- ID 106: Afford able housing
- ID 107: move projects faster. Examples: Allens block and Al Curtis park. We know funds are available and multiple proposals or plans yet NO movement! There are also so many residents with junk and yards that are unmanaged. More could be done to manage the presenation and upkeep of neighborhoods. Youth programs are behind nearby cities. With as much growth as there is in Springville and Mapleton they've got to be more proactive in what is offered and the service provided. Families are passing by Springville to go to Provo for more opportunities.
- ID 108: I like it just as it is.
- ID 109: Improve emergency response with medics/ firefighters
- ID 110: Preserve Wetlands and open spaces
- ID 111: A "real" round about by the high school on canyon rd as well as consider one on center st. & 400 E.
- ID 112: drop rental costs
- ID 113: improve traffic on Main St., Center St., + 400 So
- ID 114: central bulletin board
- ID 115: ---
- ID 116: Improve the loks o access corridors and downtown and improve traffic flows.
- ID 117: Reservation for park use seems to give priority to some individuals; leaving remaining dates for resident general public. Rotary Park restroom facillities were not functioning for a portion of summer. "No refund, no written apology"
- ID 118: Stop allowing development of multi-family complexes (condos, town homes, apartments, etc.

- ID 119: More businesses that cater to families. Restaurants, fun activities, shopping, entertainment. Less large housing developments that detract from the small-town feel. Improvements to traffic flow.
- ID 120: More affordable housing that isn't high-rise apartments
- ID 121: Fix 4<sup>th</sup> South Traffic!!!
- ID 122: Creek maintenance
- ID 123: I haven't really paid attendance to things like this! I'm not home most of the time! And I like where I'm living!
- ID 124: make 3<sup>rd</sup> exit from I-15 to reduce traffic on 400 South probably on 1600 South
- ID 125: REDUCE TRAFFIC ON 400 SOUTH.
- ID 126: Traffic flow on main street at peak times is horrible. It's main thoroughfare for Mapleton residence
- ID 127: Enforce laws requiring people to take care of their yards and not allow people to have in excess more than 4 cars associated with their homes. Parked cars that never or seldom move are eye sores!
- ID 128: No suggestions. Very satisfied with status quo.
- ID 129: Keep a small town city environment. make sure Golf Course gets funding
- ID 130: More dining out areas to eat. More family oriented fun places.
- ID 131: Patrol Center St more. Speeders.
- ID 132: Invest in public projects and increase funding for services such as law enforcement and the library.
- ID 133: I was once followed when running by a man in a truck. There should be some kind of safeguards to protect me when I am alone (patroling cars, extra lighting in secluded areas, etc.) Also, we live in a neighborhood of single-family homes. Since moving in, we have been completely surrounded by apartment complexes. This does not respect what we had when we moved in. A lot zoned to be a park was re-zoned as a complex.
- ID 134: Consider the needs of those with a smaller voice- the disabled, Spanish speakers, seniors, and youth and make a concerted effort to hear their voice and respond to their needs, specifically around affordability and unity within the community.
- ID 135: -Install a traffic light at the corner of 400 S./750 W. -Control Delivery vehicles that park and drive in the wrong + against traffic, -Residential traffic control, espcially city of Springville. Vehicles that park against traffic.
- ID 136: Reduce taxes and the size and scope of city government. I grew up in a city in Calif. Of 90,000. The city's town hall and police station was the size of Springville's old library. Municipal state and federal governments have grown monstrously large since I was a child in the 1950s.

- ID 137: Better downtown shopping oppertunities
- ID 138: Take out the tiny round about on Canyon Road.
- ID 139: As mentioned above life in Springville would be better for us if it weren't for the train making so much noise as it whistles/blows horn as passes by our home, stops, and clangs with huge noise when it starts again, sometimes rattles walls so much that pictures drop off of walls, difficult to hear conversations inside house (and worse outside house), many times awakened in night from train resulting in poor sleep. Poor snow removal in our neighborhood on the west side. It seems that we are the west side of city that sometimes doesn't get the services main part of city does.
- ID 140: More shopping or dine in resturants.
- ID 141: front runner station
- ID 142: Quit Building Condos AKA Apartments. Way to much traffic and crazy driving
- ID 143: ---
- ID 144: Improved traffic flow
- ID 145: Don't grow to large I like the small town feel, and really enjoy the farm field I can see --
- ID 146: Build roadway infrastructure to handle growth! I-15 should bypass Springville/Spanish Fork and connect straight from Provo to Juab County line. The current I-15 section should be for locals and access Hwy 6. There should be belt routes around the city-NOW-before you can't get the land.
- ID 147: I am extremely concerned about our crosswalks. I have seen too many cars speeding through school zones and past ladder crosswalks occupied by children. I need to know my children will be safe walking down 200 E to Cherry Creek. Please increase police presence at major crosswalks before and after school. Please help educate our citizens about the difference between ladder and parallel crosswalks.
- ID 148: Better traffic control on 400 S.
- ID 149: Get more eating establishments, Panda Express, Dairy Queen, [scribble]. Etc.
- ID 150: ---
- ID 151: Reduce traffic from Mapleton on Canyon Road.
- ID 152: (1) don't let people park their camping trailers on the street for <u>a whole summer</u>.

  Blocking the <u>sidewalk</u>, with slide outs out. (2) Have the splash pad open on Sundays. (3) More options for eating out.
- ID 153: None
- ID 154: Reduce traffic
- ID 155: ---
- ID 156: Clean up drugs
- ID 157: Recreative areas.

- ID 158: ---
- ID 159: No more homes, where are you going to grow the food people need? You should look around and wake up, we need land for food. You should stop building.
- ID 160: Improve traffic flow on 4<sup>th</sup> South, Main. Remove new 3 way roundabout on canyon road! A disaster in the making! Repair railroad crossings on 1600 South.
- ID 161: Reduce the traffic of Mapleton residents coming through Springville!
- ID 162: Bring back the Villa and some other nostalgic, iconic "Springville" stores, cafes, the places we all miss, well, at least I do.
- ID 163: Don't over-build! Keep that small town feel Leave open space and farm ground.
- ID 164: Build more restaurants, bowling alley, shopping closer, encourage new building of businesses. Open more recreational facilities and shopping. Allow bigger activities for Art City Days.
- ID 165: More family entertainment- Movies- rollerskating- bowling alley- go cart trackrestaurants downtown. I am not happy about the high density housing going in where Allens used to be. That kind of thing should not be on main street.
- ID 166: Enforce homeowners citations who don't take care of their yards, creating a terrible eyesore for everyone also increasing the weed problems for those of us who try to keep our yards weed-free. Also, don't allow broken-down vehicles, etc. To clutter the front yards.
- ID 167: Increase restaurants Increase small stores
- ID 168: Not so many high density apartments.
- ID 169: More fast food options.
- ID 170: I can't think of anything. The city and city government does a good job over all, and is always trying to improve.
- ID 171: Welcome people who haven't lived in Springville all their lives. Springville is snob city!
- ID 172: Enforce rules about clean yards. I see several houses with permanent moving pods. Seems some rules are not enforced.
- ID 173: not much, doing very well
- ID 174: more shopping choices- freeway exit for Mapleton get traffic off 4<sup>th</sup> S.
- ID 175: The teen community needs activities. There's a lot for little kids to do but not for teens. Also, sidewalks need to be improved. There are too many roads with <u>NO</u> sidewalks. We want to walk to church but our walk is too dangerous.
- ID 176: Better Freeway access to Mapleton. 400 South is a mightmare!!
- ID 177: Build a concensus of what springville should <u>look</u> like and <u>work</u> like. At present, discordant mix of old, new, heavy, commercial/small businesses, vacancies too glaring

- downtown/ sprawl (unslightly and squashed together) toward the northwest- "city vision" NOT clearly evident.
- ID 178: Making older buildings more ADA compliant, work with the state to improve highway congestion by quickly finishing 1600 so freeway access + moving forward on the development of the Allen's block.
- ID 179: The only thing really on my mind right now is the very awkward (and more dangerous than it was before) round about your group put on Canyon Road going up to Canyon at the top of the hill of high schme road. Just nuts.
- ID 180: I would love to see more open land and space. It is all getting developed. I miss the agriculture and farm fields.
- ID 181: figure out what to do w Allen/s block, improve entrance onto hwy 89 from neighborhoods, clean streets at intersections
- ID 182: I am a major supporter of the police, although I have not been impressed with Springville City Police as well as the code enforcer. I have a cousin who lives around the corner and caught someone breaking in and the officers were not professional or calm with us at all. I received 3 parking tickets at my own house within 2 weeks that I disagree with and feel like it was excessive and unnecessary.
- ID 183: Have a more interesting downtown, beautify, more other that would be fun to "window shop". To walk around and enjoy the area.
- ID 184: I am happy with the way it is... a small town, peaceful and quiet neighborhoods.
- ID 185: Improve traffic flow on 400 South west of [unintelligble] st.
- ID 186: The area west of the Park and North of Hobble creek 950 west. Is being used as a garbage dump, homeless camp. I have seen drug users and found used needles in this area on the dirt road. People have dumped their used appliances and couches in the area. Trash is also left all over the place.
- ID 187: Expand youth sports and recreation opportunities. Especially for middle school aged youth.
- ID 188: Limit the growth of Appartments and duplexes. Keep the building limited.
- ID 189: 1. Compete a road from the overpass on I-15 near Spanish Fork to Mapleton all the way to HWY 89 or further East to Main St. 2. Have a 4-plex of Varsity baseball fields on the West side.
- ID 190: Animal Control- Stray Cats, and Barking Dogs. Solution on Enforcement of Cleaner, less cluttered, or unkept Greens (yards)! \*Like to see some "push" by City headers to get going with State Roads for Exit/Entrance to Mapleton. Was promised back when Gene Mangum was MAYOR!
- ID 191: revitalize downtown to include a common plaza so that it can be wheelchair accessible
- ID 192: Get a dollar Store.

ID 193: A little more variety in eating and shopping. ID 194:---ID 195:---ID 196:---ID 197:---ID 198:---ID 199: ---ID 200:---ID 201:---ID 202:---ID 203:---ID 204:---ID 205:---ID 206: ---ID 207:---ID 208: ---ID 209:---ID 210:---ID 211:---ID 212:---ID 213: More quality restaurants (and fast food!) ID 214: More restaurants ID 215: Reduce crime ID 216: Make affordable, Lower taxes ID 217: Traffic ID 218:---ID 219: Don't turn into Spanish Fork!!! ID 220: Control speeding on side streets ID 221: More shopping / restaurants ID 222: Provide sit down restaurants

ID 223: More affordable housing

- ID 224: Revitalize Down town
- ID 225:---
- ID 226: Maintain "Green Space" and friendliness
- ID 227: Improve traffic flow
- ID 228: Forward traffic planning
- ID 229: Provide improvements in unkept neighborhoods
- ID 230: Reduce traffic on Main St. during afternoon / evening hrs.
- ID 231: ---
- ID 232: City owned cable TV service
- ID 233: Enforce City codes
- ID 234: Get the yards cleaned up!!!
- ID 235: Stop building, homes and Apt. Bet better at planting and pulling out trees.
- ID 236: Fix traffic on 4th south
- ID 237: More restaurants
- ID 238: Make it so we don't have to leave to shop
- ID 239: More businesses
- ID 240: Increase single family housing and limit apartments.
- ID 241: More shopping options, and parks, and more public art
- ID 242: More restaurants
- ID 243: Traffic control getting in & out
- ID 244: Reduce amount of homes being built
- ID 245: Reroute traffic from busy residential streets (Canyon road)
- ID 246: More recreational and shopping opportunities
- ID 247: Reject high density housing
- ID 248: Control utility fees and taxes
- ID 249: Seek more restaurants, shopping and businesses
- ID 250: To not grow so fast
- ID 251: More open farm land. Less people
- ID 252: Equal opportunities for youth programs, not just sports.
- ID 253: More open spaces
- ID 254: Lower utilities / taxes

- ID 255: More shopping stores.
- ID 256: Lower taxes
- ID 257: More shopping and restaurants
- ID 258:---
- ID 259: Stop giving priority to church
- ID 260: Fix downtown
- ID 261: Get Mapleton's freeway access complete
- ID 262: More parks and recreation, more walking and bike trails.
- ID 263: Be more proactive in recruiting business to town.
- ID 264: Improve traffic on 4th South.
- ID 265: Traffic is horrible. Daily I witness speeding and horrible driving. People are going to die the kids on E scouters are not even paying attention to road signs. They need to be maintained, pulled over and given tickets.
- ID 266: Help with getting Mapleton traffic off our street. Keeping traffic at a minimum in the Neighborhood.
- ID 267: Stop building multi-family housing units W/no parking. Why do we believe a developer when they say parking isn't necessary and then the streets are congested w/ parked cars and we do it again w/ the horrible idea of multi-family housing for the Allen's lot. Springville is moving in the direction of what I saw happen in California, enough to make me want to move.
- ID 268: A City council that represents accurately the demographics / diversity of Springville.

  Better/more informative entertaining social media. Please try to involve all citizens and engage more than just the old-boy, white, LDS culture. Reach out! More engaged/intouch council and Mayor.
- ID 269: Discounted rates for seniors at golf course. Especially carts.
- ID 270: Collaborate with UDOT to reduce traffic and speeds on 400 S and Main Street, and build a more pedestrian friendly city center.
- ID 271: Revitalize downtown.
- ID 272: Encourage more retail businesses.
- ID 273:---
- ID 274: Less high density housing.
- ID 275:I would love to see more funds allocated to school programs and not have to see them resort to public fund raising to fund activities and programs.
- ID 276: Attract new business and shopping.

- ID 277: It would be great to have more non-water related activities for teens and young children.
- **ID 278: ENFORCE TRAFFIC LAWS!**
- ID 279: General mosquito abatement. More sidewalks. I have to take my kids to/from school because there are not sidewalks the entire way for them to get to school and drivers do not pay attention enough for me to trust they will get there safely.
- ID 280:---
- ID 281: Increase opportunities to shop here and not be forced to shop in Spanish Fork and Provo.
- ID 282: ---
- ID 283: Improve street lights
- ID 284: More dining/shopping
- ID 285: Reduce taxes well its need to reduce homelessness, drugs.
- ID 286:---
- ID 287: Something minor that I have noticed is parents driving holding their young child when leaving elementary school parking lots. I have noticed this multiple times and I think sometimes this area is so naïve with bad things can actually happen and so a lack of caution.
- ID 288: ---
- ID 289: Fix the empty mall downtown Springville what a waste of space! We need some good stores in there! The only clothes shopping place we have is the DI and Walmart. Come on...luckily, Spanish Fork is fairly close. We could use some kind of department store. In the 5 years we have lived here there has been NO CHANGE. It is just a car lot right in the middle of town. Also, the Trolly restaurant has been vacant for far too long a real eye sore! We could use a good restaurant like Chilies or Olive Garden!
- ID 290: Increased diversity in the restaurants and shopping. Better street lighting. More neighborhood parks.
- ID 291: Greater and better variety of restaurants / eating places. Less building of auto supply stores, credit unions.
- ID 292: We need more indoor activities for kids, teens, and families. The Rec Center is great, but there needs to be more choices during the colder months. Arcade, bowling, escape rooms, indoor adventure parks, planetarium, arts & crafts, games zones.
- ID 293: Restaurants (sit down) other than Mexican restaurants.
- ID 294: No more high density housing! Lower property tax so we can afford to live here.

- ID 295: Quit building homes in dangerous/poor areas. I have several people I know that are effected by this. (century neighborhood by west side, some being built near 650 E 400 N; and on 800 E).
- ID 296: FIX THE ALLEN'S PARKING LOT!!! The current flea market status w/ food trucks and vendors is an EMBARRASSMENT!
- ID 297: ENCOURAGE MORE BUSINESS GROWTH, ESPECIALLY TECH AND LIGHT MANUFACTURING
- ID 298: Traffic reduction on 400 S. More pickleball courts. Good Burger Place. Keep focused on good schools/ education/ youth programs
- ID 299: To try and get a couple more retailers to open up in Springville. To Fix the eye sore that is the old Burger King/ Hollywood video/ Allen's Block on Main Street.
- ID 300: FOCUS FUNDING ON KEEPING QUALITY CITY EMPLOYEES + REDUCING TURNOVER-FOCUS THERE FOR A WHILE + QUIT SPREADING FINANCIAL RESOURCES TOO THIN ELSEWHERE, NO NEW PARKS OR YOUTH CENTERS OR WHATEVER FOR A WHILE. BOLSTER WHAT WE ALREADY HAVE, ESPECIALLY CITY EMPLOYEES.
- **ID 301: OFFER MORE SIT DOWN RESTAURANTS**
- ID 302: We need to help the public know how to be more informed and a part of the city and it's needs. It should be easier to know how to request things like water conservation measures and helping Springville get on board. Or to find out city vision goals, what "revitalize downtown means", and issuse city officals see as an issue.
- ID 303: Encourage and support and support small businesses (Also read the Strong Towns book, focus on mixed use zoning and walkable neighborhoods.)
- ID 304: The safety of my family and our possessions is concerning because of the caliber of of people brought here due to drug abuse. We have had things stolen off of our property, and have had many encounters with substance-abusers. I wish that substance- abuse was not so prevalant here in Springville.
- ID 305: Improve the recreatinial parks, Golf course, and develope better sports programs for the youth and adults.
- ID 306: lower utility bills or provide low income housing for our children and grand children
- ID 307: Enforce weed/ obnoxious weed city code ordinances. Stop medium/high density development other than where Frontrunner will hit. Better advertising for city events.
- ID 308: Keep it the same
- ID 309: ENFORCE ANY ORDINANCE HAVING TO DO WITH WEED ABATEMENT, ESPECIALLY ALONG THE CITY SIDEWALKS AND RIGHT OF WAYS. DEVELOP A PLAN TO TOTALLY ERADICATE PUNCTURE WEEDS/ GOAT HEADS. THEY ARE REALLY STARTING TO PROLIFERATE IN MY OWN NEIGHBORHOOD, AND I SEE THEM ALL OVER TOWN!
- ID 310: Work to bring in more retail businesses, especially nice restaraunts + car dealerships.

- ID 311: Build better + plan better roads as new development takes place.
- ID 312: Downtown needs to be revitalized.
- ID 313: I would like more trails & bike paths. I find there are several that end after only a short distance. Ex: trail along hobble creek next to the community south west of the sewer plant. The dry creek trail also only goes a short distance.
- ID 314: More recreation activities for kids. I work all day, but the rec. Center doesn't have activities in the evening for kids.
- ID 315: Make <u>ALL</u> of Main Street presentable, not just the area of Center Street to 200 South. It's a weed, garbage infested street with horrible sidewalks.
- ID 316: ---
- ID 317: Connectivity between people, places, and opportunities. Community engagement [is boxed] is great for people who already care... really poor for people who don't know how to make their voice heard.
- ID 318: Increase recycling + yard waste options (for example, picking up recycling every week and offering homes a yard waste can for pick up) -> would pay extra!
- ID 319: no more high density housing. Control traffic on 400 S, and main St. Traffic lights on major highway near my neighborhood. \* I don't feel safe making left hand turns on highways.
- ID 320: I really wish we had better options to eat out. No more Pizza or McDonalds! We don't need more high density housing. Our traffic especially on 4<sup>th</sup> S. is horrible. There are accidents there all the time! I would like more shopping opportunities. All my shopping is in Spanish Fork.
- ID 321: Improve local shopping and dining options.
- ID 322: Resaurant selection
- ID 323: Grocery store at North end of Springville. A few more eating out options
- ID 324: Provid more shopping like Spanish For has done! We need it! Reduce the traffic on Main St and 400 S. Give Mapleton their own exit! Now!
- ID 325: It would be nice if Springville had more variety in dining options and entertainment.
- ID 326: the traffic on main street during the afternoon, we have too many people living here.
- ID 327: take care of their trees on strip of land in front of homes. We've asked for 4 years to trim your <u>trees</u> but they have not done it.
- ID 328: more social activities for Seniors
- ID 329: Stop the bullying in School's especially Springville Middle School.
- ID 330: Clean up North end of main street—the junky apartments that always seem to have old furniture sitting outside and the shopping center/old gas station area on 1150 N.

- ID 331: -Enforce yard clean up! There are quite a few yards that need help. -Fix the road on 1000 S. It is bad to drive on when vehicles are parked on both sides. -We need more things for teens to do.
- ID 332: ---
- ID 333: Complete sidewalks for safety of children walking/biking to school
- ID 334: conserve water in the parks to make us actually able to go to them. Otherwise they're just a swamp & mosquito swarm
- ID 335: stop electing mayors/council members who seem to bend over backwards to economically scratch each others backs. This is especially evident by current mayors & past mayors rezoning their own properties or associates to the detriment of residents
- ID 336: More encouragement/incentive to business to open or relocate here.
- ID 337: New website for campground (like the old one) hard to search for empty sites we used to go 4 times a year, now none
- ID 338: more shopping choices & restaurants
- ID 339: Revitalize downtown to be unique to "Art City" ie a Performing Arts Center
- ID 340: 400 South going west at 750 West needs a pedestrian crossing for the kids who are running across. The road to the north to get home from school. I've seen this particular boy who always crosses there after school when I am trying to pick up my middle school ager son at SCMS. He is practically dashing across the road and I'm afraid this boy or other kids will get hit by the cars driving over the speed limit at that part. Its right at the corner of 750 West 400 S by Zion's bank. Its also difficult to pull out onto Main St. from 800 S. going toward 400 S. direction or toward Mapleton. Too many cars coming from Mapleton. 800 S. & 200 E. has a school crosswalk with flashing beacons but people drive over 20 mph and don't slow down. I live in the Artistic Circle neighborhood. There is also a lot of semi side dumpers and heavy trucks coming down 800 S. and Main St. which congests traffic even more. Traffic gets very congested on Main Street at the intersections of downtown and people often block the intersection in the downtown area. Crosswalks need to be provided in multiple places. People also speed on N. Main St.
- ID 341: Please try to maintain what we have. Please don't add more businesses. The area by Walmart is so sad now Vape shops, Cannabis, Tattoo, Junky buildings—and this is a first impression of our city when people get off the freeway. How sad. And if they never make it to our main street they'll never know how beautiful, clean, and family focused Springville is. No more big chain/commercial please. We have plenty of restaurants. No more needed. Please don't add lingerie stores, etc. Remember 'It's a Wonderful Life' and the difference the city will become by what businesses you allow in.
- ID 342: I feel we have fallen from Arts City... School marching band was embarassing, we lack so really awesome activities as well. I travel to Payson to participate in a civic chorale. \*I do like the arts ball, 5k run, and such. I have a hope for a Scera type theater here. Also we

- need community in ownership of our homes. 2500 sq ft home on .1 acre... Too much! I started in a modest home of 1400 sq ft that was affordable here in Springville. We don't need land lords hiking rates and poorly managing apartments. In 50 yrs these will be the dregs of Springville.
- ID 343: I am disappointed that the city combined the power board and water board-these utilities require different expertise, plus more citizens can be involved-it is a step backwards-
- ID 344: Traffic- specifically on main street + 400 south. Reducing accidents + traffic flow.
- ID 345: Make main street... or is it center st... the street that goes North-South thru old down town... an attractive <u>fun old-town.</u> Keep clear lights on street trees, down town-year round- a draw take a look at most all the small towns in Colorado old but fun <u>upkept</u> buildings + lights on the trees a fun old town to stroll thru + attracts business small businesses
- ID 346: The <u>city</u> should confine its activities and tax dollars to areas where geographic monopolies are the most efficient mechanisms, E.G. police, fire, streets, public utilities. Leave entertainment, recreation and business to individuals operating in an openmarket environment. This survey contains the implicit bias that if anything gets less than an "extremely good" score, the <u>city</u> should do something about it. Some things (most things) are simply not the business of government
- ID 347: Stop letting businesses open additional locations. We do not need more than one of <u>any</u> restaurant or gas station or drink place. Variety is important.
- ID 348: So I have lived here 31 years and there used to be a lot more things to do bowling, park roche The art city outdoor theater adding more rec activitys we don't even have a movie theater any more I spend a lot more time in Spanish fork for getting food Etc. Because there isn't that much here.
- ID 349: When I drive out by the west fields, I myself constantly remarking, "Where did that come from?" or something similar. The rate of growth without the concommitant expansions of access roads impacts the small-town feeling that made Springville an attractive place. When I used to golf here around 40 years ago, I think there was only one traffic light. NOLO...
- ID 350: Change rule of law that applies to additional RESIDENCE ON PRIVATE PROPERTY... modify height of 2<sup>nd</sup> dwelling no higher than primary dwelling... Do it!! Immediate attention: law need modifying before it becomes a major problem... contact me if you need an example!
- ID 351: It would be great to have someplace closer to shop, eat out, etc. And, I'd like to see traffic improve on 400 S and on Main St. at rush hour, especially. And, I really wish we had a performance venue that wasn't a school or museum.
- ID 352: We love the bike path up the canyon. It is quite bumpy along the canyon road going west from Barthalomew Pond. I'd love a bike access trail to get through Springville. We <a href="love">love</a> Springville!

- ID 353: Appeal to the state legislature to modify property tax codes for retired seniors, so they are not forced to sell their homes due to rising inflation; and therefor property taxes.
- ID 354: Expand work of I-15 to keep traffic flow lower in city, stop allowing huge homes on tiny lots in original Platt, Looks awful & large homes on tiny lots don't look good adjacent to smaller homes bad for looks & especially next door residents
- ID 355: 1. The "Allens" block of empty nothingness is an eyesore. It has become a parking lot for food trucks, firecracker stands, and care sales. 2. The ridiculous "round-about" on canyon road. That road is too small for such a thing & creates more hazard because of the tight turns vehicles must make. Get rid of it! Use stop signs if need be to control traffic. 3. Disregard by police for underage kids using motorized "vehicles" on City Streets. Several times they have pulled out in front of my car because they don't know how to drive, are not old enough to operate a motorized vehicle on City Street. Now with greater use of motorized scooters, bicycles, & ATV use by minors someone is going to be killed! 4. There is total disregard for speed on Canyon Road after the "Pizza Hut" church—especially motor bikes.
- ID 356: Find a way to control traffic on 400 South leading from & to the freeway.
- ID 357: DIVERSITY THE CITY COUNCIL; THEY ARE ALL WHITE MORMON MEN. AT LEAST PUT A WOMAN ON THERE. THE CITY IS MORE DIVERSE THAN PEOPLE THINK, BOTH RACIALLY AND RELIGIOUSLY. BUT EVERYONE THINK SPRINGVILLE IS JUST ALL WHITE + MORMON.
- ID 358: Stop being bullies at the code enforcement, city government, and community/development agencies. It feels they do not want new businesses to succeed here and for those of us trying to follow their process/rules, it's a nightmare. They are very aggressive and we feel targeted.
- ID 359: More biking trails. I either go to SF or Mapleton. I'm not aware of many in Springville other than Hobble Creek. Traffic after school and Rush hour is pretty bad. I'd love more adult focused Library classes, new skills, hobbies, language practice (Spanish)
- ID 360: capitalize on the "Art City" theme. I feel like we do little to make this city stand out as unique offering a living experience different from S.F. or Mapleton.
- ID 361: Reduce crime, drugs, and illegal activity. Also improve sidewalks where there is no sidewalk.
- ID 362: Not have <u>All</u> the stores in the same location so all the traffic has to use the same road to get to anything. Pressure the state to actually build the 1600 on ramp for I15
- ID 363: eliminate the traffice of trucks on 2600 W/ main st Spanish Fork encorage HtoA to take serious their responsibility to Properly maintain the grounds + snow removal. Cannot read the website concerning garbage + recycle days. The print is too small. Also I was to be given what I could put in recycle bin and never received a written copy. Recycle rate is way too high.

- ID 364: Do not make Springville a 15 minute city- We need more open space or parks rather than Housing. Fix the signal lights so that left turns have a green turn arrow- Not yellow. Nobody can get through on a yellow Arrow. Priority is given to straight thru traffic.
- ID 365: I wish the police department were better at enforcing city code for transient camping and problems with their littering- in plain view as well as hidden. Transients are consistently at Khuni Rd and trail by community park, also at 1400 N.
- ID 366: FOR THE MOST PART, YOUR DOING JUST FINE. PROPERTY RIGHTS ARE IMPORTANT. ITS WHAT DISTINGUISH AMERICA FROM THE REST OF THE WORLD. <u>ILLEGAL ALIENS</u> ARE <u>NOT</u> WELCOME! FOLLOW THE LAWS
- ID 367: Stop the speeding, racing on 400 So Main Street weekends Late Evenings ant the noise of cars racing
- ID 368: Do something with the eye sore of the block that Allen's is on. Allow more businesses in. Why do we have everything of the same. Three Mcdonald's, Two taco bells, a ton of pizza place. Why can't we get a good sit down resturant.
- ID 369: For seniors the taxes + irrigation is ridiculous. In this last 20 years, we've been here the irrigation went from 90.00 to 334.00 this year. I feel like we've lost out on <u>a lot</u> of opportunities to have restaurants- I've counted on my own over 120 cars going to Spanish Fork at lunch time. I feel we need just some nice <u>family</u> sit-down options. We have so many pizza places it's <u>crazy</u>. I feel city officials have been so strict on things businesses have backed out. Its really too bad.
- ID 370: MAKE CERTAIN THERE ARE PLENTY OF ACTIVITIES FOR YOUTH AND SENIORS. HELP WITH AFFORDABLE HOUSING FOR THOSE IN NEED. HOUSING IS A BIG PROBLEM IN THIS AREA, I AM SURE MANY FAMILIES STRUGGLE.
- ID 371: We really hate that new roundabout on canyon rd & Houtz Ave. Anything larger than a sedan or small SUV really struggles to get through. I drive an F-150, if I don't turn really wide & slowly, I'll hit cones or the center raised portion.
- ID 372: Please stop building apartments and townhouses. We are exploding with growth and our schools cannot possibly keep up. Stop forcing the farms and fields out just to shove as many people in a tiny place as they can.
- ID 373: Better communication w/ citizens for 1 example, when there will be a rate hike in city utilities or services include a notice w/ city bills. Don't leave it all to social media.
- ID 374: Make something happen at the Allen's site at 400 S & Main! At least, insist the current landowner clean up & maintain the site. Enforce (or make) (Post signs? Patrol? Etc.) ordinances prohibiting parking cars for sale there, etc. This is a "gateway" intersection for our city. Explore ways to nudge the current landowners to do something with the site. Invite one of the local universities to propose land use alternatives, etc!
- ID 375: Reduce traffic back ups on 400 South. Maintain the "art city" vibe & family friendly opportunities.

- ID 376: We need more restaurants and shopping areas desperately. I always have to go to Spanish Fork or Orem.
- ID 377: I think providing another freeway exit would help eliminate traffic pile-up on 400 S. I would love to see an anti-drug program in the junior high & high school.
- ID 378: I would like to see a place for a family can go out to eat that isn't fast Food more healthy and in a range where some low income families can eat and not brake their bank accounts. Some soup restaurants.
- ID 379: 1. Put in shopping centers to bring in more retail 2. less apartments building & more [illegible] to set on freeway and off.
- ID 380: More variety of restaurants, more open space land so I can build a new house within Springville limits.
- ID 381: ---
- ID 382: I would love adult rec. Programs. I've joined pickleball leagues in Spanish Forks with their parks + rec. I haven't seen anything like that in Springville. -- Going through this questionnaire, I feel like I lack a lot of education on these city issues. How do I know more what's going on? More info in newsletter that gets sent w/ my utility bill?
- ID 383: (1) Get businesses in the Allen's building. We could use a Dollar Store Dollar Tree or small eateries (Burger King). (2) Be more responsive to needs -- I.e. when the pickleball courts are full, BUILD MORE. Provide bathrooms and lighting. (3) Make the CRC on PAR to Provo. (4) Encourage a new highway ramp south of 400 South to reduce traffic around 5-6 oclock. (5) Snow removal needs improvement in neighborhoods. It is more dangerous getting from my house to 4<sup>th</sup> South than anywhere else. And the plows pile big drifts in my driveway. (6) Barth. Pond needs real sand --> not dirt & gravel on the beach and more pavilions. (7) Lower taxes!! Use 0-based budgeting. Stop using property values for taxation. (8) Reign in the school district in taxation. (9) Real improvement needs state support. Light rail extension & an on/off ramp at 1600 South would really help in many ways.
- ID 384: –A few new restaurant varieties –Allen's block is an eyesore –Traffic on 4<sup>th</sup> South & Main is obnoxious during rush hour
- ID 385: More and better police that actually do their job and do what a judge put to enforce and better judges and lawyers that enforce the Laws not let drug addict criminals with mental illness get away with crimes and just pay fines until hurt of kill people.
- ID 386: Lower our taxes going to the schools. Make Springville a financially easier place to retire. Taxes are too high. Don't force us to relocate. Taxes are too high on food, gas and property.
- ID 387: Springville's police department have a very poor connection to the community. Do more harm

- ID 388: Buy a baby grand piano for the library-so the community could use it for musical recitals for a nominal fee. Music is part of the arts & having that access would be amazing! I know Sandy City has a room w/ a piano for community recitals.
- ID 389: Better education for teens about drugs/drinking dangers
- ID 390: Reduce vandalism.
- ID 391: Keep/prevent it from becoming another Spanish Fork or Provo, through housing, open space, businesses, etc, but make it accessible to those places through safe biking lanes/trails & buses.
- ID 392: Rental Homes they are Eyesore. They don't care how it looks
- ID 393: I don't know if it's city wide, but our area is plagued with "goathead thorns". I don't know if the city should do anything about it though.
- ID 394: The trains are horrible! I didn't know they would be so loud and frequent. We need a train railroad crossing guard rails on 1600 S. The trains honk because no crossing arms. The trains stop frequently and causes horrendous noise from the cars hitting each other- even in the middle of the night. I call it an earthquake train because it sounds & feels like it.
- ID 395: Encourage more shopping & restaurant diversity. We are sorely lacking in unique high quality experiences and eating options. There's a lot of fast food, credit unions, and staple supply options, but I'd like to see more specialty shops and restaurants.
- ID 396: Planned development: growth of businesses, affordable housing, better <u>water</u> <u>conservation</u> that goes hand-in-hand with this, (why park strips and grass that is unused but watered or weed filled) connected and safe walking and bike paths.
- ID 397: allow more businesses. In talking to business owners, Springville isn't very friendly in the way they allow businesses to come into the city. Many businesses have chosen not to come to Springville.
- ID 398: Build more park's like Spanish Fork & Payson, we are so behind. Baseball & softball parks
- ID 399: Stop building high density housing! The west area of Springville already has too much traffic! Also, library has a lot of inappropriate books. I no longer allow my nine year old to browse the library shelves without an adult. Its very disappointing. We've sent in complaints to no avail.
- ID 400: I live at the north end of 970 E. The cul-de-sac at the end is private property, the owner has tried to shut it off. But the city says it has to remain open. On the end of 970 E there is some illegal at least questionable activity= drugs, alcohol, graffiti, loud music, pumping, dust & a fire hazard. There are no street lights in that area. If the city is going to demand that the area remain open to the public, then I think they should care and maintenance and lighting. We need a dollar store!

- ID 401: SEVERAL HOMES IN MY NEIGHBORHOOD HAVE CHANGED HANDS AND SEVERAL OF THE NEW OWNERS ARE NOT TAKING CARE OF THEIR PROPERTY (ITEM 17F)
- ID 402: Increase the cost of pay to our police department so we can have a force that actually stays here for their career. Seems we are the place where they start out & move on. Our crime needs good officers to tackle them! I know you think the rec. Center was the answer to our recreational needs, but it is so overtly priced that the citizens can't use it!
- ID 403: I would say to stop SUBSIDIZING & building low cost housing, because these "PROJECT-TYPE" accommodations have always bred crime and discontentment. Government ought not to help in their construction. Police Chief Scott was always against taking federal or state money for them--"It is a Bad Deal!"
- ID 404: Traffic flow. Water pressure in the homes. Paint cross walks and stripe the roads.
- ID 405: TELL PEOPLE TO STOP COMING HERE. FIX BAD TRAFFIC LIGHTS AND PROBLEMS.

  REDUCE UTILITY BILLS. WAY TOO HIGH! DON'T ENCOURAGE HIGH RISE BUILDINGS. KEEP SRINGVILLE SMALLER.
- ID 406: ---
- ID 407: 1. Put pressure on Google Fiber constructors to finish the job. It has been a year since buying cables and yet no fiber internet due to some issues with union pacific. My work relies on stable fast internet and they need to finish. 2. Hire more police officers. With growth we will need them more.
- ID 408: Lose the company that repaves our roads. Suggestion: Contact Walmart & see who they use. Their repaved parking lot is smooth! The rough roads <u>after</u> having been resurfaced are really noisy & hard on tires.
- ID 409: More pickleball courts in neighborhood parks 😂
- ID 410: Fix the intersection of Main Street and 4<sup>th</sup> South; provide other routes from the Freeway into town. As one enters Springville from Provo, the view is ugly. If anything needs to be revitalized, it's that area.
- ID 411: I wish Springville would accept more dining options. We have plenty of McDonalds, Pizza Places, and Taco joints. We need more diversity so we are not always eating out in Spanish Fork or Provo.
- ID 412: Bring in more places for Seniors in town—not down in the lower parts, but up here in town, stop the multi-level housing developments... tall buildings with little parking --- which creates storage units because people have no place to store junk which uses up more ground to build on!! And get another interchange for I-15 to rehire the traffic on 400 South.? And the front runners for South Utah County!!
- ID 413: Improve main street. Buy old properties that are for sale and... A. level them or B. give them a make over
- ID 414: Enforce the ordinances
- ID 415: Trafic control. Add Exit/ on ramp to I-15

- ID 416: Better policing + parking area at the end of 970 E that access the Bonneville shore line Trail
- ID 417: Embrace THE ART of LIVING as the city motto.
- ID 418: ANOTHER SIGNAL LIGHT ON 400 S 350 W
- ID 419: There are very few places ot eat or shop we have 3 grocery stors all located on 400 N. As you come into town or leave all you see are used car lots or storage lots Mainstreet looks junky except between cetner and 400 N. out skirts look trashy when I think of eating out or doing any shopping, but groceries I <u>never</u> consider staying in town. A lot of the neighborhoods have houses where they do <u>NOT</u> take care of their property. Lawns are a mass of weeds it makes the whole city look trashy
- ID 420: ? I like it here.
- ID 421: I have solar + struggle with the arrangement to give my solar to the city. I always have to watch my bill to make sure its correct, that ridiculous round about on canyon needs to go.
- ID 422: Traffic is a problem. I hate driving in town most hours of the dat. The round about on Canyon Rd needs to be fixed ASAP. and not put another one like that in.
- ID 423: -Home lot sizes could be bigger. Hate how many homes are crammed into neighborhoods. X -Higher glass wall in hot tub at Clyde rec center so you can hot tub without being splashed. -Keep more farmland.
- ID 424: I would appreciate if Springville made a conscious effort to support diversity. My husband is Hispanic and we speak Spanish at home, but do not often see visibility of other multiracial or multilingual families, events, cultural activities, etc. Similarly, our neighbors often exclude us from activities because we are not part of the same LDS ward (we are Catholic).
- ID 425: I strongly believe the city should follow up on the trashy yards with extreme fire danger resulting, cars parked on city streets, businesses in homes where zoning does not permit, and allowing multiple families to live in homes zoned for one family. Police should maintain speed limits, and also pay attention to road rage.
- ID 426: \*Drug dealers \*Cut down on high density housing \*pay attention to homes that have garbage, WEEDS, broken down vehicles and act on it before it is a huge problem.
- ID 427: More police and fire department. Better shopping stores, restaurants, etc. Slow down on building of new homes.
- ID 428: 1) No hi density housing. Brings Crime. Build a bedroom community. Safe one. Protect the people that live here. Stop the growth. Bigger is not better. No illegals been there done that! 2) Cell phone coverage in the River Bottom
- ID 429: Living here this long so far- They done a good job. On a lot of improvements- dealing with the growth. Overall- it's been good living here.

- ID 430: another I-15 exit on 1600 South to help with trafic on 4<sup>th</sup> South. Thank You for the opportunity
- ID 431: GET RID OF CERTAIN NASTY COPS LIKE SGT. HALLADAY. ELIMINATE ALL BILL BOARDS-ESPECIALLY LAWYER BILLBOARDS (INVASIVE, DISTRACTING, UNSIGHTLY + DANGEROUS) ELIMINATE CERTAIN CITY PLANNING + ZONING EMPLOYEES WHO CAUSE UNNECESSARY DELAYS + EXPENSES AND DONT COOPERATE. ADD PARKS + TRAILS WEST OF FREEWAY TOWARD PALMYRA REDUCE SEMI TRAFFIC + PARKING ON WEST SIDE OF FREEWAY.
- ID 432: 1) Concider UTA Service further East (currently Bus service Runs on 4<sup>th</sup> East). 2) On-line library services should link Statewide!
- ID 433: More restaurants + public transportation access
- ID 434: I believe I am a responsible citizen & I don't want more policies or laws. We as citizens need to be responsible for what we own NOT have City fine or warn us for someone elses standards. Have respect for each citizen. Everyone is different & deserves to be treated with Love.
- ID 435: Have an indoor cultural arts center close to town, plays, programs, etc. <u>Preforming Arts Center!</u>
- ID 436: Improve downtown & old neighborhood & get the trains to stop honking so much!!
- ID 437: Put a cap on high-density housing projects. Our city lacks the infrastructure to support it.
- ID 438: I see lots of homeless people & drug addicts around main street. I would like to see less of that. The traffic near walmart is ridiculous.
- ID 439: Downtown is unfortunate. If some family cannot get their act together to update the main shopping area downtown, Springville should force the issue. I am not a huge fan of Spanish Fork, but in the last 10 years, their development outshines Springville on almost every level-disappointing.
- ID 440: The insane speeding problem on Residential Roads. Lower utility & taxes by allowing more business.
- ID 441: Clean up main street.
- ID 442: DO NOT PUT 3 story high density housing or buildings here. It totally detracts from our beautiful city. That awful new construction near our Rec Center as an example of poor use of the area- also that Ugly Box Car Mall- curious how that ever passed near Walmart. Let's beautify our city. Low-income housing tastefully done please! Plan carefully for new developments- DON'T OVERCROWD- Limit new developments!
- ID 443: The city doesn't work hard enough to attract big businesses, shops, restaurants. The city doesn't encourage citizens to have their property clean and in good repair. Our neighborhood has a problem with people w/ multiple cars parking on the street.

- ID 445: Enforce parking down in neighborhoods. People can get away with parking in front of fire hydrants, blocking sidewalks, taking up space with commercial traffics & equipment, etc.
- ID 446: 1. Enforcing the laws and rule of yard and weed control on private property & streets. 2. Taking better care of school walkways for safety. 3. Trimming treets that hand over in the streets. 4. Bring in some better restaurants for taking families out to eat. (ex. Olive Graden, Sizzlers, Chuck o Rama).
- ID 447: Provide some more affordable housing and encouraging a food pantry for assistance to those in need. Upkeep areas with weeds, disrepair, or poor roads, etc.
- ID 448: -Traffic improvement –downtown upkeep & improvement –old Allen's grocery -> Target!
- ID 449: -More patrolling in neighborhoods to enforce speed limit. -Better parks for kids that include bathrooms and [unreadable text] located right next to busy streets and [unreadable text] ponds/ large bodies of water [unreadable text].
- ID 450: --
- ID 451: Traffic- specifically speeding- and that dumb new small round about by the high school-people run stop signs all the time. I live by a school-everyone runs the stop signs & goes too fast- just waiting for a tragedy to happen, like by the high school.
- ID 452: Offer incentives to homeowners who are looking at purchasing homes that have a lot of work to be done- esp. Ektenor yards. Even if it is free dump passes, or help loading & hauling away.
- ID 453: The traffic is a real problem down town with all the people building in Mapleton and having to set off at our 400 South. What is happening with the old store- Allen's parking lots?
- ID 454: Reduce/central traffic on 400 South from I-15 to Canyon Rd. We're concerned about extra traffic with the opening of the new high school. Maintain weight avenue as a quiet, residential lane.
- ID 455: I would like it if it were easier for disabled and ederly to easily get rides. to get Mapleton an off ramp of its own
- ID 456: traffic going to Mapleton is Terrible! We need an exit and road dedicated to that. This is a <u>HUGE</u> problem that effects all Springville residents.
- ID 457: Improve downtown.
- ID 458: all the traffic pouring in on 4<sup>th</sup> South (lots trying to get to Mapleton) make me want to stay off that road. Too many businesses of 4<sup>th</sup> South. Down Town needs more businesses That Allen's lot needs to be a bowling alley and ice cream place like "Yummy's" was on main everyone liked it!

- ID 459: I think having people keep up their yards. When you drive through a town + see kept up places it so warms your heart. Springville City is a special place to life. Thanks for all you do...
- ID 460: Spruce up main street visually Have more dining choices. Clean up Walmart parking Lot.
- ID 461: More bike trails, beautify the city leave wetlands alone
- ID 462: We would love more restaurants and places to shop! Also, this is probably not related to the city of Springville, but we need more of a response from Fish and Game property. Our backyard is being taken over by overgrown trees on the fish and game property side, but fish and game will not come take care of it. We will get in trouble if we go on their property to fix the problem.
- ID 463: Transparency from police dept to city council @ crime rate. Have a police chief with actual Law enforcement experience!
- ID 464: Fix railroad xings
- ID 465: Any action the city could do to promote pedestrian safety + access to all areas of the city would be appreciated. As a frequent pedestrian and would-be cyclist, I don't feel very safe and feel little respect from motorists.
- ID 466: Improve existing city parks. For example, Childs Park has nothing for toddlers and no normal swings. Its use is relatively limited because of this.
- ID 467: Make downtown Springville more consumer friendly, support businesses who want to move here. Improve the appearance of 4<sup>th</sup> south + main it looks abandoned not a good image coming into the city from I-15
- ID 468: Limit the amount and size of apartment complexes.
- ID 469: –Bring better food and business-no more Mcdonalds/Tacobell/pizza/banks/car shops Also no more roundabouts. Only stop lights.
- ID 470: –Make the water taste better –More variety of eating places
- ID 471: <u>No more:</u> car parts stores, car lots, <u>BANKS</u>, Pizza stores. We have <u>3 McDonalds</u>, but <u>NO</u> really good sitdown restaurants!
- ID 472: Add a safer way to get across highway 89 south of 400 S. With Spanish Fork offering more stores and services, to get from my neighborhood to Spanish Fork is either inconvenient or dangerous.
- ID 473: Keep it small. Only thing needed is more restaurants.
- ID 474: ---
- ID 475: Get a different fire chief and police chief. Put a roundabout at 400 East and Center to slow traffic, stop accidents from people running the stop signs and ease the back up of 3 blocks during school drop off and pick up.

- ID 476: Stop high density housing developments and a light at the intersection of Evergreen and Highway 51, or at least a designated right turn only lane Because traffic backs up due to people turning left onto Highway from Evergreen. It's a dangerous intersection.
- ID 477: OUR PARKS ARE TERRIBLE, ALL OVERFLOW PROPERTIES IN NEIGHBORHOODS ARE FULL OF WEEDS AND VERY UNAPPEALING. THEY ALSO FLOOD AND CREATE A DROWNING HAZARD IN OUR NEIGHBORHOOD. THESE NEED TO BE FIXED. AND THE TRAIN IS SO LOUD IT SHAKES OUR HOUSE TO THE POINT IM CONCERNED OF THE HOME STRUCTURAL INTEGRITY
- ID 478: I would love to see more parks and an intergrated trail system, especially trail near the creek/ lake. We have a lot of natural beautyf, but other than up the canyon (which we love), it's not very accessible, just a few short sections of trail (like the gem by the high school). We leave town to use the Mapleton, Spanish Fork River & Provo river trails. I would also love to see something like Spanish Fork's Adventure Heights Park (wouldn't need to be as big + fancy, but the unique & inclusive aspects are wonderful).
- ID 479: I would like to ese more thought and effort put into preserving Springville's history by taking better care of the building which houses the Springville Pioneer Museum.
- ID 480: fix the roads, Help the Flow of traffic, Weed control and garbage control.
- ID 481: Quit over taxing especially those like myself that don't and never had children increase of property tax is rediculus to improve water sewer or electric.
- ID 482: Traffic control on busy residental areas.
- ID 483: Improved cost of housing by increasing low to Medium income housing, more high paying job opportunities, traffic flow and control (widening 400 S., lights or stop signs on 1600 S.
- ID 484: Clean up, renovate downtown area. As new developments go in require developers to include parks.
- ID 485: Additional activities for youth outside of sports. More walking paths
- ID 486: I absolutely hate the sewer plant right behind my home and some days it makes me ill my house always smells bad, I would want some things to help change this. If anything can.
- ID 487: Slow down the growth, but it's too late. It has to stop sometime, we are getting close to being out of room to build.
- ID 488: 3) Too much WW Clyde influence 2) Too many homes and lots have junk, weeds and are not well maintained 1) Main street, center street and 400 S. congestion is excessive
- ID 489: Transparency in city government! And realy seems like the few families that are in control have their own agendas. I find dealing with the "city" on most matters to be quite stressful. Most of the employees @ the city building are not people oriented and sadly that has created a reputation. Main Street is a modge podge! Allens corner ® I

- think its shameful that the museum is not better utilized by the community. A digital reader board by city center of events would be great!
- ID 490: Not Putting up so many Apartment complexes.
- ID 491: -<u>Please</u> start building the mixed use buildings on the Allen's Block –I would love to have our bike trails connect to the trail system in S.F and Provo. Maybe add a bike lane up the right fork?
- ID 492: Improve water, decrease mercury & aluminum
  ID 493: Lower all TAxes. STOP Clyde Center taxes. BoaTs Full. STOP encouraging growth.
  Take away 2 laws for every new law enacted. Your reimbursement rates on solar are
  Terrible. Hence I haven't got solar. Be citizen friendly not enriching power company.
  Lower golf fees for locals + seniors. Make more things voluntary not mandatory. Smaller govt. More Liberty + Freedom.

ID 493: ---

- ID 494: Something that I get so upset about is that I heard Springville turned down the opportunity to get a Costco. Therefore, Spanish Fork built it, and look at all the awesome stores that have gone up around it. I absolutely hate all the credit unions, duplicate auto zones, pizza places, soda Delicious. Why can't we have a variety of good, quality commercial stores. I don't use Springville for my shopping. I either travel North or South. Kinda sad! I hate the rock-chipping that Springville does on roads!! Allen's Parking lot is an eyesore. North Main St. Looks dumpy.
- ID 495: FIRST, YOU SHOULDN'T HAVE SOLD TEH RIVOLI TO THOSE PEOPLE, THEY HAVE NO IDEA WHAT THEY'RE DOING WITH IT. BUT, YOU REALLY NEED TO ATTRACT MORE DOWNTOWN BUSINESSES AND BREATH SOME LIFE INTO IT. LOOK AT WHAT PROVO DID TO THEIR DOWNTOWN.
- ID 496: Improve traffic flow into and out of main thoroughfares, control traffic flow and speed in neighborhoods. Better zoning policies, homes are too close to industrial and businesses.
- ID 497: Decrease the taxes/fees (make it cheaper to live here).
- ID 498: Replace the public works director and the city manager. In my opinion it is a travesty what they have done to our city over the years!!!
- ID 499: I would have more community events because if you don't belong to the local church it's hard to feel connected to the local community.
- ID 500: It would be nice to have better mountain biking, especially if it could connect to other trail systems.
- ID 501: help limit aircraft overflight, do NOT expand Spanish Fork airport
- ID 502: lower cost of living. not [illegible- see? Use?] judgmental

- ID 503: –Less car lots and increase commercial offerings! Presently, do more shopping in Spanish Fork –Redevelop Allen's property-eye sore when entering main street –Enhance "Art City"-should be unique w/ cultural, theater, galleries, sculpture, etc.
- ID 504: –Traffic Flow –Trains stopping traffic for long periods of time (maybe its mostly Spanish Fork) –Neighborhoods with cars parking on both sides of the street so there is only room for one car to pass at a time. Hard to see if children are present in road.
- ID 505: CREATE A PARKWAY FROM HWY 89 NORTHBOUND FROM MAPLETON THAT FLOWS TO 1600 S. TO AND FROM I-15 SO THE MAPLETON TRAFFIC DOESN'T CONSTANTLY FLOW THROUGH DOWNTOWN SPRINGVILLE TO AND FROM THE 400 S. I-15 EXIT. HELP PUSH FOR A MAPLETON EXIT ONTO I-15 NORTHBOUND AND SOUTHBOUND BUT EVENTUALLY ALLOWING MAPLETON TRAFFIC TO FLOW ON AND OFF OF I-15 FROM THE NORTH AND THE SOUTH. BUILD A RAMP OVER 1600 S. TRAINS WITH VIA DUCT!
- ID 506: ---
- ID 507: Do not allow anything modern/high density to be built on the corner of 400S Main (Allen's). This corner should complement our city. Something architecturally beautiful, congruent to the rest of historical main street. A structure that won't look dated in 20-50 years.
- ID 508: Fire the animal control officers immediately. I have filed numerous complaints about my neighbors (5) yes FIVE BARKING NON-STOP DOGS!!! When are we going to address these 5 barking 24/7 dogs?? Not only have I called and filed online complaints, so have my neighbors. WHEN ARE WE GOING TO SEE THEM HAULED AWAY?
- ID 509: Bring in new businesses so you can lower property taxes.
- ID 510: Keep it that way! (arrow) Please keep Springville small! No high-density housing- no more businesses! Please help relieve traffic by giving Mapleton another way to get into Mapleton. Find ways to relieve traffic on 4<sup>th</sup> South! Traffic has been bad with the JR. High near us and High School. Please help keep Springville that little oasis from all busy, conjested cities all around.
- ID 511: Better is hard because we are already so good! \* Focus on staying ahead of crime and civil unrest that grows as law and order is politically avoided by politicians. \* Make city employees friendlier towards citizens. Letters to the Mayor, inquiries at city offices. They seem so protective as "gate keepers".
- ID 512: Overall, Springville is a great place to live and raise a family!
- ID 513: I feel Springville is a very good place to love. I am concerned more is not being done about the old Allen's store. It is an eyesore. I am also concerned about the flow of traffic. As Mapleton & Springville grow, so does the traffic problem.
- ID 514: Allow public access to existing shooting range at mouth of canyon or obtain land for shooting & archery range.
- ID 515: We need to do something about traffic on and around 1600 S. It isn't very safe. I know said 1 thing, but after that, it's recycling more.

- ID 516: Slow down high density construction. Add freeway on ramp to reduce traffic on 400 S. Close train track and make it a walking path.
- ID 517: -Family rec center passes being more affordable -Youth sports programs having more options. Like, not just one sport in certain seasons. Baseball being one for our particular family. Our 4 year old missed the deadline by 2 days and they wouldn't let him play.
- ID 518: \*Springville unfortunately doubles as an access point for Mapleton to the freeway.

  Traffic through the 'veins' of the city is getting worse, so I hope there are plans to address this. \*Nobody with a job can visit the Art Museum because of the lousy hours!

  After writing, this I checked out and see that it is now open until 8pm some days and I feel a bit foolish. Still, more consistency would be nice.
- ID 519: Noise reduction from light installed on highway between Springville & Mapleton. 1600 South cannot get out on highway easily with light ½ block away. Need noise reduction fence from 1600 S + South 1-2 blocks.
- ID 520: Develop/attract more retail & dining opportunities. I'd like to keep the tax revenue generated from these establishments in our town.
- ID 521: Design a much better way to safely move traffic in & out of this special place. If you build, expand, you are not doing your job unless are also have traffic around, not through Springville!!!
- ID 522: We have had massive growth the last couple decades which brings youth that need community opportunities. There is not much for them to do and the sports programs and the sports options were the only ones mentioned in the survey. We need to be inclusive & creative. We also need to bring in retail to give youth the opportunity to work. There are so few jobs for them. They need purpose.
- ID 523: Is possible to something about the loud, noisy vehicles speeding down the street!

  Sometimes we can't hear someone talking when these vehicles go by & our doors & windows are closed. When outside, even yelling, we still can't hear when this happens or when there are so many vehicles going by we can't hear.
- ID 524: More dining & shopping options.
- ID 525: Provide more city parks in the west part of town, improve communication between city & residents, provide more green space.
- ID 526: Springville needs a "noise ordinance" for the residential zones, one that has stiff penalties for repeat offenders. Several times a day we are subjected to very loud cars/trucks/ motorcycles that are extremely loud. Often these vehicles race up and down 400 East, repeatedly revving their engines as if to make sure everyone can hear them. This is very distracting, particularly in the evening hours, often sounding like they are inside the house.
- ID 527: 1. Water retention basin on 400 South and 1800 East need trees planted in the parking strip on the north and east side. 2. Please <u>limit high-density housing</u> in areas within walking distance of public transportation.

ID 528: We'd love to buy a home, but it seems there are no affordable homes on the market. Would also love more walking/biking trails around the city & a frontrunner station.
ID 529:
ID 530:
ID 531:
ID 532:
ID 533:
ID 534:
ID 535:
ID 536:
ID 537:
ID 538:
ID 539:
ID 540:
ID 541:
ID 542:
ID 543:
ID 544:
ID 545:
ID 546:
ID 547:
ID 548:
ID 549:
ID 550:
ID 551:
ID 552:
ID 553:
ID 554:
ID 555:
ID 556:
ID 557:

ID 558: ---ID 559: ---ID 560: ---ID 561:---ID 562:---ID 563: ---ID 564:---ID 565: ---ID 566:---ID 567: ---ID 568: ---ID 569: ---ID 570:---ID 571:---ID 572: ---ID 573:---ID 574:---**ID 575: Lower Taxes** ID 576: ---ID 577: Fater internet – Although with google fiber coming to the city, that is being remedied. ID 578:---ID 579: Improve traffic ID 580: Improve transportation. ID 581:---ID 582: Clean up Main Street; more businesses. ID 583: More stores & restaurants ID 584: More information about city council actions ID 585: Take care of the traffic quantity and speeding ID 586: Link residential and commercial expansions ID 587: Upgrade infrastructure.

ID 588: Get a Mapleton exit, take traffic off 4th & Main.

- ID 589: More information on things planned for city
- ID 590: No more apartment complexes.
- ID 591: ---
- ID 592: Revitalize downtown
- ID 593: More than one ambulance
- ID 594: Revitalize downtown
- ID 595: Nothing major. It is a great place! 😂
- ID 596: Encourage more restaurants and shopping
- ID 597: Not sure
- ID 598: Make compliance office issue citations for people that are hording junk and not complying with city code. [Address redacted]. Tire of chickens running free, barking dogs, also people peeling in the gravel on the side of the street that should be paved, at city's cost not homeowner. Construction equipment stored and used in residential neighborhood. Build a round about on 900 S & 8th east open 8th east up again!
- ID 599: Night time activities.
- ID 600: Provide more areas/activities for the youth.
- ID 601: Limit high density housing.
- ID 602:---
- ID 603: Improve traffic flow
- ID 604: See Q14.
- ID 605: ---
- ID 606: Like how it is now.
- ID 607: ---
- ID 608:---
- ID 609: Speed bumps on 400 west, sweep gutters; enforce speed limits.
- ID 610: Improve the appearance of the North and South entrances to the City.
- ID 611: More places to eat out.
- ID 612: Front runner station
- ID 613: Same [Q35: Only moved here this year]
- ID 614: Longer bike paths
- ID 615: Control noisy cars and trucks driving through town.
- ID 616: Fewer people

- ID 617: Reduce traffic flow during commute times downtown
- ID 618: Sidewalks close to elementary schools. (ex. Westside)
- ID 619: Find a way to reduce the train whistles.
- ID 620: Main Street
- ID 621: Build a shopping center or mall
- ID 622: El trafico veicular empieza a ser un problema.
- ID 623: More recreation for teens; movies; bowling, etc.
- ID 624: Free recycling pick up
- ID 625: Better parks!
- ID 626: More trails for bikes and walking.
- ID 627: More basic shopping opportunities.
- ID 628: Fix downtown.
- ID 629: Have better quality businesses.
- ID 630: Control Hobble Creek
- ID 631: Raised crosswalks, protected crosswalks.
- ID 632: Promote renewable energy
- ID 633: More options for dining, entertainment (movies, plays, etc.). Better water. Reduce traffic somehow. Not 3 Mcdonalds!
- ID 634: More shopping and restaurant choices.
- ID 635: No Condo's. Keep single family homes.
- ID 636: ---
- ID 637: ---
- ID 638: Good restaurants (no Mexican food); Department stores.
- ID 639: Less Mapleton traffic
- ID 640: Clean up blighted property
- ID 641: Improve traffic on main roads.
- ID 642: Bring in a dollar store.
- ID 643: To many people using the 4th south exit into Springville.
- ID 644: More business
- ID 645: Keep it small not more growth.
- ID 646: More businesses

- ID 647: Reduce traffic on main roads.
- ID 648: More community events. More bus routes. More bike friendly lanes.
- ID 649: Get rid of Mapleton Traffic
- ID 650: Work on revitalization of the empty stores downtown
- ID 651: Traffic flow on Springville Main Street. Wont go on it after 5:00 pm. Dog control barking animal.
- ID 652: Bring in more businesses that aren't already here.
- ID 653: Noise restriction on Rec. Vehicles on City streets. Embrace our identity as the art city in many ways.
- ID 654: The parks are the poorest in the valley. Freeway exit for Mapleton.
- ID 655: Traffic flow
- ID 656: Traffic down 4th south from freeway to Jr. high. Main street traffic.
- ID 657:---
- ID 658: Continue improvements on Rec. facilities.
- ID 659: Improve infrastructure before building more houses and businesses.
- ID 660: More retail shops less multi family dwellings. More upscale neighborhoods.
- ID 661: More commercial to improve tax base.
- ID 662:---
- ID 663: Put a traffic light at 550 West and 400 South.
- ID 664: More options for dining. We usually go out of Springville for food as there are more options!
- ID 665: Have groomed cross country sky trails at Hobble creek parks and golf course.
- ID 666: Fix sidewalks in older pars of town.
- ID 667: Provide more dining/entertainment options.
- ID 668: Better shopping.
- ID 669: Keep the small town feel. Don't let lots of businesses in. Spanish Fork and Provo are super close for all shopping & dining needs.
- ID 670: Better walking & bike paths!
- ID 671: Traffic safety
- ID 672: ---
- ID 673: Quit building apartments!
- ID 674: Decrease traffic, add a Mapleton exit from 15, make people clear up their yards.

- ID 675: Increase safety of the intersection of 800 S and Mina street. Also, rush hour traffic on 400 S coming over the hills is dangerous.
- ID 676: Control Growth. Get Mapleton's traffic off of main st.
- ID 677: Lower taxes—sales, property, etc.
- ID 678: Restaurants and other shopping, not grocery.
- ID 679: Improve traffic
- ID 680: Clean up the Allens block
- ID 681: Improve 400 & Main st block.
- ID 682: Follow Spanish Form or Orem City model.
- ID 683: Listen to residents
- ID 684: Not sure?
- ID 685: Don't build any more housing
- ID 686: Peaceful
- ID 687:---
- ID 688: Improve traffic, spend taxes wisely, reduce development of high cost housing.
- ID 689: More dining & shopping options. \*Replace condemned buildings with new buildings.
- ID 690: Make certain that public safety is a very high priority.
- ID 691: Clean up downtown, make it less scary.
- ID 692: Encourage more restaurants.
- ID 693: More fire engines.
- ID 694: Traffic along 400. Access at 1750W. is a nightmare.
- ID 695: ---
- ID 696: ---
- ID 697: Provide more shopping and dining.
- ID 698:I wish people took more pride in the care of their lawns and yards. I ride my bike around town and I'm sad at how people don't seem to care about where they live
- ID 699: ---
- ID 700: Revitalize downtown, especially the old Allen's store, but let commercial growth take place in Spanish Fork.
- ID 701: Bike access throughout neighborhoods, including curb cuts to make stroller and wheel chill access easier, and trimming vegetation back at intersections to improve visibility.
- ID 702: Have more affordable housing!!

- ID 703: Prices of houses to be 1/3 of their current prices, so families could afford to buy a home and pay it off during their lifetime in Springville.
- ID 704: Live right between Hwy 89 and Hwy 51. I wish there were better ways to walk across each of these roads. Our elementary school is across HWY 89 and so is our church. I would love our kids to be able to walk safely to school. A "sky walk" over Hwy 89 would be amazing! Also, a safe way to walk along Evergreen Rd. There is no shoulder or sidewalk along parts of this road which makes it vey unsafe for pedestrians. I would love to see improvements there. Ans a safe way to cross HWY 51 near the UTA bus stop /evergreen rd.
- ID 705: Protect! It's really concerns to me how irresponsible Utah cities are developing. I am really concern that in the three years I have lived here how many fields are gone & now developed with no thought except profit. Communities should be built for the people who live their and not to maximize developer profits. We should protect the amount of traffic that fills our roads, the class sizes of our schools, the open spaces that increase the enjoyment. I feel if it is not done right Springville will be crammed with houses and our facilities and experiences stresses with overcrowding.
- ID 706:I hear from TONS of people that the city is one of the hardest/difficult/pain in the ass cities to work with to build projects in. There are people in the city that need to move on. Quit caring about shutter shade colors. Let people choose what they want. Don't let planers/zoners dictate so much.
- ID 707: Having a vision for generations to come is important for the city to develop and present. It's important for Springville to value its citizens and to provide services AND activities that unify all ages of citizens so that stronger interactions happen amongst themselves. Maintaining & improving the quality of living needs to be an ongoing priority.
- ID 708: We're very interested in reducing ca dependency and making our downtown more walkable (more like Provo, less like Spanish Fork). We would like you to support/expedite Frontrunner expansion and improve bike trails/bike access.
- ID 709: Add some restaurants. Not sure why only Spanish Fork is getting them.
- ID 710: Finish the 1200 W project, including the bike commuter lanes to Provo.
- ID 711: Give incentives to new retail.
- ID 712: Lower property taxes.
- ID 713: Have a little better food options.
- ID 714: Improve walking paths in newer residential areas near freeway.
- ID 715: No more building.
- ID 716: Water needs to not taste like chlorine. Utilities seem high as well.
- ID 717: Clean the weeks in the city parks and properties before issuing citations to homeowners!

- ID 718: Do Not want low income housing lowers values of city. DO NOT want Springville to become a ghetto!
- ID 719: School safety. Improve the school environments K-12.
- ID 720: Update neighborhood parks or build new parks. Bring more dining options.
- ID 721: Reduce traffic congestion on Main Streets.
- ID 722: Freeway exit for Mapleton. Better use of commercial—no more banks, auto parts.
- ID 723: Those answering the phones in the city offices and police station need to be more pleasant.
- ID 724: More walking / biking trails. More public transportation, more easily accessed.
- ID 725: Walkable options for kids (curbs, sidewalks, crosswalks, etc.)
- ID 726: Be completely clear and transparent on costs of running each department including why each fee is being increased and the new money will actually pay for.
- ID 727: Place more focus on residential quality of life and less on development.
- ID 728: More eating places—Zupas—Roxberry—sizzler.
- ID 729: Continue doing what they are doing its working.
- ID 730: Bring in more eating places. Right now Spanish Fork & Provo get the tax dollars that should be spent here in Springville.
- ID 731: Traffic issues are common and sometimes dangerous to pedestrians.
- ID 732: Traffic Flow.
- ID 733: Better Animal Control and people who have barking dogs and will not control them.
- ID 734: Traffic control & cars parked on the street all year long in Front if our home!!
- ID 735: More traffic control it's getting too busy on major streets. More police patrols on Canyon Road, too many people who speed. Lower city taxes.
- ID 736: Having better stores to shop, more restaurants instead of pizza, taco places. Nice sit down restaurants, movie theaters.
- ID 737: Increase connectivity and access to pedestrian and bicycle facilities. Adopt and implement active transportation master plan priorities ASAP!
- ID 738: Stop building so many houses and destroying our lands. In the time I have lived here I have seen growth that is unsustainable.
- ID 739: Establish more low-income housing options for both younger and older people to be able to have right-sized and right-priced housing options.
- ID 740: Quite trying to control everything. Only ticket or punish people that do stupid things not the reasonable ones. Parking a trailer on the street in a place that doesn't interfere with anyone shouldn't be a crime.

- ID 741: Allow new businesses—everyone goes to Spanish Fork to shop.
- ID 742: Quit building more housing. Have a \$ store. Lower property tax.
- ID 743: Keep it small.
- ID 744: Reduce traffic.
- ID 745: Fix the traffic on 4th south.
- ID 746: More food options.
- ID 747:---
- ID 748: Better public transportation.
- ID 749: Better traffic control on the south end of town
- ID 750: Provide water & sewer to my residence.
- ID 751: Reduce traffic on 400 south.
- ID 752: Incentivise home renovations by giving forgivable grants to those that buy old homes.
- ID 753: Keep high density housing out. Keep that small town feel while making the lives of those that live here easier not more complicated like a bigger city.
- ID 754: ---
- ID 755: NOT HAVE 3 MCDONALDS!!!!!!!! NOT HAVE 2 TACO BELLS!!! NOT HAVE 2

  SODALICIOUS'S!!!! GET MORE SELECTION OF FOOD PLACES AND SHOPPING SO WE

  DONT HAVE TO TRAVEL TO SPANISH FORK!!!! SPANISH FORK IS EVEN WORSE WITH

  CONGESTION!!!!!
- ID 756: reduce traffic on 4th south
- ID 757: Better speed enforcement on old south main people are constantly speeding plus the dirt bikes and UTVs and ATVs that race each other
- ID 758: Work to decrease car dependence.
- ID 759: Keep it feeling like a small town
- ID 760: Put in Trader Joe's where Allen's used to be!
- ID 761: Traffic on 4th south/how busy everything is.
- ID 762: Improve the quality of sidewalks.
- ID 763: Bring in more food options, especially non-chains.
- ID 764: Support performing arts by building a real theater, or at least by making the Rivoli usable.
- ID 765:I wish there were more indoor options for families for entertainment--like a skating center or a cheap movie theater.
- ID 766: more open space/parks

- ID 767: Better traffic control
- ID 768: Unsure
- ID 769: Increase restaurants and eating places rather than credit unions
- ID 770: Less development of high density housing and congestion.
- ID 771: Make it more attractive. We moved in during the winter time and did not realize no one in our area took care of their yards. No one cares. No one enforces it. We moved from and much smaller home, much less expensive but in a great neighborhood to a bigger, more expensive home, but in a trashy neighborhood. We can't ride our bikes anywhere because the puncture weeds are so bad we can't make it 2 houses before we have flat tires. I could never in good conscience recommend Springville to anyone I know and like to associate with. I leave the area to shop, meet friends, etc. I don't really even have friends in Springville. But we can't move because...house prices and interest rates. My husband's work flew in some people from out of state and they said they felt like they had gone back in time 30 years. That about sums it up.
- ID 772: We recently had the city arborist come and he was very new and didn't seem to have a lot of help. Springville has a lot of trees so they could take that more seriously?
- ID 773: Más alumbrado para caminar por la noche
- ID 774: More convenient and variety of businesses
- ID 775: more neighborhood parks, develop the Bonneville shoreline trail
- ID 776: Be proactive. Be progressive. Be informative. Tell us specifically what your goals are in each department. What is your focus and your plan? We have a lot of information sources, but "So What"? Be willing to watch out for the unfortunate citizen who needs your help. Don't hide utility rate increases. (in lieu of taxes) Put substantive information in your communications with citizens.
- ID 777: Control the Traffic 1600s I-15 EXIT NEEDS TO BE CONSTRUCTED. ASAP
- ID 778: Traffic control and traffic flow.
- ID 779: ---
- ID 780: Would enjoy the development of a commercial shopping center.
- ID 781: Better public transportation, city run parks in camelot neighborhood, more variety of shopping.
- ID 782: Why just one? There is a joke around Springville...how many city workers does it take to install a lightbulb? 7...6 to supervise and one to actually do the work. This sums up how many in this town feel tax dollars are being irresponsibly wasted. Start caring about your citizens...that's how you can improve.
- ID 783: Keep the commercial business on the west end of town near the freeway
- ID 784: Not pack in so many homes.

- ID 785: Make all building and sidewalks wheelchair accessible
- ID 786: Traffic is getting worse and worse. People always cutting other people off to avoid traffic.
- ID 787: Lower costs
- ID 788:I was like bothered by the interaction of the high-speed Internet company/city measure, and the lack of follow up after they damaged my yard and the sidewalk. Nobody cared or did anything to fix it. It ruined my sidewalk & curb.
- ID 789: I'm very happy here.
- ID 790:---
- ID 791: Work on the traffic and growth issues!
- ID 792: traffic is getting bad and the development of dense housing is important but the roads to support that is very poor. The flow of traffic using a few main roads is a very poor idea. We have 4th and main. 7th south from the Middle school to the Rec center is a very pool design. We are going to need more roads that don't have residential homes dumping into them. Roads that are meant for for traffic flow to major areas of the city.
- ID 793: More commercial development to help with providing a better tax base so improvements can be made
- ID 794: Improve old neighborhoods give them a newer feel. Less cars parked on the streets.
- ID 795: "Considering that retail and tax revenues in downtown may not be the best focus. While Springville downtown is indeed struggling it doesn't make sense to keep chasing the same thing if it no longer works. Parking and traffic flows have change the viability of retail in Springville downtown. You either have to go all in and get some big draw tenants or find a way to convert more retail into residential. I also think east and west Springville are very different in how they were planned. The newer neighborhoods behind smiths were not tastefully developed from a parks and walkability side. The overlay that helped put higher quality architecture in was a draw for us to these neighborhoods but that can't always makeup for park and open space planning."
- ID 796: Get traffic off of 400 S and Main (maybe by preventing more high-density housing).
- ID 797: Fix downtown eyesores (esp. 400 S and Main). Affordable housing for the next generation
- ID 798: Shoreline trail access needs major improvement. The trails up there currently have very poor access. Expedite the bike park too
- ID 799: Make the tap water cleaner.
- ID 800: I think our parks need some updating and traffic on main Street and 400 S is so crazy. We also need more restaurants and shopping
- ID 801: Nothing. It is great
- ID 802:---

ID 803: Encourage more businesses in the old downtown. Put a mixed use 4 story building up on the Allens store block. Professional businesses and restaurants on the first two floors 1-2-3-bedrooms condos or apartments on the next two floors. Nice restaurant on the rooftop with views of the canyons and stars. Owned by the city and leased to a developer for income to reduce taxes.

ID 804: idk

ID 805: ---

ID 806: Reduce high levels of traffic

ID 807: The traffic

ID 808: More youth programs.

ID 809: Traffic by walgreens and off I 15 south

ID 810: Traffic is crazy in the morning and late afternoon. But I don't have any idea how to improve the freeway access th minimize the issue.

ID 811: Recreation opportunities for adolescents and adults.

ID 812: I am extremely disappointed and frustrated by how our city council has handled (or ignored) the Allen's Block and how downtown has died. There seem to be more things that go out of business than open. And the Allen's block is so ugly and nothing has moved forward with it for literal years. I attended community meetings in 2019 with a development company who had great ideas with how to develop that area and how it would jump start revitalizing downtown but it seems that the city did not move forward with any of the plans, and we are here 4 years later with nothing substantial that has changed. The only thing that has been done with that area is that is has been allowed to become a place for food trucks, parked cars, and an independent used car lot with cars for sale. It is the busiest intersection and it adds no value to our city. It just seems to follow the trend of our city not allowing for change and development anywhere east of the railroad and so our downtown is dying and the only thing I like there is the library and the Christmas lights in the trees each year.

ID 813: Let us know about what is going on

ID 814: Better local retail and food options.

ID 815: Make more bike/pedestrian paths to make it safe to travel around Springville without a car.

ID 816: Revitalize downtown

ID 817:I do wish there was just ONE thing that could make Springville a better place to live, but I do have three things that cause me to regret moving to this town three and a half years ago. The traffic and congestion around our community is insane. I understand it was a mostly residential community when it was originally laid out, but there does not seem to be any previous planning to the way the community has grown causing the traffic to be mess in our community. We need an additional I-15 exit to be built to allow

Mapleton residents to travel to their community without plugging our community with their traffic. Allowing high density housing to be built in the same areas as high traffic retail only causes further congestion on the streets. As much as Utah law makers would like to believe they can make us pay for mass transit to solve traffic issues in our communities, we are a personal vehicle population and our communities do not allow for mass transit to be the solution to traffic issues. Springville needs to bring our fire department more in line with what is needed for a town this size. Asking our fire chief to respond to things 24/7 without the support of other supervisory personal is ridiculous. We need to have battalion chiefs and an assistant chief that can respond and lead the calls within our community and not expect the chief to be the only supervising officer available for all calls within our community. It is great to finally have fulltime personnel for our emergency needs, but we need to have the supervisory support for this type of department. The cost of electricity within our community is excessive. In the 30 years of owning homes, in multiple areas of Utah County, I have never had to pay this much for electricity before. I have had Rocky Mountain and Strawberry Electric and neither of those companies ever charged this much for their services. I think it may be time for Springville to consider looking at other options for providing services to our community and stop using this as an option for subsidizing other costs within the city.

ID 818: Springville only sees one group of citizens - young families. The rest of us don't exist.

Only one adult restaurant in town and it is priced out of the pockets of most. Oh, right, there is the golf course. Which, of course, proves my entire point by only benefitting an extreme minority of adult residents.

ID 819: ---

ID 820:I love our street we live on but when I go for runs I see a lot of springville that is pretty rundown and ghetto feeling. People need more upkeep on houses and crap in their yards

ID 821: Enforce noise ordinances and amount of people/ cars living at one home.

ID 822: Traffic is a huge issue and crime

ID 823: ---

ID 824: Reduce taxes. Stop going into debt and raising taxes for things like the rec center,

ID 825: Better places to shop for clothing that are not sports ware or teen styles

ID 826: Enforce people to pick up thier dog's mess, particular problem in my neighborhood. I see dog mess in the parks quite a lot.

ID 827: ---

ID 828: More women on the city council.

ID 829: More speed enforcement in neighborhoods. People can get agressive and they often ignore stop signs in my neighborhood

ID 830: Bring more restaurants to the city, clean up weeds and the appearance of neighborhoods, build more affordable housing, and get rid of the trains and the smell of the sewer plant.

ID 831: More shopping and restaurants

ID 832: Plan new development carefully

ID 833: Better police training.

ID 834: Clean

ID 835: Better traffic flow around the Walmart exit all the way to main street turning into Mapleton. Taking care of abandoned buildings by putting them to use. Like Allen's grocery store, the old fire station, etc. Adding a dog park. Our neighbors use trash and old appliances as yard decorations and I think it brings down the overall appearance of the neighborhood. So better trash and weed regulations in neighborhoods especially the houses around reams grocery store.

ID 836: I would like to see more business attracted to the outskirts of the city.

ID 837: Traffic heading to Mapleton from Springville is a problem. I would also appreciate the lights along Main Street and 4th south to be synced to improve traffic flow. Springville is very poor with shopping options. Spanish Fork has complexes with various restaurants and businesses that provide revenue for their city. Springville needs to do the same so that we can benefit from the tax revenue, and not continually increase taxes on the private residences. Currently a majority of our recreation money goes to Spanish Fork or Provo. I would prefer to spend that money in my own city, and benefit from the tax revenue. Some examples would be a movie theater, indoor batting cages, a restaurant complex. Please no more auto-parts stores, pizza restaurants, or dance companies!!

ID 838: ---

ID 839: Make downtown even more of a historic hub with places for families to walk around with shops/restaurants/events so that there are more options for doing something in Springville instead of going to another town.

ID 840: Educate law enforcement on how to do their jobs properly and on the laws.

ID 841: More dining options, more variety, more retail stores. Cheaper city bills, good paying job opportunities.

ID 842: ---

ID 843: Improve traffic flow

ID 844: More shopping/eating options and activities!!!!

ID 845: More dining options

ID 846: Try to get more affordable housing with public transportation options nearby - and somehow making sure that the affordable housing is there to help people get a leg up and move on to bigger and better, instead of just being a place to crash

- ID 847: ---ID 848: ---
- ID 849:--ID 850:---
- ID 851: We live South of Smiths and it is the general belief that most of the money spent on beautification, parks and other neighborhood improvements are spent on the east bench area. While we have the Rec center close by, there is poor access to parks in our area without having to drive or operate a bike on a major road without sidewalk. Also, the water pressure where we live is awful; so much so, that we've have contemplated moving.
- ID 852:---
- ID 853: Less congestion
- ID 854:---
- ID 855: Affordable housing.
- ID 856: Encourage growth on Main St
- ID 857: Reduce traffic speed
- ID 858: reduce congested housing building for traffic and other density issues. pave ALL the roads and attend to street safety issues. our children need to be able to move around the city too... not just cars
- ID 859: ---
- ID 860: Put in a dog park. Currently I go to Spanish Fork almost everyday, but it would be so much nicer if it was here in town.
- ID 861: Allow business, large and small, to come in to Springville. We want variety!
- ID 862: Allen's parking lot, cleaning out illegal drug use,
- ID 863: ---
- ID 864: Better public transit, better options for low income family housing
- ID 865: Sera bien que en nuestro vecindario tuviéramos contenedores de basura grandes para tirar basura grande
- ID 866: Get rid of the gross druggy people, make main Street a nicer place specifically the old allens. Most of main Street is an eye sore
- ID 867: Not cram in high density housing and retail spots with little/minimum parking. Plan for adequate parking!!
- ID 868: Make the main Street crossings safer for bikers or people walking. On 400 s and main street I have seen many people almost get hit by cars turning and not paying attention. My kids have been almost hit by cars crossing main street when they have had the green

walk light at crossings by Maglebys (near where they work). The problem comes down to all the traffic that backs up on main street.

ID 869: Reduce traffic!

ID 870: Revitalize the downtown area and attract more business to the west fields.

ID 871: Improve the traffic flow at 4th South and Main

ID 872: Extend front runner track with shopping options at station.

ID 873: Down town, especially by Allen's could definitely improve. More food options, we don't need 3 McDonald's, 2 Taco bells and 2 subways. More roundabouts. Center Street and 400 E would be great. Stop being so frugal with professional services. Low price is not always best value.

ID 874: Add better paying jobs and more recreation.

ID 875: Walkability and bike-ability seems to be fairly bad. Everyone has to fight their way up and down 400S during peak times to go to the boring big box stores. The traffic lane markings around the 400S / I-15 on-ramp are pretty confusing and congestion during peak times can be nasty. The traffic lights are pretty good, and protected left turn lanes help keep things going okay. I've also heard rumors we're adding another off ramp on 4800S, which seems like an atrocious idea that is just going to create worse traffic. I guess that ship has sailed though. Part of the walkability problem is that our city has an unfortunate number of warehouses and industrial areas in which sidewalk conditions are not prioritized. For example, look at the crummy state of Spanish Fork Main St. Just go west of I-15 and you'll see lots of potential for developing well thought out neighborhoods, but instead we're zoning in as many warehouses as we can, which are not going to be easy to get rid of and are jarring when built next to medium density housing. I don't know who was on the zoning commission that thought building a big industrial complex next to the place where people are living was a good idea, but they need to get a talking to. Would it be possible to build some sort of pedestrian bridge over I-15 to get to the stores? And maybe a park west of I-15 as well? It feels like with hotels and apartments, the area has potential for a lot foot traffic, but the hostile nature of having to get over an interstate is causing issues out west.

ID 876: imporving the crossing over or onto Hwy 9 from 400 e near Everygreen Cemetary

ID 877: improving the intersection of Evergreen Road and Main Street

ID 878: Improving & widening Evergreen Road"

ID 879: Anything to provide opportunities for young people to live and work here.

ID 880: Springville has a stigma about being a 'drug community' and a little less safe than it's neighbors. I wish we could create a campaign that sets the record straight that this is a safe community for all. Also, the recreation center was a HUGE miss in its development. When compared to the two closest rec centers [Provo and Orem] ours is lacking. The layout is poor, it is focused all around the pool, and it is not built for more than a few people to be in at a time. The rec center needs a major improvement in spacing, gym

layout, and equipment offered. We could take notes from our neighbors and improve that center to be a proper rec center. Otherwise I have to keep a separate membership at Vasa in Spanish fork because it offers all of the fitness equipment I need. Also, it has a proper locker room that is spacious and allows for more space when getting ready in the morning. Finally, it has a sauna and steam room like the other rec centers. I feel that place could use a major overhaul even though it is newer. Definitely somewhere I could see us placing funding to improve it. Not turn into provo with crazy traffic and silly rules. Stop building high rise low income housing. It creates traffic and crime.

ID 881: Use the profits from the golf course to improve the golf course. It is a gem that has fallen into disrepair because the funds are spent elsewhere. And that doesn't count the new sprinkler system. There are several eyesores at the golf course that need to be removed and the pro shop doesn't have the manpower to remove because of budget concerns. Yet the course is making money where other courses are not.

ID 882: Reducir el tráfico

ID 883: Although I don't want to be a Spanish fork clone, I'd really like to see changes to our requirements on businesses so we can land more here and spend more of my money in Springville to contribute to our tax base here.

ID 884: provide more shopping and different restaurant opportunities. It is difficult to predict long term group. Financial incentives can work but goes against the supply and demand concept. I think it is better to eliminate the burdens of starting a new business in Springville, Streamline the process, keep taxes reasonable, make getting new permits quick and easy. Be known as a business friendly city. "

ID 885: Keep housing low density!!!!!

ID 886: "Hacer más recreación para adolescentes y adultos. Cómo : cine , pista de patinaje , boliche etc "

ID 887: More places to shop/eat and fiber Internet on our street.

ID 888: More parks

ID 889: May seem minor, but improving sidewalks. I am surprised by the prevalence of streets/neighborhoods without sidewalks. This affects appearance, safety especially for our kids, accessibility for the disabled, and snow removal. Instead there is weeds, rocks, pot holes, etc. Would love for efforts to be made to "catch up" in neighborhoods where there wasn't a code or a developer who prioritized sidewalks.

ID 890: Better side walks, having kids in a stroller and wanting to run it is impossible to avoid having to run on the road because half the sidewalks don't have a gradient or pedestrian curb on the corners to allow for easy passing between streets. Also it is also extremely hard to not get a flat tire because of all the throny weeds that are not taken care of.

ID 891: Make an exit for Mapleton residents.

ID 892: Slow down the taking every square inch for growth. It is ridiculous how fast it has grown without planning for the horrible traffic and congestion that is constant now. One very

specific change that needs to change: public transport! We live in a city with beautiful buildings but we cant put in real bus stops with benches and covers?! Have a contest for these artists here, pick a design and use it! These people that have to stand in the elements waiting for a bus would appreciate it and it would make Springville look better. And tell the snow plows to pay attention to bus stops dont pile snow there! By my house it never fails that they pile the snow up and someone in a wheechair or with a walker had to stand in the road waiting for the bus because they make snow mountain out of the sidewalk. Do better!

ID 893: Pedestrian safety! I cannot stress this enough. I walk everywhere and the kids in my neighborhood walk to school and the library. My neighborhood is by the post office. The amount of times I've almost been hit or watched someone else almost be hit by a car is ridiculous. The drivers do not watch for pedestrians at all. We need reflective paint on crosswalks and we need more crosswalk lights, like the ones on main street between the library and city building. Even with the school crossing guards, I've seen cars disregard all the crosswalk laws and fly through the intersection.

ID 894: Lower the age of the child watch at the Rec center to 6 months

ID 895: ---

ID 896: Preserve the friendly and inviting atmosphere.

ID 897: The amount of speeding through our neighborhoods, Center street has a speed limit of 30 mph and most cars go 20 miles per fasters. I think only having a very slim choice for a hamburger close is sad. we have 2 Mcdonalds and a wendy,s but nothing else for burgers.

ID 898: ---

ID 899: Improve and embrace the downtown, get businesses in that can bring it back to life.

Improve and restore old buildings, embrace the art community and make it more of 'Art City'!!!!

ID 900: Better community traditions that bond us together, cleanliness of neighborhoods, fixing traffic on 400 south.

ID 901: Make utilities cheaper and put a bus route that reaches to Smith's.

ID 902: Get a movie theater and a few more restaurants

ID 903: The older parts of Springville have many parks but the newer developments behind Smiths have almost no access to city parks close by. More parks in the area would be nice.

ID 904: Less apartments and more single family homes. Help small businesses thrive downtown.

ID 905: Expand community park

ID 906: I think more focus on building the west side of town into an attractive commercial destination that stops lossing out to every business choosing Spanish fork. Also a big recreational attraction to that part of town would be very beneficial.

- ID 907: Not put high density housing right in the middle of single family developments
- ID 908: Keep it a small town
- ID 909:---
- ID 910: Access to more open land for affordable prices.
- ID 911: Put a speed bump on our street at 1150 N. The speeding is insane up and down our street and there are so many young kids who are always outside and nearly get hit.
- ID 912: Less traffic. It is way out of control. I think the apartment complex development in Allen's parking lot will be a big mistake. We already have far too much traffic. If there is an emergency, there would be no way to get out.
- ID 913: Bring in more business and restaurants instead of Banks and Credit Unions
- ID 914: Connect all the partial bike and pedestrian trails.
- ID 915: Enforce same rules for City and School district as for everyone else. Inadequate parking at School District Soccer Field, and no handicap parking. Inadequate parking for new bike park.
- ID 916: Traffic off the freeway. Man. Be more deliberate with the housing growth!
- ID 917: For being called Art City, a lot of the city is pretty drab. Driving through it I wouldn't guess it was Art City. More could be done to incorporate art into every area of the city.
- ID 918: Safety and involvement
- ID 919: Become involved
- ID 920:---
- ID 921: UNLEASHED DOGS ON THE STREETS AND ON YARDS OF SCHOOLS ARE A HUGE PROBLEM. I can't walk my small dog because I live behind Art City Elementary and people walk their dogs unleashed on the streets and use the back of the school grounds as a dog park, unleash their dogs and let them roam. Myself, my husband and my small dog have been attacked by a loose dogs while on a walk and also in the school yard. Bigger dogs will attack my small dog and I can no longer take her for walks. There is no animal control presence and I've complained for years about this to no avail. I'm considering moving out of Springville next year because of it.
- ID 922: Improved landscaping, especially around freeway ramps. More shopping and restaurant options.
- ID 923: --
- ID 924: Parks
- ID 925: Reduce property/school taxes for seniors with no school age residents.
- ID 926: More representation and attention given to West Springville. It's embarrassing that the "green space" for our community is a strip of grass under power lines next to a busy road. The "trails" (dry creek and hobble creek) are completely ignored, and unsavory.

The decision to build a high density housing unit across the street from an elementary school is asinine. Spanish Fork has beautiful parks and trails and Springville needs to step it up and use the tax dollars being paid by those of us on the west side to properly build infrastructure to handle the growth on the west side.

ID 927: Stay small

ID 928:---

ID 929: We are pretty happy with everything!

ID 930: Run the City Government like a business. I see way too many new City vehicles and fancy new City buildings. I see City Employees get preferred service from City Employees. Some City Workers need attitude adjustments.

ID 931: Better restaurants.

ID 932: Become more business friendly. Let more come in instead of making it hard to set up new businesses here.

ID 933: ---

ID 934: Build a internet tower to support the Hunters valley area!

ID 935: Reduce juvenile drug use

ID 936: Improve traffic management

ID 937:---

ID 938: The downtown is not good. It's not walkable, people speed EVERYWHERE. The parks could also use some updating. I like that there are a lot of them, but they're not very different from each other.

ID 939: I think a more attractive downtown area - right now many of the businesses located there do not provide the type of environment where you would want to go, eat, shop and hang out. Also, I think the congestion between Main Street and i-15 on 400 South leaves much to be desired. I think we should have a strategic plan to manage the growth of the city. The last thing I want to have happen is that the we grow so fast but don't have the infrastructure to support it (Spanish Fork).

ID 940: Better sidewalks, walking paths, bike paths

ID 941: Pave the road on 250 north between 1275 west and 1200 west. PLEASE! More retail businesses to bring in money for city services.

ID 942: We have nothing for teens to do, as far as, movies, bowling etc. Our parks are not well maintained!!! We would rather go to Spanish Fork for parks and food!!!!

ID 943: Improve traffic flow on 400 S

ID 944: Reduce traffic on 400 N will be the popular choice... but by adding both retail and unique eating businesses in Springville would help. Everyone driving to Spanish Fork for both.

- ID 945: Stop the high density construction, if there is to be new development make it so its in line with the feel of Springville, open and larger lots. High density brings down the quality of the city.
- ID 946: Now that there are no longer newspapers and not everyone uses social media, try to figure out how be more inclusive to everyone with information and city interest.
- ID 947: Lower the housing cost to provide hope and a futures for the young generation.
- ID 948: Invest more in public art education, community education opportunities, and things for everyone recreationally to do other than sports and hiking.
- ID 949: Encourage more single family, detached housing. Have a backbone against developers. Listen to the citizens of Springville who overwhelmingly oppose high density housing (and mixed use sardine living).
- ID 950: Keep out Illegal Aliens. DO NOT take any refugees from the Middle East, especially Palestinian refugees.
- ID 951: More retail or restaurants.
- ID 952: Improvement of Parks and Recreation opportunities
- ID 953: Bring more shopping choices-Trader Joes, dollar tree,
- ID 954:I wish there were more entertainment options for youth. There is no place in the city for teenagers to go for a night of fun.
- ID 955: Springville suffers from a lack of walkability. I would love to see Springville manage its land better by developing higher density housing/commercial properties and preventing excessive suburban sprawl. Other cities in America are beginning to allow for mixed use development of property. I think that the quality of life in Springville would improve drastically if we were to do the same.
- ID 956: Renovate Main Street, by bringing in more businesses
- ID 957: Just one? Don't allow builders to build on such small lots, fix the smell coming from the sewage plant, mosquito control, don't expand the wear house section, lower property taxes, create an amphitheater or some draw to come here. Everything we do is in another city, everything except sleep.
- ID 958: More opportunities to see performing arts
- ID 959: ---
- ID 960: Water quality tap water too hard to drink.
- ID 961: ---
- ID 962: More walking paths/bike trails
- ID 963: ---
- ID 964: Nothing, everything is awesome

ID 965: There aren't enough sidewalks, it's difficult to walk to the park from my neighborhood because of that. Specifically on 400 N at the top of the hill there is no sidewalk. It's dangerous for kids who walk to art city elementary, and makes it difficult to get to any of the parks nearby.

ID 966: Consider traffic impact before allowing developers to "do their thing"

ID 967: ---

ID 968: Fix up empty lot at 400s and main(old allens block) eye sore and waste of great space.

ID 969: It would be nice to have a wider variety of stores and places to eat. Most of the places we go ends up taking us to Spanish Fork.

ID 970: Get real about police reform. Increase training hour requirements, include mental health training and social services training, pay police a minimum living wage so they aren't overworked and worried about finances, demilitarize them and stop spending money on expensive vehicles and guns. Police reform. Be the example to the rest of Utah.

ID 971: ---

ID 972: Enforce the weeds and yards looking more maintained.

ID 973: Fix the traffic problems in some neighborhoods - our street, is used as an option for Hwy 89 and even funerals. The amount of traffic is appalling and the speeds that they are driving are intense, especially for a residential community!!

ID 974: Prepare for increased urbanization and residents, bring Front Runner to city, quality affordable housing

ID 975: I feel that Springville could do more to bring in new businesses to the city. We have 3 McDonald's within city limits for some reason that I can't even fathom when larger cities have less than we do. There are many areas that could have small strip malls in then that would be well suited for a couple places to eat or small stores in them. The north side of the Springville especially need some sort of shopping and new places to eat.

ID 976: Improve traffic

ID 977: Less high density housing

ID 978: ---

ID 979: Easier for elderly with no vehicle get aroubd town without using Uber.

ID 980:---

ID 981: I think they're doing a great job

ID 982: ---

ID 983: The restaurants here are grossly inadequate

ID 984: Springville's fire protection services are laughable at best. A city the size of Springville should NOT be under the umbrella of "Public Safety." This greatly hampers the "Fire

Chief" as a puppet head under the police department. Based on the city size and call volume it's time for the fire department to have its own head of department.

ID 985: Spend more time slowing traffic speeds down

ID 986: Traffic from the freeway to main street gets pretty heavy due to Mapleton residents getting to their homes. It would be nice if we could somehow reduce the traffic.

ID 987: Get rid of the deer!

ID 988: Reduce multi family housing projects

ID 989: Lower taxes. I am on a fixed income. I cannot pay more taxes. I was surprised how much my taxes increased when I moved to Springville.

ID 990: ---

ID 991: Less traffic

ID 992: Better snow removal in neighborhoods.

ID 993: Improvement on emergency services within the city especially Fire and medical response, Knowledge, and skill of the fire department. "

ID 994: The traffic situation—400 South is crazy during rush hour.

ID 995: I would love to see the Allen's store area on main street developed.

ID 996: Center Street Train Crossing and curbs on east side of train tracks. The train is very loud and they seem to blow their horn more frequently than seems necessary.

ID 997: to have more shopping and recreational places.

ID 998: Traffic is an issue, growth is also. Some new restaurants would be nice. Especially if they are not more McDonalds, taco Bell or more pizza. We have too many of those! I find myself going to Spanish fork often to get food.

ID 999: Day by day water and electricity usage data

ID 1000: More neighborhood parks

ID 1001: More parks with trees and playgrounds in the west fields

ID 1002: Create more business opportunities. More entertainment places.

ID 1003: No more high density housing

ID 1004: mandate driver awareness of 1) nearby non-motor vehicle paths and crossings 2) that a STOP sign is not a Yield sign 3) be aware that loud vehicles damage the hearing of pedestrians and bicyclists and pollute the air which all must breathe. Teach all to give everyone else the benefit of the doubt as often as is required. Raise City employees' awareness of "invisible disabilities" such as brain injury and its effects on a person's thoughts and/or actions, which can seem offensive when the person is trying to be INoffensive.

ID 1005: Restrict new economic/business development, keep Springville peaceful and quiet.

ID 1006: Road structure to help with mapleton traffic and homeless problem by the flying

J and Walmart

ID 1007: Lower taxes and stop wasting money on any groups that do not support marriage between men and women or push left wing agendas

ID 1008: more retail-food options revitalize support downtown

ID 1009: ---

ID 1010: More retail shopping in the City and modernize downtown Springville. We shop away from Springville. Too much doing what the old residents of the City want, not enough doing what newer residents want.

ID 1011: Focus on developing the city to prepare for the growth that's coming rather than getting people in first and worrying about traffic, schools, etc. problems afterward.

ID 1012: More parks/trails

ID 1013: ---

ID 1014: More bike paths

ID 1015: Fix the dirt road connecting to our neighborhood. All the kid-friendly activities

ID 1016: Fix the traffic issues

ID 1017: Make home, food, and gas pricing more affordable.

ID 1018: I came from Highland and I like the focus the city had in planting trees thru out the community. In the fall they would sell trees at cost to encourage people to plant more trees. I also would like to see green waste containers to be part of the pick up with sanitation. I would willingly pay for that service. I don't own a truck therefore yard waste goes into my trash.

ID 1019: Clean up Springville Main Street north of the library. It looks like a ghost town. Would love more restaurants, shopping, small businesses, parks, etc. I go to Spanish Fork for almost all my shopping needs. Would love that here.

ID 1020: Focus on maintenance and budget for those things. Developers will always come and build new, the city should focus on maintenance

ID 1021: There is too much traffic through residential neighborhoods and there aren't sidewalks where they need to be. It doesn't feel safe for my kids to walk to school without risk of being hit by a vehicle.

ID 1022: Improve the look of downtown, invite more diversity in business to Main Street and other areas

ID 1023: Build out downtown as a place people want to go to

ID 1024: More diverse restaurants, adding another exit from the freeway to help with traffic, and building another high school. There are a lot of kids!!

ID 1025: More small businesses/interesting destinations downtown.

ID 1026: Bring businesses here. We feel like we have to leave Springville to do everything. Very few food options, very few shopping options, very few medical options. It sits right between two large cities and we can grow our economy here.

ID 1027: It's a pretty great place to live

ID 1028: Control the traffic

ID 1029: --ID 1030: ---

ID 1031: Currently, the traffic situation on many roads, including 400 S, Main Street coming in from Mapleton, 1200 W---especially the speed of the traffic.

ID 1032: ---

ID 1033: ---

ID 1034: ---

ID 1035: I have submitted requests for safety issues and problems with little response and what response I did get was passive and condescending so I no longer have faith in Springvilles current elected officials.

ID 1036: Three things: Better street lighting for safety. Remove the ineffectual circle on Canyon and just put in a stop light. Make the intersection at 400 E Center into a large traffic circle to improve flow.

ID 1037: Improving traffic flow on Main Street and 400S

ID 1038: Cleaning up old buildings and neighborhoods

ID 1039: More dining and shopping choices

ID 1040: Speeding in our neighborhood drives me insane.

ID 1041: "It would be good to make an exit for Mapleton residents so they don't have to take 400 south. You are doing a great job! Thank you."

ID 1042: Springville City is not supportive of people who want to reduce their carbon footprint. I've had solar panels for years, and they find ways to cancel out my accumulation of energy--sell it to other customers--and hit me for more energy costs. I positively hate that. That will be the one factor that will make me consider leaving Springville when I retire. <end of rant&gt;

ID 1043: Less congestion. The friggin traffic is absurd and then the city approves a bunch of high density housing in already congested areas - not so smart.

ID 1044: Bring food and entertainment here. We travel to all the other cities around us to eat, shop and entertainment. There is absolutely nothing to do here if you are not lds.

Please bring more diverse things to do for people of all ages. We have no theater, arcade, bowling alley, shopping center to bring people in. All our money is spent in other cities allowing them to bring more people in while Springville just stays in the 70s doing nothing but art.

ID 1045: Enforce restrictions on illegal motorcycles, non-street legal vehicles, ATVs, electric bikes, and parking rules.

ID 1046: Free internet

ID 1047: Stop arbitrarily defining the codes and specific words in the codes to mean whatever they want them to mean instead of what the actual definition of those words are.

ID 1048: There are no public parks within easy walking distance of my neighborhood, but over 100 kids live on my street (Shavey Lane). When we do take our kids to a park, we go to Orem or Spanish Fork because those cities have amazing parks. Our splash pad is nice, but it's only open on the summer. I would really appreciate a park with modern equipment near our neighborhood.

ID 1049: More transparency within the local government (Mayor, City Council) to prevent conflicts of interest.

ID 1050: more roundabouts to handle traffic

ID 1051: Put more parks or closer park to the Brookline Condos. It's mainly a warehouse district but we need a park that is close and available so those moms who work from home have a safe place to take their kids.

ID 1052: More townhome development s

ID 1053: More biking paths and access to mountain biking

ID 1054: Start enforcing traffic laws again. Running stop signs and other "minor" infractions are out of control.

ID 1055: The quality of youth recreation sports and outdoor sports facilities are severely lacking compared to our neighboring cities. More Bike trails for the west fields. Finish developing community park so it can generate revenue for the city. More dining establishments to help increase revenue for the PAR tax."

ID 1056: Controlar crimen y drogas

ID 1057: Improve traffic congestion on main street & 400 south.

ID 1058: Google Fiber Internet

ID 1059: Increase walkability

ID 1060: ---

ID 1061: ---

ID 1062: More recreational options

ID 1063: Tener más opciones de esparcimiento (comida, tiendas y parques) en días domingos

ID 1064: Not sure

ID 1065: I have only lived here a year, so I am not really sure.

ID 1066: ---

ID 1067: Create a freeway interchange for Mapleton and improve traffic flow on 400 South

ID 1068: Keep up good work

ID 1069: Allow hugely popular restaurants such as Chick-fil-A, In-N-Out to build in Springville. Solicit them. Not more coffee places. There is a severe lack of places to eat. Also, add curbs, gutters and sidewalks to neighborhoods without them and widen the streets where the creek bridges are narrowed down to nearly one lane

ID 1070: I think just trying to find things that can be improved that would benefit the majority of the community would be great. I think giving people more opportunities for people to find additional spaces for people to connect.

ID 1071: A more vibrant downtown.

ID 1072: Better sidewalks, bike paths, and bus access.

ID 1073: ---

ID 1074: Do everything possible to keep the city from growing any larger than it is now. Springville used to be a nice small town. Well-meaning but misguided people have ruined it by allowing and encouraging it to become a much too large city.

ID 1075: ---

ID 1076: More places to go on a Friday night

ID 1077: I think with the size the city is we should have a larger staff of police and fire I know they just went to full time personnel on the fire side but it's not enough for the size and amount of calls that are being run out of one station and one ambulance. I know the second ambulance is jump staffed between an engine depending on the call. We need staffed engine and two ambulances at this point.

ID 1078: ---

ID 1079: More options for the performing arts

ID 1080: Enforce speed limits in neighborhoods.

ID 1081: work on developing 400 south and Main where Allens use to be. and develope that into some nice shops up scale condo's and create it as if were a park like feel.

ID 1082: ---

ID 1083: Traffic on 400 South can be extremely busy. Especially heading to and from the freeway entrance. It would be nice if that congestion could be reduced.

ID 1084: improve transportation without supporting UDOTs plans to construct a road through my subdivision so Mapleton residents can get to their homes faster.

ID 1085: More shopping opportunities/jobs

ID 1086: Make housing more affordable

ID 1087: ---

ID 1088: LESS DEVELOPMENT BY CORRUPT CIRY COUNCIL WHO INW THE BUSINESSES DOING THE DEVELOPMENT

ID 1089: ---

ID 1090: I would love to see more unique businesses and restaurants. I dislike when cities just have all the same chain restaurants (Cafe Rio, McDonalds, Crumble...etc) I would love more upscale businesses like Harmon's, Target, boutiques...etc. Also, I said the street lighting is extremely poor in my neighborhood because, two years ago a new street light was put in across the street and it lights up the interior my entire house, even with the shades closed. It's super annoying!

ID 1091: ---

ID 1092: I think downtown needs to be improved with more shops, eateries, and local businesses.

ID 1093: ---

ID 1094: ---

ID 1095: Reduce taxes and utility costs

ID 1096: ---

ID 1097: ---

ID 1098: ---

ID 1099: Traffic control

ID 1100: ---

ID 1101: Not aure

ID 1102: more bike lanes

ID 1103: More walking paths and street lighting in neighborhoods

ID 1104: A couple more grocery stores. More clothing stores. More recreational opportunities and services for senior adults--home healthcare, daycare for dementia patients.

ID 1105: Bring in more restaurants, food options

ID 1106: ---

ID 1107: Attract businesses for more shopping and dining choices.

ID 1108: Add additional restraunts and shopping business.

ID 1109: ---

ID 1110: ---

ID 1111: Bike/walking paths that allow us to safely avoid major intersections. I cannot walk or hike without running into traffic. So instead I often go to Spanish Fork because of their excellent biking paths that are safe and go for miles.

ID 1112: Here are some one things that could absolutely make Springville a better place to live: Reduce sewer, garbage, water, power fees/rates & taxes. Bring a Winco store to town. Try to increase the ratio of English-speaking legal American residents. Provide nice new affordable decent size housing in well planned areas with wide streets and good traffic flow. Add additional clean safe walking / bike paths that connect the entire city limits in a single continuous flow, reaching the key parks & attractions. Any improvement with Trains - I'm not a fan of loud trains (day or night), frequent or long trains (when I get stopped at crossings), but if trains pay Springville to come through, then hopefully that lowers our taxes. Clean debris from roads faster - I've had 3 punctured tires, all in Springville city limits, in the last 3 years (2 near or along 1400 N, & 1 along 1600 S). Consider a smoother surface for 900 N (currently rock-chip that wears down easily). Help support more competition for high-speed internet to help reduce prices & offer choice. Provide free home water pressure diagnosis & correction, where needed. Consider a TV repeater tower on our mountain, since Springville is really bad with free TV reception, causing many to pay extra for satellite services. Allow a truly anonymous tip line for City concerns such as: noise violations, graffiti, vandalism, dead wildlife, witnessed drug deals, etc."

ID 1113: Over attractiveness of the city. Some neighborhoods are very unpleasant and disappointing to drive through because of owners lack of care of their property, broken down cars on street, cars/trailers parked on lawn, trash and junk all around the house, houses that are falling apart. Appearance goes a long way and attracts people who want to live in the area and who are willing to put in the effort to take care of their house and ultimately the community as a whole. It's discouraging to put in effort and money to take care of our house while plenty of others in the city don't. I don't want to provide more housing for people who won't take care of their property. Also, downtown could also be included and making greater efforts to beautify and clean it so that it is appealing and attractive to the people we want to live here, people who are responsible and hard working.

ID 1114: ---

ID 1115: Have better places to hold performing arts events indoors that have good lighting and sound systems and is affordable. Maybe a black box theater.

ID 1116: ---

ID 1117: ---

ID 1118: Mas escuelas y recreations gratuitas para jovenes, para ancianos. Mas actividades creativas gratuitas. Un jardin comunitario .

ID 1119: Two things: Don't go "woke" in the Planning Dept. Replace the Allen Grocery Store with a strip mall.

ID 1120: ---

ID 1121: Bike and pedestrian trails, traffic control, NO MORE USED CAR LOTS OR BANKS/CREDIT UNIONS OR FAST FOOD

ID 1122: Improve downtown

ID 1123: Seeing a lot of development, for housing and commercial. That is making things crowded. Not sure why so much zoning for warehouses on west side of I-15 but let's blame some of the crowding on Spanish Fork overdevelopment.

ID 1124: More shopping and food choices

ID 1125: Traffic management, more interest from city council to build parks and biking paths in new neighborhoods.

ID 1126: ---

ID 1127: ---

ID 1128: ---

ID 1129: too many tall weeds. So many that when your at a stop sign you can not see if cars are coming or not.

ID 1130: A 3 freeway exit to elevate traffic on 4th south and main.

ID 1131: Big stores like target Cabela's

ID 1132: ---

ID 1133: TENNIS COURTS!!

ID 1134: ---

ID 1135: More police presence

ID 1136: Bigger outdoor pool at the Clyde rec center and more pickleball opportunities

ID 1137: ---

ID 1138: ---

ID 1139: Open another freeway entrance so 400 S isn't as congested. Promote more opportunities for people to get to know each other better and develop relationships and stronger sense of community.

ID 1140: We need to do something with the Allen's block on Main Street. How is it that the busiest city block and intersection is such an eye sore. Please, whatever the city plan is, let's move forward ASAP. That is about the only disappointment I have in Springville

is how hard the city council and others have made it for investors to improve such a public, defining, and visible space be 30 years behind.

ID 1141: Improve traffic, maintain parks better

ID 1142: ---

ID 1143: Have more recreational opportunities

ID 1144: Fix the traffic and plan for growth better. Also fix the sports complexes!!! They are horrible and dangerous for kids to play on at time (weeds with thorns in grass and dirt, compact dirt with rocks, etc)

ID 1145: If Springville was more walkable it would be a better place to live. Currently, in my area, I often find myself having to walk on the road or through brambles which can be dangerous, especially when I am outdoors with my family. It would be great if the city could ensure that all neighborhoods have crosswalks that link up or point toward one another. In my neighborhood, all the crosswalks point toward the road's intersection, leading to confusion and endangerment for children. Lastly, I would appreciate it if sidewalks in new neighborhoods were connected more efficiently, as there are sections that lead to nowhere, making it difficult to walk around.

ID 1146: Bring activities for the teenagers not just sports but activity like a bowling... Also stop building houses and high up businesses... it just increases pollution!!

ID 1147: I worry about safety a lot, so I think reducing crime & drugs and increasing funding for police & fire/ems.

ID 1148: Check a few of the Longer traffic signals and adjust...

ID 1149: Encourage more small businesses as opposed to large chains.

ID 1150: ---

ID 1151: More police. I have a few vandalism in my property and the police didn't do anything. I see a police every 3 or 4 days. Cars speed here a lot. I don't see any cops stopping them. Center street and 1275 w we don't have a park, a lot of weeds in front of my property. The city don't come to cut them often!

ID 1152: ---

ID 1153: Add a walking trail to memorial park, Alan Curtis Park. Add a decent dog park, more affordable housing, Frontrunner station needed, manage growth to coordinate with water, utilities, and traffic flow. Need more Senior focused amenities and supports. The youth need more activities outside of sports. Like Game Centers, climbing, more or better promotion of arts and music events to encourage creativity.

ID 1154: ---

ID 1155: ---

ID 1156: ---

ID 1157: Help olive and fire

ID 1158: ---

ID 1159: im[rove yjr traafic flow

ID 1160: ---

ID 1161: I would love to see more advertisement and support of small local businesses!

ID 1162: Input from residents on what's being developed around their neighborhoods.

The Westfields development is a perfect example of that gone wrong. We had no idea of public hearings in the early stages of the planning, and then next we now, it gets approved. Once the public hearings on the development were broadcasted better, we had better representations and those meetings, and were able to voice our concerns of changes the developer wanted to make. Keep citizens in the know!

ID 1163: More restaurants. My husband and I got to SF more often than not to go out to eat for a date.

ID 1164: They could fix the sidewalk in front of my house. I've asked a few times over the years and they haven't been responsive.

ID 1165: As a single woman I think I fear crime the most, so just keep making this place safer!

ID 1166: ---

ID 1167: Improve the existing parks.

ID 1168: Have more activities for kids

ID 1169: ---

ID 1170: Share the results of this survey with residents. I suspect a great many people will be surprised by the variation in responses.

ID 1171: "Reduce empty storefronts Downtown and attract more businesses to help improve schools "

ID 1172: ---

ID 1173: Slow down urban crawl. Less housing. Less apartment.

ID 1174: bring in more businesses

ID 1175: More options for quality restaurants and shopping

ID 1176: Stop residential expansion and focus on commercial and industrial expansion to create more jobs and revenue within the city.

ID 1177: ---

ID 1178: ---

ID 1179: Stop all the high-rise developments/housing. Better options for restaurants.

ID 1180: ---

ID 1181: Better park upkeep. More benches and pavilions.

ID 1182: ---

ID 1183: Get the development of the old Allen's store underway

ID 1184: Finish the parks and sidewalks

ID 1185: Tragic, more restaurants, more cultural activities shops

ID 1186: ---

ID 1187: Consider peoples lives, city seems to think everyone should have walking, shopping, parks, etc and sacrifice the majority of the lifestyles of the citizens for the few that are loud, bike paths are not used as much as roads and although we want to encourage healthy lifestyles many are just fighting to raise their families and get the kids to soccer practice

ID 1188: Be smart about how we grow. New housing near I-15 should be moderate high density with good access to public transportation. We should be careful about what new businesses we want to attract. More quick service restaurants and banks will only get us so far. Businesses that provide things to do and encourage people to socialize would be nice. Continued expansion of trails and outdoor activities.

ID 1189: ---

ID 1190: ---

ID 1191: Do not allow high density housing on Main Street, especially the Allen's block.

ID 1192: Traffic flow, street improvement

ID 1193: Somehow reduce the number of power outages. Although they have been relatively short in duration, or more just power blips, they are kinda obnoxious.

ID 1194: Tame traffic! Prioritize the safety and comfort of people walk and bicycling over the speed and convenience of people driving. Lower speed limits. Install traffic calming. Improve crosswalks. Build bike lanes and paths. Narrow the vehicle lanes. Focus on reducing vehicle miles traveled and make it safer for families to walk and ride.

ID 1195: Reduce crime and drug use in areas like apartment buildings downtown. Second, remove the homeless people near Community Park.

ID 1196: More restaurants/fast food and shopping options. Less banks.

ID 1197: ---

ID 1198: More shopping, relieve traffic.

ID 1199: Less of those weeds that pop bike tires. I'd ride my bike more if I felt safer on the main roads.

ID 1200: Our neighborhood constantly smells like poop from the water treatment facility. It's gross and frustrating.

ID 1201: Realistically and easiest maybe clean up streets of weeds and trash by freeway.

ID 1202: Many houses need to clean up their properties.

ID 1203: Have the city ordinances be more flexible and willing to accommodate small business owners.

ID 1204: Traffic- noisy trucks and small cars stopping and violations on roads

ID 1205: Keep housing density down.

ID 1206: Improve roads, bike paths

ID 1207: We absolutely need to invest in building a theatre for Springville Playhouse. I love the Rec Center, but we are ART City, right?! Let's support the arts a little more, please!

ID 1208: Open spaces west of Main.

ID 1209: Improve 400 S traffic- it's a nightmare.

ID 1210: ---

ID 1211: ---

ID 1212: ---

ID 1213: ---

ID 1214: ---

ID 1215: (Unintelligible)

ID 1216: Careful and informed planning of land use, building, traffic flow, etc. as we grow.

- ID 1217: Attract unique or small businesses in downtown. I hated seeing a THIRD McDonalds get built when we only have one local ethnic restaurant. I'd love to see more businesses like Lemon & Sage as well. A secondary one is walking/biking paths.
- ID 1218: North side of town weeds on sidewalk (unintelligible) overgrown gutter cleaned when entering Springville from North should look better. Saying put best foot forward.
- ID 1219: Build a community theater. Work with state, federal govt., donors, United Way, etc., to provide better transportation services for seniors who can no longer drive.

  Traffic SPEED on 900 South is INSANE. Volume, too.
- ID 1220: Make the Allens property visually attractive to the community.
- ID 1221: Please please PLEASE fix the rec center's app/website. It is completely unusable. Hire a decent developer to fix its bugs and allow me to book/view classes and see notifications. (Also the Dry Creek trail & Kelvin Grove Park have major issues)
- ID 1222: Encourage more businesses and community events for adults such as concerts and also bike and walking trails. Also I'd like to have more control of yards that have trash and tall grass.
- ID 1223: Stop with overdevelopment! Fix roads. Fix traffic. Better emergency services. Better city government. Better & cheaper city utilities.

- ID 1224: Make the pressurized P.I. system a little cleaner. I'm having to clean my filter once a week. It is very bad its bypassed my filter and clogged up my sprinklers. Not a good switch over now that I've seen what it is now.
- ID 1225: A family sit-down restaurant, nice hamburger place.
- ID 1226: Have more variety in dining/shopping. We primarily go to Spanish Fork for these.
- ID 1227: Decorate more on holidays. It draws people to our town. It looks like a fairy land.
- ID 1228: Decrease high density housing. Let better restaurants come to Springville. Why do they all go to Spanish Fork? Why did we get a THIRD McDonalds instead of a Chick Fil A!? We need family restaurants. No more coffee shops, car washed, or pizza shops. Keep the historical district zoned historical. Quit trying to change it so Wilford Clyde can build apartment complexes. Quit giving all the arts money to the Art Museum. Use some of it to provide a good place for the Springville Playhouse to have a permanent place to perform.
- ID 1229: Help to make traffic congestion more light on 400 South. Reduce the congestion around the city on some major intersections.
- ID 1230: Bring in better restaurants like steak houses or just better eateries, not too expensive. Make roads nice new asphalt paving with curb and gutter 300 S.
- ID 1231: We could really need new repaved roads instead of just fixing the cracks every few years, would be a big improvement for the city.
- ID 1232: Enforce policies on sidewalk access- homeowners trim your overhanging trees, bushes, &shrubs, don't park your vehicle across the sidewalk section of your driveway.
- ID 1233: Bus route not in areas most needed. Need additional pickleball courts in neighborhood parks. Enforce weed/junk control in neighborhoods.
- ID 1234: Probably affordable housing for the rising generation to establish themselves.
- ID 1235: I am very concerned about the danger of walking on paths. With the advent of Ebikes and scooters it is (unintelligible) on the walking on them. Young people especially speed on the paths. There should be posted speed limits (unintelligible) for the new high speed E bikes. I witnessed a young person in a high speed E bike going through the lawn at Hobble Creek Park. He made (unintelligible) in the lawn & then went whipping around the path by stream. Walkers shouldn't have to watch for speeding E bikes! All electric toys should stay on the road! High powered E bikes can go 40 mph!
- ID 1236: Monitor the parking of parking on the streets, travel trailers, horse trailers, trash in utility trailers, trash & weeds on private homes & lands. Removed @ responsibility of the owner.
- ID 1237: Take better care of Evergreen Cemetery. Clean up weeds on residents, and (unintelligible), lots traffic on 4th South and Main Street. Do something with property at 4th South and Main. Have a local newspaper.

- ID 1238: The quality of sidewalks in our road is not great. Often it is smoother to walk in the road. We have several strollers & wheelchair users in the area. In the winter they can't use the road & the sidewalks are too bumpy. The streetlights aren't very well maintained in our area as well. Our street is very dark at night. I also have concerns with overgrown trees & powerlines being knocked down- especially in winter.
- ID 1239: I would like to see no fees for recycling, both at facilities and residential bins at home.
- ID 1240: Sometimes the heavy traffic on 400 S. is a bit crazy. I am disturbed when I see homeless camps around but it seems to be not long lasting as they come and go.
- ID 1241: More mountain trails, street trees, parks & pavilions, community gathering place/rental, rename the highs school- super lame name
- ID 1242: Better eating establishments
- ID 1243: More family activities. Cheaper access to rec center.
- ID 1244: Fix that streetlight that hasn't worked for 4-5 years on the corner of my street.
- ID 1245: We have new developments and the transition from old to new in our area is not good. Although the space for the transition is small and designated to be included with another connecting road in the future it has been 6 years. That space should have been addressed and included in the plotting phase, not left to further expansion. Spaces designated for future parks need weed control until park is built. I would appreciate sprinkler systems on parks & walkways programmed to run early morning 3-4 am or late night so one does not have to dodge the water when walking in the park or trail.
- ID 1246: Have city be not so litigious with its own residents. They spend more money fighting than trying to do the right thing and correct their mistakes. Almost like they can't admit they made a mistake. I'm aware of 3 such suits and wonder how many more there are. What a wase. In one, they spent well over \$250,000 rather than fix the problem when it would have cost less than 10% of that.
- ID 1247: More businesses downtown (the theater could be so fun). Shade structures on playgrounds (like Sp. Fork). Speed bumps by parks (esp. memorial park). Too many people fish on the beach @ the Barth. Pond. I would LOVE to see a Sprouts grocery, maybe in Allen's. Better shade at the splash pad.
- ID 1248: For me- fix streets & sidewalks on 4th N- no curb & gutter even. I rarely use any of the city's recreational facilities, shopping venues, etc. The city, I feel, has been so discriminating to me that I simply don't care anymore.
- ID 1249: Please limit the number of new housing units in Springville. I don't want Springville feeling like Orem. We like the small town feel.
- ID 1250: 4th S out to Walmart, redo the "horrendous" landscaping between the E & W traffic. Drip systems are not working well & thus a great number of the trees have died. Drip holes in plastic lines get plugged by CoCO3 when they are turned on & off over time. Ground looks awful, plant ground cover & put in pop-up sprinkler heads.

- ID 1251: Limit building of apartments because Springville is getting too crowded and losing the small town feel. Have more dining options.
- ID 1252: Have more things for teenagers to do. Winters are hard for them. We need more activity places- more options for restaurants.
- ID 1253: Just make our first responders "police, fire, & ambulance," know how important they are to the success of this city, to keep its citizens safe and the city keep its services good and efficient. I just feel our city Fathers are doing a great job. Thanks.
- ID 1254: Do not put high density housing on main street, specifically where Allen's is.
- ID 1255: Stop the high density housing complex(es). Get more shopping opportunities on the north side of Springville. Allow better food services in town. No more McDonalds! Fix traffic on 4th South!
- ID 1256: Revitalize downtown, especially the 4th South-Main Street corridor. A mixed use concept would be nice to invite some after hours activity. Springville recreational facilities are lacking, i.e. ballfields. The rec. department cannot sponsor activities that would invite tournaments and such to Springville to bring in revenue to area merchants. Our restaurant selection is seriously lacking.
- ID 1257: Have more restaurants- family friendly place for youth to hang out- bowling alley in Allen's old parking lot.
- ID 1258: Why do the parks and green spaces look like nobody cares anymore? Clean up the Dru Creel trail as promised. It looks worse every year.
- ID 1259: Springville will be a better place if there were more restaurants & stores like Costco etc.
- ID 1260: Reducing traffic congestion and making it safer to drive.
- ID 1261: Ordinance to limit or reg. noise reduction on 4x4's on Canyon Rd AND have more police with radar on Canyon Rd.
- ID 1262: Stop playing loud music at the Rec Center to hold classes in the gym area. Hurts hearing and interferes with enjoyment of the facility.
- ID 1263: Stop building so much high-density housing!
- ID 1264: ---
- ID 1265: Better maintenance of residential sidewalks.
- ID 1266: Widen all roads, do not let the builders get one way roads when 2 vehicles are parked on each side.
- ID 1267: Better communications as to activities taking place.
- ID 1268: I think every city needs to figure out ways to make owning a home an option for everyone. I fear for my children's future ability to afford a home.
- ID 1269: More businesses so we don't need to go to Spanish Fork so often.

- ID 1270: Provide more affordable housing.
- ID 1271: Connect the bike trails!
- ID 1272: It's really UDOT's problem. They need an I-15 access for Mapleton. 4th South is a mess at (unintelligible) times.
- ID 1273: More small businesses, especially retail and restaurants. Local transportation to be able to run errands in the city without driving.
- ID 1274: Stop building Industrial buildings! Keep the old town feeling with new housing developments.
- ID 1275: Make traffic better.
- ID 1276: Reduce crime and illegal drugs.
- ID 1277: Curb & gutter & sidewalk repair- in Plat A.
- ID 1278: Less traffic, less people.
- ID 1279: Lower tax rates on seniors.
- ID 1280: Listen to the people. Honor tradition.
- ID 1281: A large park, bigger playground for kids to play sports.
- ID 1282: More sit-down restaurants.
- ID 1283: Get rid of traffic on 400 South at shift change.
- ID 1284: Make the Allen's a Harmon's Grocery Store.
- ID 1285: Put more light poles on main throughways like 4 E.
- ID 1286: ---
- ID 1287: Give Sr. a tax break.
- ID 1288: Slow down new home developments.
- ID 1289: Lower property taxes.
- ID 1290: Reduce traffic on 400 South and Main Street.
- ID 1291: Springville needs a bowling alley, movie theater, teenage hangouts.
- ID 1292: More restaurants
- ID 1293: Adult & children, family friendly places. Allowing more shops, retail, restaurants, etc. People flock out of this city to go to places that have the amenities they need, no more pizza, fast food. Let's make Springville a place we all want to be a part of.
- ID 1294: Maintain agricultural & green space.
- ID 1295: ---
- ID 1296: Reduce main street traffic. Better election information. Upgrade downtown.
- ID 1297: Take better care of streets.

- ID 1298: Establish theater and cultural events.
- ID 1299: Encourage better local owned restaurants.
- ID 1300: Quit trying to make it a bigger city.
- ID 1301: Stop population from increasing!
- ID 1302: ---
- ID 1303: Stop building houses. More restaurants and stores.
- ID 1304: More police control of racing in the streets.
- ID 1305: More variety of places to eat. 3 McDonalds is too much.
- ID 1306: Personally, tell me why I can no longer be a lifeguard.
- ID 1307: More opportunities for eating. Activities for youth- places for dating activities.
- ID 1308: Get another freeway access to Mapleton. Do NOT put in any more roundaboutsteenagers do not know how to use them- they don't recognize STOP signs either!
- ID 1309: Install more speed limit signs on main thoroughfares and side streets.
- ID 1310: More sit down dining and food option varieties. Better traffic spread and less speeding.
- ID 1311: Reduce the traffic. Quit putting in large rental units.
- ID 1312: More recreational activities, like a bike trail or activities families can do outdoors.
- ID 1313: Get people to clean their yards & keep their dogs in their own yards & not barking for hours at a time.
- ID 1314: Improve traffic flow- especially on canyon road. Improve weed control and streetlights.
- ID 1315: Fix the length of the traffic lights. Especially the one at 1400 N and Main. Also add an arrow there to turn left (South). Too many people make decisions based on the duration of the light. I would also like to see more ways to get from Point A to Point B.
- ID 1316: Invite more businesses.
- ID 1317: I would like to see is show pride in our community by keeping up our streets (repaving fully) and by picking or mitigating weeds along our main streets (particularly 4th South).
- ID 1318: Need a traffic circle at 900 South 1750 E.
- ID 1319: More designated open space with accessible walking paths.
- ID 1320: Reduce population density.
- ID 1321: Put sidewalks on all streets.

- ID 1322: Get rid of the eyesore that is the Allen's Block. In 2019 we attended mtgs with a development firm with great plans. Nothing has happened and it is disappointing to see it as a used car lot and food truck stop. It is the first thing visitors see entering our downtown from the south. It is a big pile of junk, garbage, and weeds, but you seem to care more about junk, garbage, and weeds on residential property rather than making the entrance to our downtown look great.
- ID 1323: Do something with the Allen's parking lot!!! Having a used car lot/food truck lot in the heart of Springville makes it look really run down and like nobody cares about downtown Springville.
- ID 1324: Hire a whole new police force and find a way to bring the community together. Also maybe provide resources for people battling addiction.
- ID 1325: Continue to support emergency services... fire, police, & ambulance. Springville is a very good place to live because people care! Be good neighbors, be kind!
- ID 1326: Continue to add businesses.

#### 2023 SPRINGVILLE CITIZENS' VIEWPOINTS

#### Other Written responses provided by respondents

```
ID 8: Q32-5 "Retired"
```

ID 14: Q2b "don't know" Q7c "don't know" Q11e "don't know"

ID 15: Q21 "Life"

ID 19: Q14#2 "hiking Trail"; Q14#3 "hiking Trail"

ID 29: written on back of envelope: "I support raising taxes for better quality of life based on income."

ID 32: Q 8h. "Issue"

ID 39: Q32: "Retired"

ID 40: Q20: "N/A"

ID 44: Q6c: "Theft"; Q13o "Not if they get rid of older books/classics + buy new trendy books – thus far they don't seem to increase the collection, they often just replace older classics with newer, lower quality literature" Q14#2: "especially on sidewalks where kids ride bikes to school" Q16d. "great except theft – happens all the time [underlined]"

ID 49: Q2g: "w/ fiber!" Q32: "online"

ID 50: Q5h: "Do not know"

ID 53: Q19: "Prefer not to answer"

ID 53: Q20: "Prefer not to answer"

ID 53: Q27: "Prefer not to answer"

ID 53: Q28: "Prefer not to answer"

ID 53: Q34: "Prefer not to answer"

ID 54: Q32: "Bluffdale"

ID 55: Q27: "& one on the way"

ID 55: Q31: "got Laid off Because work slowed down But im going back soon"

ID 63: Q14: "high density housing", "secondary water supply", "electric scooters [unreadable word] - needs restrictions"

ID 64: Q29: "villas"

ID 65: Q6b: "The intersection by Walgreens from 4-7pm & 8-10am!"

ID 65: Q7c: "Don't really use"

ID 65: Q11n: "!"

- ID 69: Q17f: "!"
- ID 69: Q13z2,z1,g: "\*
- ID 69: Q10d,e,f: "N/A"
- ID 69: Q8e: "Not available near to me"
- ID 70: Q14#1: "irrigation water instead of culinary for yards"
- ID 75: Q10l (Snow removal) "Used to be very good but not last year." Q11 J (Walking and biking paths): "Need more."
- ID 76: Q10a "I was pretty mad about a traffic Ticket I recently received in town. I did not think it was deserved."
- ID 77: Q14#3 "Population"
- ID 79: Q11q "Never been"
- ID 88: Q31: "yes"
- ID 96: Q37: "By railroad tracks... p.s. way too long of a survey"
- ID 107: Q31: "1. Yes and 5"
- ID 108: Q20: "19/"
- ID 113: Q22: both option "some college" and "associate degree" were selected
- ID 113: Q29: "Condo"
- ID 114: Q10a-f: "not aware" Q11g-j, l-n, p-q: "not aware"
- ID 123: Q14#1: "and take or pets too."
- ID 126: Q14#2: "increase pedestrian trails paths" Q14#3: "access to interstate for mapleton residence"
- ID 129: Q14#1: "Reducing crime (K) Already do a good job" Q14#2: "Improving H2O (W) It is great now" Q14#3: "developing Golf course (It is already Great)
- ID 131: Q6a: "Speeding"
- ID 131: Q10m: "Need one on 950 E Center St"
- ID 131: Q13q: "Speeding on Center St"
- ID 131: Q21: "Wife 30 yrs"
- ID 132: Q14 #1 "Library" #2 "Library" #3 "Library"
- ID 132: Q25: Respondent marked yes and no half-way each and wrote, "-waiting for Google on our street."
- ID 136: Q11: g had a "4" but it was erased. n had a "5" that was erased.
- ID 139: Q14: #2: "Increasing police in downtown and neighborhoods" "#4 Do something about the train passing by our home Really #1 priority but no reference to it."

- ID 139: Q16 g "1=noisy train with loud whistle 5=when no train passing by" "Our own development parks Springville doesn't have parks on west side by us
- ID 140: Q33 "3 [circled] sometimes"
- ID 142: "A/[scribbled out] 4th E/and main is nuts!"
- ID 145: Q1c-d and Q2b: "no children" Q9o: "To many" Q25: "not yet"
- ID 146: Q9a,b,f: "IDK" crossed out all of Q9 then wrote "No opinion on this section-I just haven't lived here long enough" Q13o: "Digital access!" Q14#3: "Reduce illegal drug availability" Q23: "EuroAsian mix"
- ID 155: Q14#3 "housing"
- ID 156: Next to Q2h "Park tables need cleaning" Q14#3 "More crossing guards for kids" ID 162: Q14#3 "increasing low-cost housing"
- ID 163: Q14#1 "traffic flow" 14#2 "crime" 14#3 "utilities
- ID 163: Q 31: "3" and "4" were both circled
- ID 164: respondent had marks on the paper not indicating anything in particular. As seen on question 9, 10, and 11.
- ID 164: Q 14#3 "water W-X"
- ID 165: Q11 h-j "no opinion"
- ID 170: Q14 #1 "arts/ cultural events (space & frequency) other than SMA" #2 "trash and weed control along Hobble Creek" #3 "d. Pioneer Museum needs an elevator"
- ID 171: Q14 #1 "Reducing Homes with Junk and weeds" #2 "Bring more business to Downtown Springville nice Restaurante Bowling Alley" #3 "more recreational Facilities Besides golf and rec center"
- ID 171: Q31 "4. husband works still". 32 "2. Husband" 33 "2 no"
- ID 177: Q8 "(Medical challenges! This section not really applicable)"
- ID 177: Q10 "(services excellent, costs too high)
- ID 177: Q31 "7 self-employed!"
- ID 178: Q8: "visited Pioneer museum- 6"
- ID 178: Q10: "Pioneer museum- 3- need ADA Access"
- ID 179: Q14#1: "Specifically the weird roundabout you added on Canyon Road"
- ID 181: Q11c & h: "N/A"
- ID 182: Q14#1/#3: "Traffic" "Water"
- ID 188: Q11h "N/A Don't know"
- ID 189: Q19: "71" next to the 'male' category

- ID 193: Q14 #1 "better water supply" #3 "library books"
- ID 273: Q10 " This is too long. Lost interest
- ID 274: Q17f " City does not keep their areas clean
- ID 289: Q14 1, 2, 3: "Shopping" "Shopping" "Shopping"
- ID 295: Q17e: "For city, not private citizens"
- ID 296: Q32: "Brighton, UK"
- ID 298: Q8k: LOTS OF OUTDOOR pickleball
- ID 300: Q5d: "(THX TO FACEBOOK COMMUNITY GROUPS)"
- ID 300: Q9p: the word 'new' is circled and written by it is "DIFFERENT! WE AHVE 3 MCDONALDS, 12 PIZZA PLACES, A DOZEN CREDIT UNIONS... LETS GET A CHIPOTLE, PANDA EXPRESS, CHICK-FIL-A...
- ID 300: Q14 #1 "FIRE/EMs" #2 "POLICE" #3 "TRAFFIC (ESP. 400 S)"
- ID 300: Q17a: the word 'new' is circled
- ID 302: Q17b: "What does this even mean?!?
- ID 303: Q32: 5 was circled "Remote"
- ID 304: Q13o: "(NOT LBGTQ BOOKS!)" Q13u: "NOT LBGTQ TEACHING/PROGRAMS)
- ID 305: Q9p: to many already
- ID 314: Q14 #1 "Improve water + sewer service + costs" #2 "Sewer in older homes" was crossed out and "Develop better parks" was written below it #3 "Recreation activities for later in the evening."
- ID 315: Q34: None of your business
- ID 316: Q16g: Train problem
- ID 319: Q14 #3 "more parks"
- ID 319: Q31 "self employed"
- ID 319: see survey. Area is circled and says "need a light" with arrows.
- ID 321: Q10l: Main streets-V. Good side streets-not so much
- ID 322: Q6a 5 is circled and "speeding" is written next to it.
- ID 322: Q11q 5 is circled and "wish there weren't leaches" is written next to it.
- ID 322: Q32 5 is circled with "Husband pilot based in Seattle" written next to it.
- ID 324: Q34: "Not saying"
- ID 329: Q14 #3 "Increase police Presents"
- ID 331: Q17f: 5 is circled with "!!!!" written next to it.

- ID 332: Q2b: "NA" Q5i: "NA" Q6: 5 is circled with "400 South" written next to it. Q6g: "NA" Q9: "not familiar enough to make judgment" Q10a-f: "haven't utilized these" Q16f: 3 is circled with "Sage Creek Elementary" written next to it.
- ID 337: Q2b: "NA"
- ID 339: Q13n: 1 and 5 circled with "if raquetball at rec center" pointing to the 5. Q14\_1: "Springville Performing Art Center" Q14\_2: Art performances, shows, showcase 'Art City'" Q14\_3: "traffic flow. west side" Q14\_[4]: "weed control. Road improvement" Q16j: "we have Reams that's it" Q17: "teenagers have no place to gather. not just sports"
- ID 340: Q5: "fairly new resident-don't know much about city development" written below question response options. Q9a: underlined "air quality" in question stem and wrote "Air" about the 2 they circled. Q9m: "People drive 50+ mph on 400 S going west!" next to the 1 they circled. Q11: "- except for June 2023 trash was always overloaded and blowing across the park!" written under question response options. Q22: checked "High School Diploma" "Some College" and wrote "working on currently" in "Bachelors Degree" section. Q23: checked "White and "Native American"
- ID 341: Q20: marked "19X"
- ID 342: Q6: "-Apartments to 'own' could build community and greater care. -high density housing does NOT build community, just transient neighbors." Q8b: circled 5 and wrote "unless golf counts" in the response options. Q13f: "??? Not sure...." and written off to the side "Civil....theater? Band? Choir?" Q14\_1: "i....keep the art city title...and excel in it!" Q14\_2: "s. Low income home ownership" Q14\_3: "c. We need good safe programs that are run well." Q17c: "only ownership." Q18: "unless I don't want them as a neighbor "Q33: "hybrid remote and office"
- ID 344: Q1c-e "N/A" Q2b "N/A" Q6n "N/A" Q10b, e "N/A" Q11a,b,h "N/A" Q11f, I "I don't know" Q13o "audio books" Q14 #1 "traffic" #2 "less murder" #3 "senior services" Q18 "I like that it's a small town"
- ID 345: Q1c-d "N/A" Q2b "N/A" Q14 #2 "reducing drug use/ sells" Q16 "I/we live in 55+ community"
- ID 346: Q9f "Too much" Q10 "I have no right to pass judgement on services I have never used" Q13 c-d, h-j, n-r, u "Zero (0)"
- ID 347: Q37 "Im on 200 E about 300 N"
- ID 350: Q6: "We are a growing city... we have to be ahead of growth" written on the side of the sub-questions. Q8d: "back surgery" written next to sub-question. Q8k: "Cancer" written next to sub-question. Q11e: star drawn next to sub-question. Q16k: "\*need for additional curb & gutter" written underneath the sub-question.
- ID 354: 14\_1: "traffic" 14\_2: "less homes built & not tiny lots" 14\_3: "building lots are smaller than previously=crowded housing!"

- ID 355: 14\_3: "police presence especially with underage use of motorized vehicles on city streets by minors" 21: wrote "3" and wrote "We lived in Mapleton for 30 years so are very familiar with Springville City. We worked in Springville." in margins next to it.
- ID 356: 2g: "Don't have yet" 11f: "Never used it" 11p: "Never used it" 37: "Thanks for giving me this opportunity to respond. We moved from Orem nine years ago due to traffic congestion. Please don't let it happen here."
- ID 357: 5c: put an arrow pointing up to 5b. 6h: wrote "THE OLD SHOPPING CTR" in margins. 13d: "SPLIT THESE" [likely meaning ask about preserving historic buildings and preserving historic neighborhoods in different questions]. 17b: wrote "OLD ALLEN'S SHOPPING CTR" in margins.
- ID 363: 13: "Cross thru means- I don't know" with answers c, e, g, h, l-p, and u crossed out. 14#1 "traffic" #2 "weed control" #3 "business crowding"
- ID 364: 14#1 "traffic" #2 "change how traffic lights work" #3 "Not enough police patrol"
- ID 365: 14#1 "housing" #2 "drugs" #3 "crime"
- ID 366: 2b "NA" 13s "NO!" 17c "NO"
- ID 367: 14#1 "crime/drugs" #2 "street/sidewalks" #3 "reduce junk" 31 "7 Disabled"
- ID 369: 14#1 "traffic flow" #2 "drugs" #3 "Services Seniors" 21 "36 total- years in between came back for family"
- ID 372: 14\_1: "Acquiring more open space land. We are losing our small town feel." 14\_2: "Preserving historic buildings" 14\_3: "More activities for seniors"
- ID 374: 6i-m: wrote "But natural gas rates are too high!" in margins. 10b: wrote "<-?" off to the side. 10-11: wrote "You should have a "N/A" or "Don't Know option!" in margins. 14\_1: wrote "y" on the line with "like Spanish Fork does" and an arrow pointing to the "y" underneath. 14 3: "Do something with the old Allen's site at 400 S & Main!"
- ID 375: 25: checked "yes" and wrote "but it is pathetic" in the margins.
- ID 377: 14\_3: "improving water supplies"
- ID 378: 26: underlined "Facebook" and checked "yes" box. 29: checked "Other" and wrote "manufactured" above the line. 30: checked "own" and wrote "rent the lot my house is on" below the line.
- ID 379: 6q: circled "5" and wrote "+++" in the margins. 15a: circled "0" and wrote "Cost too much" next to this line.
- ID 381: 2b-c: wrote "N/A" in the margins. 4: didn't circle anything and wrote "N/A" Age 95" in the margins. 6e-d: wrote "N/A" in margins. 7b-c: wrote ">?" in margins. 13: wrote "I am 95 years old so have no idea!" 19: wrote "95" in "female" box. 34: wrote "none of your business!!!" under question.
- ID 382: 1c-e: wrote "> n/a" in margins. 2b: wrote "n/a" in margins. 2f-g: wrote "?" next to both items. 6c-f: wrote "> don't know" in margins. 6i-l: wrote "? I don't really know compared

to other cities" in margins. 7c: wrote "? don't use" in margins. 9: wrote "I'm just not really aware of what govern. is doing here..." in margins. 10a-f: wrote "> never had to use" in margins. 11a-e: wrote "> haven't used" in margins. 11g: wrote "- haven't used" in margins. 11h: circled 6 and wrote "? been a few yrs." in margins. 11i: wrote "-don't use" in margins. 11n: circled 3 and wrote "-for adults" in margins. 11o-p: wrote "-don't use" next to both items. 14\_1: "traffic" 17a: circled 2 and wrote "is it needed?" in margins. 17d: wrote "?" in margins. 17g: wrote "?" in margins. 21: wrote "8+" 32: circled 5 and wrote "Draper + work from home parttime"

ID 383: 2b: circled 5 and wrote "?" in margins. 6b: circled 3 and wrote "only at certain times of day" in the margins. 9g: circled 2 and wrote "not much can be done" in the margins. 11a: circled 4 and wrote "/don't know" in margins. 11f,n,o: circled 4 and wrote "don't know" in margins of each item. 13e: circled 3 and wrote "what does 'develop' mean" in margins. 13t: circled 4 and wrote "snow removal" in margins. 16g: circled 6 and wrote "dogs barking." in margins. 17b: circled 4 and wrote "what is downtown?" in margins. 26: checked "yes" box and wrote "my wife does" in the margins.

ID 384: 14 1: "S-home prices" 20: "19X"

ID 386: 34: "NYOB" circled.

ID 388: 7c: circled 5 and had "N/A" on "bus service" line.10a-e,p: did not circle any number, just wrote "NA" on each line. 13w: circled 5 and wrote "Pressure" in the margins.

ID 394: Q10: b, c, e: N/A

ID 394: Q11: a: N/A

ID 397: Q14 1: "get a fire truck that can reach 2 story house." Q20: "19X"

ID 398: Q6: n: "We are so behind Spanish Fork baseball field" Q9: f: "far behind Spanish Fork &

Payson" Q11: b: "Spanish Fork & Payson are ahead of us" Q11: n: Baseball fields & softball fields, IF you build they will come

ID 399: Q14: "-> no more low income housing Springvilles West Side!!"

ID 401: Q7c: "?" Q10d-f,o-p: wrote "?" next to each. Q11: created own category of "DON'T KNOW" and marked that option for 11a-f, h, l-q.

ID 403: Q6: added option "T. CARS, RVS ON STREET OR PROPERTY" and circled and underlined "5". Q7b-c: wrote "?" by both options. Q10: wrote "?" next to a, b, d, and e. Added option "Q. CARS STORED OR PARKED" and circled "7". Q11: wrote "?" by c, n, and o. Wrote "TOO MANY VEHICLES" next to 11e.

ID 405: Q14: #1 "TRAFFIC" 2"CRIME"

ID 409: 16h: "too bright!" Q20: "19X"

ID 410: 9: "This is not a good question. The answer options don't mean much." 13f: "5 as long as you don't build on it." 13p "4 How is this different from "e"?" 14: "#4 b."

ID 411: 6b "400 South" 6h "Allens Block" 6m "Recycle each week!"

ID 412: 3e: "who knows?"

ID 420: 14 #2 "traffic" #3 "police presence"

ID 424: Q32: "Ephraim, UT"

ID 428: Q1c-d: "no opinion" Under Q1 wrote "lived here 10 years. Moved from LA to here | now age 83" Q2b: "? no opinion" Q6r: underlined sub-question and wrote "ugh!!" next to it. They circled "5" and wrote "--Big Problem now & future" in margins. At the bottom of Q6, respondent wrote "I wanted a nice Bedroom Community" Q7b: "don't need" Q7c: "don't use" then wrote "no opinion" in between 7b and 7c. Q9: wrote "Keep the deer" between 9a and 9b. Q10b-f: circled "4" and wrote "no experience" next to the column. Q11e: "Hi density houses!" Q11h: "I hear it's great" Along margins of page 4: "- I don't use most of these:" "\*We need better internet service" "-Main Street crowded during rush hour traffic." "-Kids banged on door & scared us! Ran off & we did not see who it was." Q13a-b: circled 4 and wrote "1600 So off ramp needed" in margins. Q13s: wrote "\$0.00" next to sub-question, circled "1" and wrote "send them to SLC or L.A. or NYC or Chicago" on margins to the side. Q14 2: "Protect! Safety & Emergency Response" Q14 3: "1600 So offramp & related roads to reduce traffic." Q18: circled "9" and wrote "But hi density housing a concern." in margins. Q21: next to response wrote "grandmother born here" Q22: checked "Bachelors Degree" and wrote in "CPA" in "Masters Degree" box and "Bus[iness] Owner" in "Ph.D., M.D., J.D., etc." box. Q25: checked "yes" and wrote "But poor" next to the box and "Comcast cable & not reliable" in margins. Q32: "Los Angeles" Q33: circled "yes" and wrote "& fly" next to it.

ID 430: Q34: "NA"

ID 431: Q37: "PLANT TREES (EVERGREENS) IN SW INTERSECTION OF 115 + 2000 W. DOT PROPERTY + REPAIR CHAIN LINK FENCES + PICK UP TRASH. DO MORE TO PROMOTE ARTISTS AND ART COMMUNITY IN ART CITY FOCUS ON LOWER DENSITY RESIDENTIAL PROJECTS AND IMPROVE ARCHITECTURE ON COMMERCIAL + INDUSTRIAL BUILDING THAT ALL LOOK LIKE BARRACKS + BUNKERS.

ID 433: Q13u: "the library is already doing awesome!"

ID 435: Q14 #1 "Indoor Art Center" #2 "Police" #3 "Fire"

ID 436: Q8 "Moved in 2023" Q14 #1 "Pedestrian & bike trails" #2 "Parks" #3 "Reduce Traffic on Rush hour" Q15 "LOVE the service! Such nice people!"

ID 437: Q4c "They are pretty dark @ night" Q11d "!!!"

ID 438: Q16g "Trains! All night!

ID 439: Q14: #2: "Create more shopping/restaurant [unreadable text]" Q25: "Average speed xfinity debating about google"

ID 441: Q17: c: "BUT NOT high density!"

ID 446: Q20: "19X"

ID 446: Q32: "NA": Q33: "NA"

- ID 448: Q20: "19X"
- ID 450: Q1: c & d: "N/A" Q2: b: "N/A"
- ID 452: Q3: c: "N/A, I live far away from the hillsides": Q15: "f. Power dept. 7" Q16: i,j,k: "This is what I have chose. It doesn't bother us" Q17: b: "Depends"
- ID 455: Q2e: "N/A" Q8d "I don't GOLF" Q28 options "divorced" and "widowed" are both marked
- ID 456: Q14 #1 "traffic flow" #2 "Parks" #3 "trails"
- ID 459: Q21 "all"
- ID 460: Q6o "Canyon View Rd + HWY 97" Q7c "?" Q29 "apartment (3-4 units)" has a check by it, but "other" is also circled and written "55+"
- ID 461: Q2a "Except for that lot south of powerplant that's an eyesore" Q5h "New roundabout heading up to the canyon is a joke" Q7e "depends on the day"
- ID 467: Q14 1: "Traffic" Q14 2: "Junk + weeds on private property"
- ID 475: Q14 3: "Different Fire Chief"
- ID 476: Q16g: circled "1" and wrote "Train" next to it. Q31: circled "1" and "2" Q32: circled "Provo" and wrote in "Lindon" for the "Other (city?)" option.
- ID 477: Q25: "WAITING FOR FIBER"
- ID 479: Q14 #3 "Preserving Historic Buildings- Especially the Springville Pioneer Museum
- ID 480: Q14 #1 "Reducing traffic/ and traffic flow"
- ID 481: Q13f "? Why so you can build on it or leave it open space.?" 13j "This is Art city" Q22 Associate degree, Bachelor's degree, and Master's degree are all marked. Q34 "much less"
- ID 482: Q10f & 10l "IDK" Q14 #1 "Traffic control on N. Millpond Dr." #2 "Roundabout would be nice" #3 "more road safety for children"
- ID 483: Q90 "traffic flow" is circled and respondent marked a 2. Q32 "Dugway" (West of Utah and SL counties)
- ID 485: Q33 "1. Sometimes"
- ID 486: Q5h "living next to a poop plant how to fix it?" Q9a: 'air quality' is underlined "poop air is bad" Q9p "we need more than banks + Taco's :)" Q16j "Spanish Fork you mean?" Q22: 'high school diploma' and 'some college' are both checked
- ID 489: Q28: both 'divorced' and 'widowed' are checked
- ID 491: Q14 #1 "Trails" #2 "Traffic" #3 "Improved pedestrian activity! Safety downtown
- ID 492: Q14 #1 "imrpove water"
- ID 493: Q7c: "Too costly + underused" Q10c-e "Need Full Time" m "Too much" Q11b,d "TOO COSTLY" i "DON'T MANDdate" n "NOT IN Perview" q "STOP Ticketing cars" Q13 "DON'T

RAISE TAXES FOR ANY OF THIS." Q14 #1 "Full Time FiRe persoNel" #2 "Walen Ensure" #3 "STreeTs unclogged And Repaired" Q16h "Too much" k "Totally Repave if Google etc.

Tears up streets" 17e "Stop issuing bldg permits BeFoRe limiTing 4S." f "iT's good now" g "FiRe + AmBulance" 20 "1950's" 21 "Near 20" 26 "not Really" 27 "4-5"

ID 498: Q32: "All of the above"

ID 499: Q31: --marked "retired" as well as "employed in a part time job for pay", coded according to "employed in part time..." bc #32 & #33 were filled out according to it

ID 503: Q14 3: "z1, z2"

ID 504: wrote under Q2: "It would be nice if they had Bathrooms in Parks."

ID 505: Q14 1: "TRAFFIC CONTROL"

ID 507: Q14: #3: "B D" Q16: k: "[with a drawing] 1700 E "the dip" Mapleton [seems to represent some bumps on a certain route to Mapleton] Q19: "thanks for only having 2 options" Q32: "Self emp. Service Business

ID 508: Q37: "[marked on the map where the dogs are and wrote:] [unreadable word] next to barking dog 5"

ID 509: Q11: d: "wish it was cheaper" Q15: a: "too expensive"

ID 510: Q8: p: "But hate all new businesses" Q13: c: "lacrosse program for youth" Q31: answers homemaker and employed part time and then filled out 32 according to part time so I coded as employed part time

ID 511: Q9: g: "Actually creates cong." h: "Does not maintain detention Pond at Canyon" Q10: k: "Anti-solar & anti-elec vehicles" Q13: l: "become electric vehicle friendly golf courses" Q14: near the word funds which was circled: "EFFORT" Q17: c: "Private sector issue" d: "Don't we have enough taxed our future already!" e: "Get more water with the Utah Initiative" Q14: #1: "Q&R"

ID 512: Q31: "semi-retired" but proceeded to answer according to employed part-time job

ID 513: Q2: a: "+"

ID 516: Q14: #1: "Traffic" #2: "Road" #3:"Parks"

ID 519: Q6: a: "Speeding" Q14: #2: "Police presence" #3: "Save historical buildings"

ID 520: Q23: "Caucasian"

ID 521 (wrote retired then filled out 32&33, coded as retired): Q32: "sundance- consultant" Q33: "2-no"

ID 522: Q16: d: "The only issue is Diamond's Greenhouse weeds on the south side" Q17: c: "Mass apt complexes bring crime." Q31: "Business owner" Q37: (marked an 'x' between canyon road & 1300 East) "Main" (indicating owning 2 houses)

ID 525: Q14: #1 "City parks"

ID 527: Q6: b: "especially @ rush hour" h: "Allen's parking lot"

- ID 539: Q14\_1,-Q14\_3: "No more residential structures!"
- ID 542: Q14 2: "Family Activities"
- ID 545: All blank qestions are non of your bussiness
- ID 560: Q14 2" Cheeper water; Q14 3: Better parks
- ID 570: Q14\_3: Improve police office quality
- ID 593: Q14-1. Q14-2, Q14-3 "Ambulance
- ID 630: Q14 1 "Flood control"
- ID 631: Q14 1 "Road dafety for pedistrians raised crosswalsk protected crosswalks
- ID 648: Q14 2 Speed control
- ID 663: Q16a "I live in private community"
- ID 664: Q14 3 Public safety fire/police
- ID 674: Q14 3 Trafic light at 400 E and Highway 89.
- ID 693: Q14 3 Grafitti
- ID 716: Q14 3: Activities for kids
- ID 719: Q14 1: Barkign dogs noises; Q14 3: K-12 Programs
- ID 742: Q14 3: Lower property tax
- ID 1203: Q14 1 streets: Q14 2 buildings; Q14 3 water; Q32 all over
- ID 1205: Q14 1 speed control; Q14 2 noisy vehicles; Q14 3 parking
- ID 1239: Q14 1 sidewalks; Q14 2 children programs; Q14 3 streetlights
- ID 1241: Q14\_public pickleball courts; Q14\_2 get rid of smelly air; Q14\_3 fill pot holes more often
- ID 1244: Q32 remote
- ID 1257: Q14 1 traffic speed control
- ID 1258: Q14\_1 parks; Q14\_2 police; Q14\_3 code enforcement
- ID 1275: Q14 3 increase police presence
- ID 1278: Q14 1 sidewalk; Q14 2 street parking; Q14 3 curb and gutter (unintelligible)
- ID 1279: Q14 1 traffic; Q14 2 population no more; Q14 3 no more housing
- ID 1290: Q14 1 no more funds; Q14 2 no more funds; Q14 3 no more funds
- ID 1301: Q14 3 control of city property
- ID 1305: Q14\_3 reducing junk and garbage around homes, increasing weed control in the city
- ID 1307: Q32 WAS Springville

ID 1308: Q32 Spanish Fork and Orem

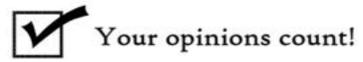
ID 1320: Q14\_1 traffic

ID 1323: Q32 remote work

## **2023 SPRINGVILLE CITIZENS' VIEWPOINTS**

**Copy of Original Paper Questionnaire** 

# Springville Citizens' Viewpoints



1. To start, we would like to know how you feel about Springville as a place to live. Please circle the number that best reflects how you rate each of the following aspects of Springville: (circle your answer)

		Extremely	Very		Just		Very	Extremely
	·	Poor	Poor	Poor	Average	Good	Good	Good
a.	the overall quality of life in Springville	1	2	3	4	5	6	7
b.	the overall quality of your neighborhood $\dots$	1	2	3	4	5	6	7
c.	Springville as a place to raise young children	1	2	3	4	5	6	7
d.	Springville as a place to raise teenagers	1	2	3	4	5	6	7
e.	Springville as a place to retire	1	2	3	4	5	6	7

2. Please rate each of the following characteristics of Springville: (circle your answer)

		•						
		Extremely	Very		Just		Very	Extremely
		Poor	Poor	Poor	Average	Good	Good	Good
a.	the overall appearance of the city	1	2	3	4	5	6	7
b.	the quality of K-12 schools in Springville	1	2	3	4	5	6	7
c.	opportunities for leisure time activities $\ldots$	1	2	3	4	5	6	7
d.	shopping opportunities	1	2	3	4	5	6	7
e.	recreational opportunities	1	2	3	4	5	6	7
f.	opportunities to attend cultural activities $\dots$	1	2	3	4	5	6	7
g.	access to high speed internet service	1	2	3	4	5	6	7
h.	the quality of city parks	1	2	3	4	5	6	7

3. How safe do you feel from the following happening to you in Springville: (circle your answer)

		Extremely Unsafe	Very Unsafe	Somewhat Unsafe	Neither Safe nor Unsafe	Somewhat Safe	Very Safe	Extremely Safe
a.	violent crimes (assault, rape, robbery, murder)	1	2	3	4	5	6	7
b.	property crimes (burglary, theft, vandalism)	1	2	3	4	5	6	7
c.	hillside fires near your home	1	2	3	4	5	6	7
d.	flooding	1	2	3	4	5	6	7
e.	earthquakes	1	2	3	4	5	6	7

4. How safe would you feel walking alone at night: (circle your answer)

		Extremely Unsafe	Very Unsafe	Somewhat Unsafe	Neither Safe nor Unsafe	Somewhat Safe	Very Safe	Extremely Safe
a.	in your neighborhood	1	2	3	4	5	6	7
b.	in Springville's downtown area	1	2	3	4	5	6	7
c.	in Springville parks	1	2	3	4	5	6	7

#### 5. Please circle how much you disagree or agree with the following statements: (circle your answer)

		Neither Strongly Agree no				Strongly
	'	Disagree	Disagree	Disagree	Agree	Agree
a.	I receive good value for the city taxes I pay	1	2	3	4	5
b.	I am aware of the overall direction that the city is taking	1	2	3	4	5
c.	I am pleased with the overall direction that the city is taking $\ldots$	1	2	3	4	5
d.	I am well informed on the major issues in Springville	1	2	3	4	5
e.	Springville's government welcomes citizen involvement	1	2	3	4	5
f.	Springville's elected officials care what people like me think $\ldots$	1	2	3	4	5
g.	I feel included as part of the Springville community	1	2	3	4	5
h.	my local tax dollars are being spent wisely	1	2	3	4	5
i.	my local government responds promptly to citizen concerns	1	2	3	4	5

#### 6. To what degree do you feel the following are a problem in Springville: (circle your answer)

	· ,			. ,		
		Not a	Minor	Important	Major	Extreme
		Problem	Problem	Problem	Problem	Problem
a.	traffic in neighborhoods	1	2	3	4	5
b.	traffic on the city's main streets	1	2	3	4	5
c.	crime	1	2	3	4	5
d.	drugs	1	2	3	4	5
e.	gangs	1	2	3	4	5
f.	graffiti	1	2	3	4	5
g.	underage drinking	1	2	3	4	5
h.	physical appearance of downtown Springville	1	2	3	4	5
i.	city taxes	1	2	3	4	5
j.	water rates	1	2	3	4	5
k.	electric rates	1	2	3	4	5
l.	sewer rates	1	2	3	4	5
m.	garbage collection rates	1	2	3	4	5
n.	lack of recreational activities for families	1	2	3	4	5
0.	street repair (potholes, crack repair, etc.)	1	2	3	4	5
p.	population growth	1	2	3	4	5
q.	too much commercial development	1	2	3	4	5
r.	high density residential growth	1	2	3	4	5
s.	Junk, garbage, and weeds around homes	1	2	3	4	5

#### 7. Please rate each of the following characteristics of Springville: (circle your answer)

		Extremely Poor	Very Poor	Poor	Just Average	Good	Very Good	Extremely Good
a.	dining out options	1	2	3	4	5	6	7
b.	employment opportunities	1	2	3	4	5	6	7
c.	bus service	1	2	3	4	5	6	7
d.	drinking water quality	1	2	3	4	5	6	7
e.	water pressure in your home	1	2	3	4	5	6	7
f.	power system reliability	1	2	3	4	5	6	7
g.	shopping opportunities	1	2	3	4	5	6	7

#### 8. In 2022, about how many times have you or other household members done the following: (circle your answer)

		0 Times	1-4 Times	5-9 Times	10-19 Times	20-29 Times	30+ Times
a.	used the Springville public library	1	2	3	4	5	6
b.	visited a Springville City park	1	2	3	4	5	6
c.	accessed the Springville City website	1	2	3	4	5	6
d.	played golf at the Hobble Creek Golf Course	1	2	3	4	5	6
e.	used a Springville pedestrian or bike trail	1	2	3	4	5	6
f.	visited Kelly's Grove, Rotary Park, or Jolley's Ranch Canyon Park	1	2	3	4	5	6
g.	taken trash to the waste transfer facility	1	2	3	4	5	6
h.	taken yard waste to the city's compost facility	1	2	3	4	5	6
i.	visited the Springville Art Museum	1	2	3	4	5	6
j.	visited the Springville Senior Center	1	2	3	4	5	6
k.	visited the Clyde Recreation Center	1	2	3	4	5	6
I.	taken children to the Springville Civic Center splash pad	1	2	3	4	5	6
m.	visited Wayne Bartholomew Family Park and Pond	1	2	3	4	5	6

#### 9. Please circle how much you agree that <u>adequate measures</u> are being taken by the Springville City government to:

(circie )	your answer)	Strongly Disagree	Disagree	Neither Agree nor Disagree	Agree	Strongly Agree
a.	protect the natural environments of Springville (open space, air quality, water supplies and quality, etc.)	1	2	3	4	5
b.	protect the economic health of Springville	1	2	3	4	5
c.	protect your quality of life	1	2	3	4	5
d.	provide access to services for disabled residents	1	2	3	4	5
e.	prepare the community for an emergency	1	2	3	4	5
f.	provide recreation opportunities in the community	1	2	3	4	5
g.	reduce traffic congestion	1	2	3	4	5
h.	maintain public infrastructure (such as roads, bridges, water and sewer lines, public buildings, etc.)	1	2	3	4	5
i.	control graffiti	1	2	3	4	5
j.	reduce juvenile crime	1	2	3	4	5
k.	reduce drug activity	1	2	3	4	5
I.	reduce vandalism	1	2	3	4	5
m.	reduce speeding on neighborhood streets	1	2	3	4	5
n.	revitalize older neighborhoods	1	2	3	4	5
0.	provide good neighborhood planning for new developments (access to parks, open space, traffic flow)	1	2	3	4	5
p.	encourage new businesses to locate in Springville	1	2	3	4	5

#### 10. How would you rate the quality of each of the following Springville City services: (circle your answer)

		Extremely Poor	Very Poor	Poor	Just Average	Good	Very Good	Extremely Good
a.	police services	1	2	3	4	5	6	7
b.	police response times	1	2	3	4	5	6	7
c.	fire services	1	2	3	4	5	6	7
d.	emergency medical/ambulances	1	2	3	4	5	6	7
e.	ambulance response times	1	2	3	4	5	6	7
f.	animal control	1	2	3	4	5	6	7
g.	condition of streets and road surfaces	1	2	3	4	5	6	7
h.	garbage collection	1	2	3	4	5	6	7
i.	water services	1	2	3	4	5	6	7
j.	sewer services	1	2	3	4	5	6	7
k.	electric services	1	2	3	4	5	6	7
I.	snow removal	1	2	3	4	5	6	7
m.	street lighting	1	2	3	4	5	6	7
n.	condition of sidewalks	1	2	3	4	5	6	7
0.	library services	1	2	3	4	5	6	7
p.	Springville Art Museum	1	2	3	4	5	6	7

#### 11. How would you rate the quality of each of the following Springville City services: (circle your answer)

		Extremely	Very		Just		Very	Extremely
		Poor	Poor	Poor	Average	Good	Good	Good
a.	cemetery	1	2	3	4	5	6	7
b.	recreation programs and classes	1	2	3	4	5	6	7
c.	services to seniors	1	2	3	4	5	6	7
d.	recreation center	1	2	3	4	5	6	7
e.	city planning and zoning	1	2	3	4	5	6	7
f.	Springville City's website	1	2	3	4	5	6	7
g.	city campgrounds in Hobble Creek canyon	1	2	3	4	5	6	7
h.	Hobble Creek Golf course	1	2	3	4	5	6	7
i.	residential recycling programs	1	2	3	4	5	6	7
j.	walking and biking paths	1	2	3	4	5	6	7
k.	trash and weed control on private property	1	2	3	4	5	6	7
l.	yard waste compost facility	1	2	3	4	5	6	7
m.	flood control	1	2	3	4	5	6	7
n.	city sponsored sports programs	1	2	3	4	5	6	7
ο.	quality of the online bill-paying service	1	2	3	4	5	6	7
p.	the Springville Civic Center splash pad	1	2	3	4	5	6	7
q.	Wayne Bartholomew family park and pond $\ldots$	1	2	3	4	5	6	7

12.	Overall, how would you rate the quality of services provided by	Extremely Poor	Very Poor	Poor	Just Average	Good	Very Good	Extremely Good
	Springville City? (circle your answer)	1	2	3	4	5	6	7

13. Below are some suggestions that Springville citizens have mentioned as possible ways to improve the City. What priority level do you think the City should give to requests for <u>additional</u> funds to make each of the suggested improvements? (circle your answer)

		Very Low	Low	Moderate	High	Very High
	spend additional funds for:	Priority	Priority	Priority	Priority	Priority
a.	improving traffic flow	1	2	3	4	5
b.	reducing traffic	1	2	3	4	5
c.	providing additional youth recreational sports programs	1	2	3	4	5
d.	preserving historic buildings and historic neighborhoods $\ldots \ldots$	1	2	3	4	5
e.	developing more neighborhood parks	1	2	3	4	5
f.	acquiring more open space land	1	2	3	4	5
g.	improving pedestrian and bike trails	1	2	3	4	5
h.	increasing services for seniors	1	2	3	4	5
i.	adding more space for arts/cultural events	1	2	3	4	5
j.	increasing art in public places	1	2	3	4	5
k.	reducing crime.	1	2	3	4	5
l.	providing additional transportation options	1	2	3	4	5
m.	reducing illegal drug use	1	2	3	4	5
n.	providing additional adult recreational sports programs	1	2	3	4	5
0.	increasing the library's book collection	1	2	3	4	5
p.	developing additional parks	1	2	3	4	5
q.	increasing police presence in your neighborhood	1	2	3	4	5
r.	increasing police presence in downtown areas	1	2	3	4	5
s.	increasing housing for low or moderate income people $\ldots \ldots$	1	2	3	4	5
t.	repairing/construction of public streets	1	2	3	4	5
u.	increasing library's special programs (story time, movie making, etc.) .	1	2	3	4	5
٧.	increasing fire protection	1	2	3	4	5
w.	improving water and sewer systems	1	2	3	4	5
x.	increasing water supplies	1	2	3	4	5
у.	providing access to high speed internet	1	2	3	4	5
z1.	reducing junk and garbage around homes	1	2	3	4	5
z2.	increasing weed control in the city	1	2	3	4	5

14. From the list above, what three improvements would you pick as your top three priorities for additional funds? List in order of preference with #1 being your top priority for improvement.

Write in the letter (a to	22) from question #13
---------------------------	-----------------------

#1	#2	#3

#### 15. Please rate the quality of customer service you have received at the following Springville facilities:

(circle answer for each location)

		Extremely Poor	Very Poor	Poor	Just Average	Good	Very Good	Extremely Good	Never Used
a.	Clyde Recreation Center	1	2	3	4	5	6	7	0
b.	library	1	2	3	4	5	6	7	0
c.	utility and billing office	1	2	3	4	5	6	7	0
d.	parks and recreation offices	1	2	3	4	5	6	7	0
e.	community development office	1	2	3	4	5	6	7	0

#### **16.** Please rate the quality of each of the following in your neighborhood: (circle your answer)

		Extremely	Very		Just		Very	Extremely
		Poor	Poor	Poor	Average	Good	Good	Good
a.	sense of community in your neighborhood $\ldots$	1	2	3	4	5	6	7
b.	cleanliness of neighborhood	1	2	3	4	5	6	7
c.	attractiveness of neighborhood	1	2	3	4	5	6	7
d.	safety of neighborhood	1	2	3	4	5	6	7
e.	speed of traffic in the neighborhood $\ldots\ldots$	1	2	3	4	5	6	7
f.	volume of traffic in the neighborhood $\ldots\ldots$	1	2	3	4	5	6	7
g.	quietness of neighborhood	1	2	3	4	5	6	7
ρ,	quietness of neighborhood	-	-	-	·	3	Ü	•
h.	street lighting	1	2	3	4	5	6	7
i.	closeness to parks	1	2	3	4	5	6	7
j.	access to shopping opportunities	1	2	3	4	5	6	7
k.	adequacy of streets, sidewalks, and curbs $\ldots$	1	2	3	4	5	6	7

#### 17. Please tell us how strongly you support or oppose each item below: (circle your answer)

		Strongly Oppose	Oppose	Equally Support & Oppose	Support	Strongly Support
a.	financial incentives to attract new types of retail business to Springville $\ldots$	1	2	3	4	5
b.	efforts to revitalize downtown Springville	1	2	3	4	5
c.	efforts to include more affordable housing in new developments $\ldots \ldots$	1	2	3	4	5
d.	expansion of youth activities and facilities	1	2	3	4	5
e.	mandatory measures to conserve water	1	2	3	4	5
f.	expand efforts to enforce existing city codes concerning junk, garbage, and weeds on property	1	2	3	4	5
g.	improve emergency services	1	2	3	4	5

18. Based on your interactions with Springville City, how likely are you to recommend Springville City and its services to a friend or colleague? (circle the number that best represents how likely you would be to recommend Springville City)

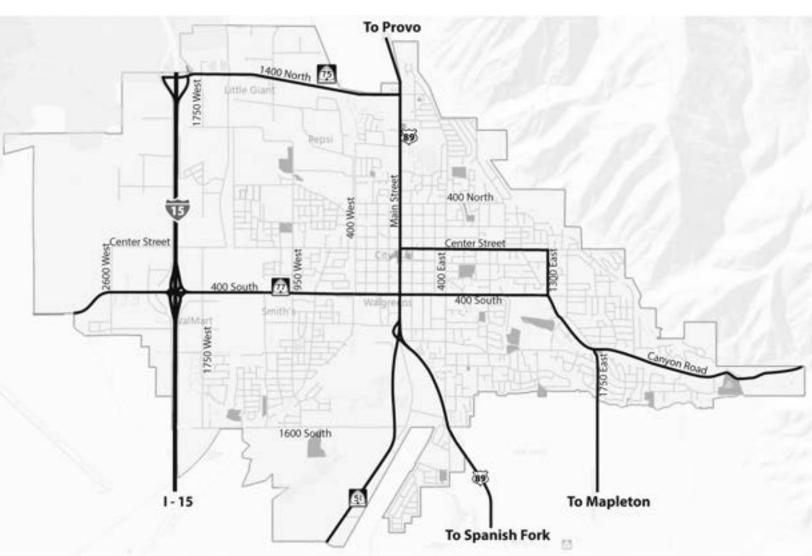
Not like	ely							Very	likely
1	2	3	4	5	6	7	8	9	10

low a few last questi	ons about you. These	questions will on	ly be used for statistic	al comparison	<b>5.</b>
19. What is your sex?	male	female			
20. In what year were	you born? 19	or 20			
21. In total, how many	years have you lived in	Springville?	years		
2. What is the highest	grade or level of educa	tion that you have	completed? (check one)		
_	High School Some	e Associate	Bachelors		Ph.D., M.D.,
1-11th grade	Colle	ge Degree	Degree	Degree	J.D., etc.
3. Which category bes	st describes the ethnic o	r racial group that	you identify yourself wi	th. Is it? (ch	eck one)
Hispanic/Latino	African-American/Bla	ck Asian/Pad	cific Islander Whit	e Native	American Other
4. Is there any langua <u>ք</u>	ge other than English reg	gularly spoken at h	ome? (check one)	yes	no
5. Do you have high-s	peed internet access in y	your home? (check o	ne) yes	no no	t sure
6. Do you currently ha	ave a social media accou	nt? (Facebook, Twitter,	etc.) yes	no	
7. In total, how many	people, including yours	elf, currently live in	your household?	(total)	
8. What is your currer	nt martial status? (check o	one)			
_	parated due to marital prob		ed widowed	never married	
	st describes the house o				
single family house	duplex (2 units)	apartment (3-4 un	its) apartment (5 or	more units)	_ mobile home   oth
0. Do you own or rent	the house or apartmen	t where you live?	(check one) OWN	rent	
1. What is your curre	nt employment status? /	Are you: (circle one)			
	ull-time job for pay ———		32. Where is yo	our work locate	d? (circle one)
	part-time job for pay ——		1 Springs		
	who does not work outside		2 Provo		
4 retired	who does not work outside	the nome	3 Spanisl	n Fork	
5 a student			4 Orem	TTOIK	
6 unemployed			5 Other (	city?)	
. ,					
			33. Do you tele	ecommute to yo	our job from
				in Springville?	
			1 yes	., 0	
			2 no		
			2 110		
4. If you consider all crear (2022)? Was it:	of your earnings, investn	nents, and persona	l income, about how mu	uch was your to	tal family income last
		4.0.0	4		
less than \$15,00	0\$35,000		\$75,000—\$99,999		
	W. CEO 000	C74 000	C100 000 C134 000	C1E/	1 (1/1/)

35. What do you like most about living in Springville? (write in your an	35. What do v	ou like mo	st about	living in	Springville?	(write in your answ
--	---------------	------------	----------	-----------	--------------	---------------------

36. What is one thing that you feel the City could do to make Springville a better place to live? (write in your answer)

37. To help us know what neighborhood you talked about, please put a visible "X" on the map near the location of your home. Do not use a dot — use an "X" so we know the right neighborhood. (Remember, this is a totally anonymous survey. Without knowing your neighborhood, the City will not know where improvements in services need to be made.)



## **2023 SPRINGVILLE CITIZENS' VIEWPOINTS**

**Printed Copy of Original Online Questionnaire** 

## 2023 Springville Citizens' Viewpoints

#### Consent

Every two years Springville City conducts a city-wide survey to get citizens' views on current city services and future priorities that residents feel the City should focus on. The survey results are used by city officials, your city council, and the mayor to make important decisions about city services and how your tax dollars are spent.

I'm asking for your help. Your household was randomly selected to represent your neighborhood. The scientific selection process means that your household cannot be replaced in this study. Your participation is voluntary, but your viewpoints are very important and will have an impact on the decisions being made regarding the future of Springville.

Any adult currently living in the household can complete the survey. To keep the survey

random, we request that the adult who has their birthday closest to January 1, 2024 complete the survey. The following instructions are specific for completing the online version.

Please take a few minutes today to: complete the following survey find the enclosed "I've replied" postcard in the original survey envelope fill out and drop off the "I've replied" postcard at any USPS Collection Box or Post Office

By sending the "I've replied" postcard, we are able to avoid sending reminders to citizens who have already mailed back their survey. If everyone responds quickly, the cost of additional mailings will be significantly reduced.

This survey is totally anonymous so that you can express your honest feelings. There are no identifying numbers on the questionnaire. This survey is sponsored by Springville City but is being conducted at minimal cost by an independent, professional researcher to keep survey responses anonymous. Your answers will be combined with the answers of other citizens so that individual answers cannot be identified in any report. In order for your neighborhood to be accurately represented in these reports, this survey must be returned promptly.

If you have questions about this study, please contact me at the mailing address below or at tinyurl.com/SpringvilleViewpoints. I will be happy to respond to your questions about the survey.

Thank you for your help.
Michael R. Cope, PhD.
Springville Citizens' Viewpoints Springville.citizens.viewpoints@gmail.com P.O. Box 656 Springville, UT 84663

Q1 Please sel aspects of Sp	<del>-</del>	nse that b	est reflec	ts how you i	ate each o	of the follo	owing
	Extremely Poor (1)	Very Poor (2)	Poor (3)	Just Average (4)	Good (5)	Very Good (6)	Extremely Good (7)
the overall quality of life in Springville (1)	0	0	0	0	0	0	0
the overall quality of your neighborhood (2)	0	$\circ$	0	0	0	0	0
Springville as a place to raise young children (3)	0	$\circ$	$\circ$	0	0	$\circ$	0
Springville as a place to raise teenagers (4)	0	$\circ$	$\circ$	0	0	$\circ$	0
Springville as a place to retire (5)	0	0	0	$\circ$	$\circ$	0	$\circ$

#### Q2 Please rate each of the following characteristics of Springville:

	Extremely Poor (1)	Very Poor (2)	<b>Poor</b> (3)	Just Average (4)	<b>Good</b> (5)	Very Good (6)	Extremely Good (7)
the overall appearance of the city (1)	0	0	0	0	0	0	0
the quality of K-12 schools in Springville (2)	0	0	0	0	0	0	0
opportunities for leisure time activities (3)	0	0	0	0	0	0	0
shopping opportunities (4)	0	$\circ$	$\circ$	0	0	0	$\circ$
recreational opportunities (5)	0	$\circ$	$\circ$	0	0	$\circ$	$\circ$
opportunities to attend cultural activities (6)	0	0	0	0	0	0	0
access to high speed internet service (7)	0	0	0	0	0	0	0
the quality of city parks (8)	0	$\circ$	$\circ$	0	0	$\circ$	0
Page Break							

Page 4 of 103

### Q3 How safe do you feel from the following happening to you in Springville:

	Extremely Unsafe (1)	Very Unsafe (2)	Somewhat Unsafe (3)	Neither Safe nor Unsafe (4)	Somewhat Safe (5)	Very Safe (6)	Extremely Safe (7)
violent crimes (assault, rape, robbery, murder) (1)	0	0	0	0	0	0	0
property crimes (burglary, theft, vandalism) (2)	0	0	0	0	0	0	0
hillside fires near your home (3)	0	0	0	0	0	0	0
flooding (4)	0	$\circ$	$\circ$	$\circ$	$\circ$	$\circ$	$\circ$
earthquakes (5)	0	0	0	0	$\circ$	0	$\circ$

#### Q4 How safe do you feel walking alone at night:

	Extremely Unsafe (1)	Very Unsafe (2)	Somewhat Unsafe (3)	Neither Safe nor Unsafe (4)	Somewhat Safe (5)	Very Safe (6)	Extremely Safe (7)
in your neighborhood (1)	0	0	0	0	0	0	0
in Springville's downtown area (2)	0	0	0	0	0	0	0
in Springville parks (3)	0	$\circ$	$\circ$	$\circ$	$\circ$	0	$\circ$
Dogo Drook							

Page Break —

### Q5 Please select how much you disagree or agree with the following statements:

	Strongly Disagree (1)	Disagree (2)	Neither Agree nor Disagree (3)	Agree (4)	Strongly Agree (5)
I receive good value for the city taxes I pay (1)	0	0	0	0	0
I am aware of the overall direction that the city is taking (2)	0	0	0	0	0
I am pleased with the overall direction that the city is taking (3)	0	0	0	0	0
I am well informed on the major issues in Springville (4)	0	0	0	0	0
Springville's government welcomes citizen involvement (5)	0	0	0	0	0
Springville's elected officials care what people like me think (6)	0	0	0	0	0
I feel included as part of the Springville community (7)	0	0	0	0	0
my local tax dollars are being spent	0	0	$\circ$	$\circ$	$\circ$

well (8)					
my local government responds promptly to citizen concerns (9)	0	0	0	0	$\circ$
Page Break -					

Q6 To what degree do you feel the following are a problem in Springville:

QO 10 What det	Not a Problem (1)	Minor Problem (2)	Important Problem (3)	Major Problem (4)	Extreme Problem (5)
traffic in neighborhoods (1)	0	0	0	0	0
traffic on the city's main streets (2)	0	0	0	0	$\circ$
crime (3)	0	$\circ$	$\circ$	$\circ$	$\circ$
drugs (4)	0	$\circ$	$\circ$	$\circ$	$\circ$
gangs (5)	0	$\circ$	$\circ$	$\circ$	0
graffiti (6)	0	$\circ$	$\circ$	$\circ$	0
underage drinking (7)	0	$\circ$	$\circ$	$\circ$	$\circ$
physical appearance of downtown Springville (8)	0	0	0	0	0
city taxes (9)	0	$\circ$	$\circ$	$\circ$	$\circ$
water rates (10)	0	$\circ$	$\circ$	$\circ$	$\circ$
electric rates (11)	0	$\circ$	$\circ$	$\circ$	$\circ$
sewer rates (12)	0	$\circ$	$\circ$	$\circ$	$\circ$
garbage collection rates (13)	0	$\circ$	$\circ$	$\circ$	$\circ$
lack of recreational activities for families (14)	0	0	0	0	0

street repair (potholes, crack repair, etc.) (15)	0	0	0	0	0
population growth (16)	0	$\circ$	$\circ$	$\circ$	$\circ$
too much commercial development (17)	0	0	0	0	0
high density residential growth (18)	0	0	0	0	$\circ$
junk, garbage, and weeds around homes (19)	0	0	0	0	0
Page Break —					

#### Q7 Please rate each of the following characteristics of Springville:

Page Break ——

	Extremely Poor (1)	Very Poor (2)	Poor (3)	Just Average (4)	<b>Good</b> (5)	Very Good (6)	Extremely Good (7)
dining out options (1)	0	0	0	0	0	0	0
employment opportunities (2)	0	$\circ$	$\circ$	0	$\circ$	$\circ$	0
bus service (3)	0	$\circ$	$\circ$	$\circ$	$\circ$	$\circ$	$\circ$
drinking water quality (4)	0	$\circ$	$\circ$	$\circ$	$\circ$	$\circ$	0
water pressure in your home (5)	0	0	0	0	0	0	0
power system reliability (6)	0	$\circ$	$\circ$	$\circ$	$\circ$	0	0
shopping opportunities (7)	0	$\circ$	$\circ$	0	$\circ$	$\circ$	0

## Q8 In 2022, about how many times have you or other household members done the following:

ionowing.	<b>0 Times</b> (1)	<b>1-4 Times</b> (2)	<b>5-9 Times</b> (3)	10-19 Times (4)	<b>20-29</b> Times (5)	<b>30+ Times</b> (6)
used the Springville public library (1)	0	0	0	0	0	0
visited a Springville City park (2)	0	$\circ$	$\circ$	0	$\circ$	$\circ$
accessed the Springville City website (3)	0	0	0	0	0	0
played golf at the Hobble Creek Golf Course (4)	0	0	0	0	0	0
used a Springville pedestrian or bike trail (5)	0	0	0	0	0	0
visited Kelly's Grove, Rotary Park, or Jolley's Ranch Canyon Park (6)	0	0	0	0	0	0
taken trash to the waste transfer facility (7)	0	0	0	0	0	0
taken yard waste to the city's compost facility (8)	0	0	0	0	0	0

visited the Springville Art Museum (9)	0	$\circ$	$\circ$	$\circ$	$\circ$	0
visited Springville Senior Center (10)	0	0	0	0	0	0
visited the Clyde Recreation Center (11)	0	0	0	0	0	0
taken children to the Springville Civic Center splash pad (12)	0	0	0	0	0	0
visited Wayne Bartholomew Family Park and Pond (13)	0	0	0	0	0	0
Page Break						

## Q9 Please select how much you disagree or agree that <u>adequate measures</u> are being taken by the Springville City government to:

	Strongly Disagree (1)	Disagree (2)	Neither Agree nor Disagree (3)	Agree (4)	Strongly Agree (5)
protect the natural environments of Springville (open space, air quality, water supplies and quality, etc.) (1)	0	0	0	0	0
protect the economic health of Springville (2)	0	0	0	0	0
protect your quality of life (3)	0	0	$\circ$	0	0
provide access to services for disabled residents (4)	0	0	0	0	0
prepare the community for an emergency (5)	0	0	0	0	0
provide recreation opportunities in the community (6)	0	0	0	0	0
reduce traffic congestion (7)	0	$\circ$	$\circ$	$\circ$	$\circ$
maintain public infrastructure (such as roads, bridges, water and sewer lines,	0	0	0		0

public buildings, etc.) (8)					
control graffiti (9)	0	$\circ$	$\circ$	$\circ$	$\circ$
reduce juvenile crime (10)	0	$\circ$	$\circ$	0	0
reduce drug activity (11)	0	0	$\circ$	$\circ$	$\circ$
reduce vandalism (12)	0	$\circ$	$\circ$	$\circ$	$\circ$
reduce speeding on neighborhood streets (13)	0	0	0	0	$\circ$
revitalize older neighborhoods (14)	0	0	$\circ$	0	0
provide good neighborhood planning for new developments (access to parks, open space, traffic flow) (15)				0	0
encourage new businesses to locate in Springville (16)	0			0	0
Page Break —					

Page 15 of 103

### Q10 How would you rate the quality of each of the following Springville City services:

	Extremely Poor (1)	Very Poor (2)	Poor (3)	Just Average (4)	<b>Good</b> (5)	Very Good (6)	Extremely Good (7)
police services (1)	0	$\circ$	$\circ$	$\circ$	$\circ$	$\circ$	$\circ$
police response times (2)	0	$\circ$	0	$\circ$	$\circ$	$\circ$	$\circ$
fire services (3)	0	$\bigcirc$	$\circ$	$\circ$	$\bigcirc$	$\bigcirc$	$\circ$
emergency medical/ambulances (4)	0	0	0	0	$\circ$	0	$\circ$
ambulance response times (5)	0	$\circ$	$\circ$	$\circ$	$\circ$	$\circ$	$\circ$
animal control (6)	0	$\bigcirc$	$\bigcirc$	$\circ$	$\bigcirc$	$\circ$	$\circ$
condition of streets and road surfaces (7)	0	$\circ$	0	0	0	0	$\circ$
garbage collection (8)	0	$\circ$	$\circ$	$\circ$	$\circ$	$\circ$	$\circ$
water services (9)	0	$\circ$	$\circ$	$\circ$	$\circ$	$\circ$	$\circ$
sewer services (10)	0	$\circ$	$\circ$	$\bigcirc$	$\bigcirc$	$\circ$	$\circ$
electric services (11)	0	$\circ$	$\circ$	$\circ$	$\circ$	$\circ$	$\circ$
snow removal (12)	0	$\circ$	$\circ$	$\circ$	$\bigcirc$	$\bigcirc$	$\circ$
street lighting (13)	0	$\circ$	$\circ$	$\circ$	$\circ$	$\circ$	$\circ$
condition of sidewalks (14)	0	$\circ$	$\circ$	0	$\circ$	$\circ$	$\circ$
library services (15)		$\circ$	$\circ$	$\circ$	$\circ$	$\circ$	$\bigcirc$

Springville Art Museum (16)	$\circ$	$\circ$	$\circ$	$\circ$	0	$\bigcirc$	$\circ$
Page Break ———							

#### Q11 How would you rate the quality of each of the following Springville City services:

	Extremely Poor (1)	Very Poor (2)	Poor (3)	Just Average (4)	<b>Good</b> (5)	Very Good (6)	Extremely Good (7)
cemetery (1)	0	$\circ$	$\circ$	$\circ$	$\circ$	$\circ$	$\circ$
recreation programs and classes (2)	0	0	0	0	0	0	0
services to seniors (3)	0	$\circ$	$\circ$	0	$\circ$	$\circ$	$\circ$
recreation center (4)	0	$\circ$	$\bigcirc$	$\circ$	$\circ$	$\circ$	$\circ$
city planning and zoning (5)	0	$\circ$	$\circ$	$\circ$	$\circ$	$\circ$	0
Springville City's website (6)	0	$\circ$	$\circ$	$\circ$	$\circ$	0	$\circ$
city campgrounds in Hobble Creek canyon (7)	0	0	0	0	0	0	0
Hobble Creek Golf course (8)	0	$\circ$	$\circ$	$\circ$	$\circ$	$\circ$	0
residential recycling programs (9)	0	$\circ$	$\circ$	$\circ$	$\circ$	$\circ$	0
walking and biking paths (10)	0	$\circ$	$\circ$	0	$\circ$	0	$\circ$
trash and weed control on private property (11)	0	0	0	0	0	0	0
yard waste compost facility (12)	0	0	$\circ$	$\circ$	0	0	0

flood control (13)		$\circ$	$\circ$	$\circ$	$\circ$	$\bigcirc$	$\circ$
city- sponsored sports programs (14)	0	0	0	0	0	0	0
quality of the online bill- paying service (15)	0	0	0	0	0	0	0
the Springville Civic Center splash pad (16)	0	0	0	0	0	0	0
Wayne Bartholomew family park and pond (17)	0	$\circ$	0	0	$\circ$	0	0
Page Break							

	C Extremely Poor (1)
	O Very Poor (2)
	O Poor (3)
	O Just Average (4)
	○ Good (5)
	○ Very Good (6)
	Extremely Good (7)
Pa	ge Break ————————————————————————————————————

Q12 Overall, how would you rate the quality of services provided by Springville City?

Description 2 Below are some suggestions that Springville citizens have mentioned as possible ways to improve the City.					

## Q13 What priority level do you think the City should give to requests for <u>additional</u> funds to make each of the suggested improvements?

	Very Low Priority (1)	Low Priority (2)	Moderate Priority (3)	High Priority (4)	Very High Priority (5)
improving traffic flow (1)	0	0	0	0	0
reducing traffic (2)		$\circ$	$\circ$	$\circ$	$\circ$
providing additional youth recreational sports programs (3)	0	$\circ$	0	0	$\circ$
preserving historic buildings and historic neighborhoods (4)	0	0	$\circ$	$\circ$	0
developing more neighborhood parks (5)	0	$\circ$	$\circ$	$\circ$	0
acquiring more open space land (6)	0	$\circ$	$\circ$	$\circ$	$\circ$
improving pedestrian and bike trails (7)	0	0	$\circ$	$\circ$	$\circ$
increasing services for seniors (8)	0	$\circ$	$\circ$	$\circ$	$\circ$
adding more space for arts/cultural events (9)	0	$\circ$	$\circ$	$\circ$	0
increasing art in public places (10)	0	$\circ$	$\circ$	$\circ$	$\circ$
reducing crime (11)	0	$\circ$	$\circ$	$\circ$	$\circ$
providing additional transportation options (12)	0	0	$\circ$	$\circ$	0
reducing illegal drug use (13)	0	$\circ$	$\circ$	$\circ$	$\circ$
providing additional adult recreational sports programs (14)	0	0	0	$\circ$	0

increasing the library's book collection (15)	0	$\circ$	$\circ$	$\circ$	0
developing additional parks (16)	0	$\circ$	$\circ$	$\circ$	$\circ$
increasing police presence in your neighborhood (17)	0	0	0	0	$\circ$
increasing police presence in downtown areas (18)	0	0	0	0	$\circ$
increasing housing for low or moderate income people (19)	0	0	0	0	$\circ$
repairing/construction of public streets (20)	0	$\circ$	$\circ$	$\bigcirc$	$\circ$
increasing the library's special programs (story time, movie making, etc.) (21)	0	0	0	0	0
increasing fire protection (22)	0	$\circ$	$\circ$	$\circ$	0
improving water and sewer systems (23)	0	$\circ$	$\circ$	$\circ$	$\circ$
increasing water supplies (24)	0	$\circ$	$\circ$	$\circ$	$\circ$
providing access to high speed internet (25)	0	0	0	0	$\circ$
reducing junk and garbage around homes (26)	0	0	0	$\circ$	$\circ$
increasing weed control in the city (27)	0	$\circ$	$\circ$	$\circ$	$\circ$

Page 25 of 103

Q14 From the list above, what three improvements would you pick as your top three
priorities for additional funds? List in order of preference with #1 being your top priority
for improvement.

Q14a What is your #1 priority for improvement?
improving traffic flow (1)
reducing traffic (2)
oproviding additional youth recreational sports programs (3)
opreserving historic buildings and historic neighborhoods (4)
O developing more neighborhood parks (5)
acquiring more open space land (6)
improving pedestrian and bike trails (7)
increasing services for seniors (8)
adding more space for arts/cultural events (9)
increasing art in public places (10)
reducing crime (11)
oproviding additional transportation options (12)
reducing illegal drug use (13)
oproviding additional adult recreational sports programs (14)
increasing the library's book collection (15)
O developing additional parks (16)
increasing police presence in your neighborhood (17)
increasing police presence in downtown areas (18)
increasing housing for low or moderate income people (19)
repairing/construction of public streets (20)
increasing the library's special programs (story time, movie making, etc.) (21)

increasing fire protection (22)	
improving water and sewer systems (23)	
O increasing water supplies (24)	
O providing access to high speed internet (25)	
O reducing junk and garbage around homes (26)	
increasing weed control in the city (27)	

Q14b What is your #2 priority for improvement?
improving traffic flow (1)
reducing traffic (2)
oproviding additional youth recreational sports programs (3)
opreserving historic buildings and historic neighborhoods (4)
O developing more neighborhood parks (5)
acquiring more open space land (6)
improving pedestrian and bike trails (7)
increasing services for seniors (8)
adding more space for arts/cultural events (9)
increasing art in public places (10)
reducing crime (11)
oproviding additional transportation options (12)
reducing illegal drug use (13)
oproviding additional adult recreational sports programs (14)
increasing the library's book collection (15)
O developing additional parks (16)
increasing police presence in your neighborhood (17)
increasing police presence in downtown areas (18)
increasing housing for low or moderate income people (19)
repairing/construction of public streets (20)
increasing the library's special programs (story time, movie making, etc.) (21)

increasing fire protection (22)	
improving water and sewer systems (23)	
O increasing water supplies (24)	
O providing access to high speed internet (25)	
O reducing junk and garbage around homes (26)	
increasing weed control in the city (27)	

Q14c What is your #3 priority for improvement?	
improving traffic flow (1)	
reducing traffic (2)	
oproviding additional youth recreational sports programs (3)	
opreserving historic buildings and historic neighborhoods (4)	
O developing more neighborhood parks (5)	
acquiring more open space land (6)	
improving pedestrian and bike trails (7)	
increasing services for seniors (8)	
adding more space for arts/cultural events (9)	
increasing art in public places (10)	
reducing crime (11)	
oproviding additional transportation options (12)	
reducing illegal drug use (13)	
oproviding additional adult recreational sports programs (14)	
increasing the library's book collection (15)	
O developing additional parks (16)	
increasing police presence in your neighborhood (17)	
increasing police presence in downtown areas (18)	
increasing housing for low or moderate income people (19)	
repairing/construction of public streets (20)	
increasing the library's special programs (story time, movie making, etc.) (21)	

increasing fire protection (22)
improving water and sewer systems (23)
O increasing water supplies (24)
O providing access to high speed internet (25)
reducing junk and garbage around homes (26)
increasing weed control in the city (27)
Page Break ————————————————————————————————————

# Q15 Please rate the quality of customer service you have received at the following Springville facilities:

	Extremely Poor (1)	Very Poor (2)	Poor (3)	Just Average (4)	Good (5)	Very Good (6)	Extremely Good (7)	Never Used (8)
Clyde Recreation Center (1)	0	0	0	0	0	0	0	0
library (2)	0	$\circ$	$\circ$	$\circ$	$\circ$	$\circ$	$\circ$	$\bigcirc$
utility and billing office (3)	0	$\circ$	0	$\circ$	$\circ$	$\circ$	$\circ$	$\circ$
parks and recreation offices (4)	0	0	$\circ$	$\circ$	0	0	$\circ$	$\circ$
community development office (5)	0	0	$\circ$	$\circ$	0	0	0	$\circ$
Dogo Brook								

Q16 Please rate the quality of each of the following <u>in your neighborhood:</u>

	Extremely Poor (1)	Very Poor (2)	Poor (3)	Just Average (4)	<b>Good</b> (5)	Very Good (6)	Extremely Good (7)
sense of community in your neighborhood (1)	0	0	0	0	0	0	0
cleanliness of neighborhood (2)	0	$\circ$	$\circ$	0	0	0	0
attractiveness of neighborhood (3)	0	$\circ$	0	0	0	$\circ$	0
safety of neighborhood (4)	0	$\circ$	$\circ$	$\circ$	0	0	$\circ$
speed of traffic in the neighborhood (5)	0	$\circ$	0	0	0	0	0
volume of traffic in the neighborhood (6)	0	0	0	$\circ$	0	0	0
quietness of neighborhood (7)	0	$\circ$	$\circ$	0	$\circ$	0	$\circ$
street lighting (8)	0	$\circ$	$\circ$	$\circ$	$\circ$	$\circ$	$\circ$
closeness to parks (9)	0	$\circ$	$\circ$	$\circ$	$\circ$	$\circ$	$\circ$
access to shopping opportunities (10)	0	$\circ$	0	0	$\circ$	$\circ$	0
adequacy of streets, sidewalks, and curbs	0	0	0	0	0	0	0

(11)			
Page Break			

### Q17 Please tell us how strongly you support or oppose each item below:

	Strongly Oppose (1)	Oppose (2)	Equally Support & Oppose (3)	Support (4)	Strongly Support (5)
financial incentives to attract new types of retail business to Springville (1)	0	0	0	0	0
efforts to revitalize downtown Springville (2)	0	$\circ$	0	0	0
efforts to include more affordable housing in new developments (3)	0	0	0	0	0
expansion of youth activities and facilities (4)	0	0	0	0	0
mandatory measures to conserve water (5)	0	0	0	0	0
expand efforts to enforce existing city codes concerning junk, garbage, and weeds on property (6)	0				
improve emergency services (7)	0	0	0	0	0

18 Based on your interactions with Springville City, how likely are you to recommend oringville City and its services to a friend or colleague?	
O 0 (0)	
O 1 (1)	
O 2 (2)	
O 3 (3)	
O 4 (4)	
O 5 (5)	
O 6 (6)	
O 7 (7)	
O 8 (8)	
O 9 (9)	
O 10 (10)	
age Break	

**Start of Block: City-related questions (Espanol)** 

#### Heading Puntos de vista de los ciudadanos de Springville ¡Sus opiniones cuentan!

consent Cada dos años, la Ciudad de Springville realiza una encuesta en toda la ciudad para obtener las opiniones de los ciudadanos sobre los servicios actuales de la ciudad y las prioridades futuras en las que los residentes sienten que la Ciudad debe enfocarse. Los resultados de la encuesta son utilizados por los funcionarios de la ciudad, su concejo municipal y el alcalde para tomar decisiones importantes sobre los servicios de la ciudad y cómo se gastan sus impuestos.

Estoy pidiendo su ayuda. Su hogar fue seleccionado al azar para representar a su vecindario. El proceso de selección científica significa que su hogar no puede ser reemplazado en este estudio. Su participación es voluntaria, pero sus puntos de vista son muy importantes y tendrán un impacto en las decisiones que se tomen con respecto al futuro de Springville.

Cualquier adulto que actualmente viva en el hogar puede completar la encuesta. Para mantener la encuesta aleatoria, solicitamos que el adulto cuyo cumpleaños sea más cercano al 1 de enero de 2024 complete la encuesta. Las siguientes instrucciones son específicas para completar la versión en línea.

Tómese unos minutos hoy para: completa la siguiente encuesta encuentre la postal "He respondido" adjunta en el sobre original de la encuesta complete y entregue la postal "He respondido" en cualquier apartado de recolección u oficina postal de USPS.

Al enviar la postal "He respondido," podemos evitar enviar recordatorios a los ciudadanos que ya han enviado su encuesta por correo. Si todos responden rápidamente, el costo de los envíos adicionales se reducirá significativamente.

Esta encuesta es totalmente anónima para que pueda expresar sus sentimientos honestos. No hay números de identificación en el cuestionario. Esta encuesta está patrocinada por Springville City, pero se está llevando a cabo a un costo mínimo por un investigador independiente y profesional para mantener anónimas las respuestas de la encuesta. Sus respuestas se combinarán con las respuestas de otros ciudadanos para que las respuestas individuales no puedan identificarse en ningún informe. Para que su vecindario esté representado con precisión en estos informes, esta encuesta debe devolverse con prontitud.

Si tiene preguntas sobre este estudio, comuníquese conmigo a la dirección postal a continuación o en tinyurl.com/SpringvilleViewpoints. Estaré encantado de responder a sus preguntas sobre la encuesta.

Gracias por su ayuda.		
Michael R. Cope, PhD.		
Springville Citizens' Viewp Springville.citizens.viewpoil P.O. Box 656 Springville, UT 84663		
Page Break —		

q1 Por favor, marque la respuesta que mejor refleje cómo califica cada uno de los siguientes aspectos de Springville:							
siguientes as	Extremadamente pobre (1)	Muy pobre (2)	Pobre (3)	Solo promedio (4)	Bien (5)	Muy bien (6)	Extremadamente bueno (7)
la calidad de vida general en Springville (1)	0	0	0	0	С	C	0
la calidad general de su vecindario (2)	0	0	0	0	С	C	0
Springville como un lugar para criar niños pequeños (3)	0	0	0	0	С	C	0
Springville como un lugar para criar adolescentes (4)	0	0	0	0	С	C	$\circ$
Springville como un lugar para retirarse (5)	0	0	0	0	С	C	0

#### q2 Por favor, califique cada una de las siguientes características de Springville:

'	Extremadamente pobre (1)	Muy pobre (2)	Pobre (3)	Solo promedio (4)	Bien (5)	Muy bien (6)	Extremadamente bueno (7)
la apariencia general de la ciudad (1)	0	0	0	0	С	C	0
la calidad de las escuelas K-12 en Springville (2)	0	$\circ$	$\circ$	$\circ$	С	C	0
oportunidades para actividades de tiempo libre (3)	0	0	0	0	С	C	0
oportunidades de compras (4)	0	0	0	0	С	C	0
oportunidades recreativas (5)	0	$\circ$	$\circ$	$\circ$	С	C	0
oportunidades para asistir a actividades culturales (6)	0	0	$\circ$	$\circ$	С	C	0
acceso al servicio de Internet de alta velocidad (7)	0	0	0	0	С	C	0
la calidad de los parques de la ciudad (8)	0	0	0	0	С	С	0
Page Break —							

Page 42 of 103

#### q3 ¿Qué tan seguro se siente de lo siguiente que le suceda en Springville:

	Extremadamente inseguro (1)	Muy inseguro (2)	Algo inseguro (3)	Ni seguro ni inseguro (4)	Algo seguro (5)	Muy seguro (6)	Extremadamente seguro (7)
crímenes violentos (asalto, violación, robo, asesinato) (1)	0	0	0	0	0	0	0
delitos contra la propiedad (robo, hurto, vandalismo) (2)	0	0	0	0	0	0	0
incendios en laderas cerca de su casa (3)	0	0	0	0	0	0	0
inundación (4)	0	$\circ$	$\circ$	$\circ$	$\circ$	$\circ$	$\circ$
terremotos (5)	0	$\circ$	$\circ$	$\circ$	$\circ$	$\circ$	$\circ$

#### $q4\ \mbox{\ensuremath{\ensuremath{\ensuremath{\ensuremath{\ensuremath{\ensuremath{\ensuremath{\ensuremath{\ensuremath{\ensuremath{\ensuremath{\ensuremath{\ensuremath{\ensuremath{\ensuremath{\ensuremath{\ensuremath{\ensuremath{\ensuremath{\ensuremath{\ensuremath}\ensur$

	Extremadamente inseguro (1)	Muy inseguro (2)	Algo inseguro (3)	seguro ni inseguro (4)	Algo seguro (5)	Muy seguro (6)	Extremadamente seguro (7)
en su vecindario (1)	0	0	0	0	0	0	0
en el centro de Springville (2)	0	0	0	0	0	0	0
en los parques de Springville (3)	0	0	0	0	0	0	0
Page Break	· · · · · · · · · · · · · · · · · · ·						

#### q5 Por favor, marque cuánto está en desacuerdo o de acuerdo con las siguientes declaraciones:

deciar aciones.	Muy en desacuerdo (1)	En desacuerdo (2)	Ni de acuerdo ni en desacuerdo (3)	De acuerdo (4)	Totalmente de acuerdo (5)
recibo un buen valor por los impuestos municipales que pago (1)	0	0	0	0	0
soy consciente de la dirección general que está tomando la ciudad (2)	0	0	0	0	0
estoy satisfecho con la dirección general que está tomando la ciudad (3)	0	0	0	0	
estoy bien informado sobre los problemas mayores en Springville (4)	0	0	0	0	0
el gobierno de Springville acoge con gratitud a la participación ciudadana (5)	0	0	0	0	0
a los funcionarios electos de Springville les importa lo que piense la gente como yo (6)	0	0	0	0	0
Me siento incluido como parte de la	0	0	0	0	0

comunidad de Springville (7)					
mis dólares de impuestos locales se están gastando sabiamente (8)	0	0	0	0	0
mi gobierno local responde con prontitud a las preocupaciones de los ciudadanos (9)	0	0	0	0	0
Page Break ——					

#### q6 ¿Hasta qué punto crees que lo siguiente es un problema en Springville:

	No hay problema (1)	Problema menor (2)	Problema importante (3)	Problema mayor (4)	Problema extremo (5)
tráfico en barrios (1)	0	0	0	0	0
tráfico en las calles principales de la ciudad (2)		$\circ$	0	0	0
crimen (3)	0	0	$\circ$	$\circ$	$\circ$
drogas (4)		$\circ$	$\circ$	$\circ$	$\circ$
pandillas (5)		$\circ$	$\circ$	$\circ$	$\circ$
graffiti (6)	0	$\circ$	$\circ$	$\circ$	$\circ$
consumo de alcohol por menores de edad (7)	0	0	0	0	0
apariencia física del centro de Springville (8)	0	0	0	0	0
impuestos municipales (9)	0	$\circ$	0	0	0
tarifas de agua (10)	0	$\circ$	$\circ$	$\circ$	$\circ$
tarifas eléctricas (11)	0	$\circ$	0	0	$\circ$
tarifas de alcantarillado (12)	0	$\circ$	$\circ$	0	$\circ$
tasas de recogida de basura (13)	0	$\circ$	$\circ$	0	$\circ$

falta de actividades recreativas para las familias (14)	0	0	0	0	0
reparación de calles (baches, reparación de grietas, etc.) (15)	0	0	0	0	0
crecimiento de la población (16)	0	0	0	0	$\circ$
demasiado desarrollo comercial (17)	0	0	0	0	0
crecimiento residencial de alta densidad (18)	0	0	$\circ$	0	$\circ$
chatarra, basura, y malezas alrededor de las casas (19)	0	0	0	0	0

Page Break —

Page 50 of 103

#### q7 Por favor, califique cada una de las siguientes características de Springville:

	Extremadamente pobre (1)	Muy pobre (2)	Pobre (3)	Solo promedio (4)	Bien (5)	Muy bien (6)	Extremadamente bueno (7)
opciones para salir a cenar (1)	0	0	0	0	С	C	0
oportunidades de empleo (2)	0	$\circ$	$\circ$	$\circ$	C	C	$\circ$
servicio de autobús (3)	0	$\circ$	$\circ$	$\circ$	C	C	$\circ$
calidad del agua potable (4)	0	$\circ$	$\circ$	$\circ$	С	C	0
presión del agua en su hogar (5)	0	0	$\circ$	0	С	C	0
confiabilidad del sistema de energía (6)	0	0	0	0	С	C	0
oportunidades de compras (7)	0	0	0	0	С	C	0

q8 En 2022, aproximadamente cuántas veces usted u otros miembros del hogar hizieron lo siguiente:

	<b>0 veces</b> (1)	<b>1-4 veces</b> (2)	<b>5-9 veces</b> (3)	10-19 veces (4)	<b>20-29 veces</b> (5)	<b>30+ veces</b> (6)
usó la biblioteca pública de Springville (1)	0	0	0	0	0	0
visitó un parque de la ciudad de Springville (2)	0	0	0	0	$\circ$	0
accedió al sitio web de la ciudad de Springville (3)	0	0	0	0	0	0
jugó al golf en el campo de golf Hobble Creek (4)	0	0	0	0	0	0
usó un sendero para peatones o bicicletas de Springville (5)	0	0	0	0	0	0
visitó Kelly's Grove, Rotary Park o Jolley's Ranch Canyon Park (6)	0	0	0	0	0	0
llevó la basura a la instalación de transferencia de residuos (7)	0	0	0	0	0	0

llevó los desechos del jardín a las instalaciones de compost de la ciudad (8)	0	0	0	0	0	0
visitó el Museo de Arte de Springville (9)	0	$\circ$	0	$\circ$	$\circ$	0
visitó el Springville Senior Center (10)	0	$\circ$	0	$\circ$	$\circ$	0
visitó el Centro de Recreación Clyde (11)	0	0	0	0	0	0
llevó a los niños a la plataforma de salpicaduras del Centro Cívico de Springville (12)	0	0	0	0	0	0
visitó parque y estanque de la familia Wayne Bartholomew (13)	0	0				0
Page Break						

### q9 Por favor, marque cuánto está de acuerdo en que el gobierno de la ciudad de Springville está tomando <u>las medidas adecuadas</u> para:

opinigvine esta		iledidas adecua	<del></del> -		
	Muy en desacuerdo (1)	En desacuerdo (2)	Ni de acuerdo ni en desacuerdo (3)	De acuerdo (4)	Totalmente de acuerdo (5)
proteger los entornos naturales de Springville (espacios abiertos, calidad del aire, suministros y calidad del agua, etc.) (1)	0	0	0	0	0
proteger la salud económica de Springville (2)	0	0	0	0	0
proteger su calidad de vida (3)	0	$\circ$	0	0	0
proporcionar acceso a servicios para residentes discapacitados (4)	0	0	0	0	0
preparar a la comunidad para una emergencia (5)	0	0	0	0	0
proporcionar oportunidades de recreación en la comunidad (6)	0	0	0	0	0
reducir la congestión del tráfico (7)	0	$\circ$	$\circ$	$\circ$	0

mantener la infraestructura pública (como carreteras, puentes, líneas de agua y alcantarillado, edificios	0	0	0	0	0
públicos, etc.) (8)					
controlar el graffiti (9)	0	$\bigcirc$	$\circ$	$\circ$	$\circ$
reducir la delincuencia juvenil (10)	0	$\circ$	$\circ$	$\circ$	0
reducir la actividad de las drogas (11)	0	0	$\circ$	$\circ$	0
reducir el vandalismo (12)	0	0	0	0	$\circ$
reducir el exceso de velocidad en las calles del vecindario (13)	0	0	0	0	0
revitalizar vecindarios antiguos (14)	0	0	0	0	$\circ$
proporcionar una buena planificación vecinal para nuevos desarrollos (acceso a parques, espacios abiertos, flujo de tráfico) (15)	0	0		0	0
alentar a nuevas empresas a	0	$\circ$	$\circ$	$\circ$	$\circ$

ubicarse en Springville (16)	
Page Break —	

q10 ¿Cómo calificaría la calidad de cada uno de los siguientes servicios de Springville City:

·	Extremadamente pobre (1)	Muy pobre (2)	Pobre (3)	Solo promedio (4)	Bien (5)	Muy bien (6)	Extremadamente bueno (7)
servicios policiales (1)	0	0	0	0	С	C	0
tiempos de respuesta de la policía (2)	0	$\circ$	$\circ$	$\circ$	С	C	$\circ$
servicios de bomberos (3)	0	$\circ$	$\circ$	$\circ$	С	C	$\circ$
emergencias médicas/ambulancias (4)	0	$\circ$	$\circ$	0	С	C	0
tiempos de respuesta de ambulancia (5)	0	$\circ$	$\circ$	$\circ$	С	C	0
control de animales (6)	0	$\circ$	$\circ$	$\circ$	С	C	$\circ$
estado de las calles y superficies de las carreteras (7)	0	0	0	0	С	C	$\circ$
recolección de basura (8)	0	0	$\circ$	$\circ$	С	C	0
servicios de agua (9)	0	$\bigcirc$	$\circ$	$\circ$	С	C	$\circ$
servicios de alcantarillado (10)	0	$\circ$	$\circ$	$\circ$	С	C	0
servicios eléctricos (11)	0	$\circ$	0	$\circ$	С	C	$\circ$
remoción de nieve (12)	0	$\circ$	$\circ$	$\circ$	C	C	$\circ$
alumbrado público (13)	0	$\circ$	$\circ$	$\circ$	С	C	$\circ$
estado de las aceras (14)	0	$\circ$	$\circ$	0	С	C	0

servicios de biblioteca (15)	$\bigcirc$	$\circ$	$\circ$	$\bigcirc$	С	C	
Museo de Arte de Springville (16)	0	0	$\circ$	$\circ$	С	С	
Page Break ————							

q11 ¿Cómo calificaría la calidad de cada uno de los siguientes servicios de Springville City:

Oity.	Extremadamente pobre (1)	Muy pobre (2)	Pobre (3)	Solo promedio (4)	<b>Bien</b> (5)	Muy bien (6)	Extremadamente bueno (7)
cementerio (1)	0	0	0	0	С	C	0
programas y clases de recreación (2)	0	$\circ$	$\circ$	$\circ$	С	C	0
servicios a personas mayores (3)	0	$\circ$	$\circ$	0	С	C	$\circ$
centro de recreación (4)	0	$\circ$	$\circ$	$\circ$	С	C	$\circ$
planificación urbana y zonificación (5)	0	0	$\circ$	0	С	C	0
sitio web de la ciudad de Springville (6)	0	$\circ$	$\circ$	$\circ$	С	C	0
campamentos de la ciudad en el cañón de Hobble Creek (7)	0	0	0	0	С	C	0
campo de golf Hobble Creek (8)	0	0	$\circ$	$\circ$	С	C	0
programas de reciclaje residencial (9)	0	$\circ$	$\circ$	0	С	C	0
senderos para caminar y andar en bicicleta (10)	0	0	0	0	С	C	0
control de basura y malezas en propiedad privada (11)	0	0	0	0	С	C	

instalación de compostaje de desechos de jardín (12)	0	0	0	0	С	С	0
control de inundaciones (13)	0	$\circ$	$\circ$	$\circ$	С	C	0
programas deportivos patrocinados por la ciudad (14)	0	0	0	0	С	С	0
calidad del servicio de pago de facturas en línea (15)	0	0	0	0	С	С	0
la plataforma de salpicaduras del Centro Cívico de Springville (16)	0	0	0	0	С	C	0
parque y estanque de la familia Wayne Bartholomew (17)	0	0	0	0	С	C	0

q12 En general, ¿cómo calificaría la calidad de los servicios prestados por Springville City?
C Extremadamente pobre (1)
O Muy pobre (2)
O Pobre (3)
○ Solo promedio (4)
O Bien (5)
○ Muy bien (6)
C Extremadamente bueno (7)
Page Break

ingville han me		algunas sug s formas de		

### q13 ¿Qué nivel de prioridad cree que la Ciudad debería dar a las solicitudes de fondos adicionales para hacer cada una de las mejoras sugeridas?

	Prioridad muy baja (1)	Prioridad baja (2)	Prioridad moderada (3)	Prioridad alta (4)	Prioridad muy alta (5)
mejorar el flujo de tráfico (1)	0	0	0	0	0
reducción del tráfico (2)	0	$\circ$	$\circ$	$\circ$	$\circ$
proporcionar programas adicionales de deportes recreativos para jóvenes (3)	0	0	0	0	0
preservar edificios históricos y barrios históricos (4)	0	$\circ$	0	$\circ$	0
desarrollar más parques vecinales (5)	0	$\circ$	$\circ$	$\circ$	$\circ$
adquirir más terrenos abiertos (6)	0	$\circ$	$\circ$	$\circ$	$\circ$
mejorar los senderos para peatones y bicicletas (7)	0	$\circ$	$\circ$	$\circ$	$\circ$
aumento de los servicios para personas mayores (8)	0	$\circ$	$\circ$	$\circ$	0
añadir más espacio para eventos artísticos/culturales (9)	0	$\circ$	0	$\circ$	0
aumentar el arte en lugares públicos (10)	0	$\circ$	$\circ$	$\circ$	$\circ$
reducción de la delincuencia (11)	0	$\circ$	$\circ$	$\circ$	$\circ$
proporcionar opciones de transporte adicionales (12)	0	0	$\circ$	$\circ$	0
reducir el consumo de drogas ilegales (13)	0	$\circ$	$\circ$	$\circ$	$\circ$

proporcionar programas adicionales de deportes recreativos para adultos (14)	$\circ$	0	$\circ$	$\circ$	$\circ$
aumento de la colección de libros de la biblioteca (15)	0	$\circ$	$\circ$	$\circ$	$\circ$
desarrollo de parques adicionales (16)	$\circ$	$\circ$	$\circ$	$\circ$	$\circ$
aumentar la presencia policial en su vecindario (17)	0	$\circ$	0	0	$\circ$
aumentar la presencia policial en el centro de la ciudad (18)	$\circ$	$\circ$	$\circ$	$\circ$	$\circ$
aumentar viviendas para personas de ingresos bajos o moderados (19)	0	0	0	0	$\circ$
reparación/construcción de calles públicas (20)	$\circ$	$\circ$	$\circ$	$\bigcirc$	$\circ$
aumentar los programas especiales de la biblioteca (hora del cuento, realización de películas, etc.) (21)	0	0	0	0	0
aumento de la protección contra incendios (22)	$\circ$	$\circ$	$\circ$	$\circ$	$\circ$
mejora de los sistemas de agua y alcantarillado (23)	$\circ$	$\circ$	0	$\circ$	$\circ$
aumento del suministro de agua (24)	$\circ$	$\bigcirc$	$\circ$	$\bigcirc$	$\circ$
proporcionar acceso a Internet de alta velocidad (25)	$\circ$	$\circ$	$\circ$	$\circ$	$\circ$
reducir la chatarra y la basura alrededor de las casas (26)	$\circ$	$\circ$	$\circ$	$\circ$	0

aumentar el control de malezas en la ciudad (27)	$\circ$	$\circ$	$\circ$	$\circ$	$\circ$
q14 <b>De la lista anterior</b> , para fondos <u>adicionales</u> principal prioridad para	? Liste en orde	_			
principal prioritiana para					

# q14a ¿Cuál es su primera prioridad de mejora? mejorar el flujo de tráfico (1) reducción del tráfico (2) O proporcionar programas adicionales de deportes recreativos para jóvenes (3) opreservar edificios históricos y barrios históricos (4) O desarrollar más parques vecinales (5) adquirir más terrenos abiertos (6) mejorar los senderos para peatones y bicicletas (7) aumento de los servicios para personas mayores (8) añadir más espacio para eventos artísticos/culturales (9) aumentar el arte en lugares públicos (10) reducción de la delincuencia (11) oproporcionar opciones de transporte adicionales (12) reducir el consumo de drogas ilegales (13) O proporcionar programas adicionales de deportes recreativos para adultos (14) aumento de la colección de libros de la biblioteca (15) O desarrollo de parques adicionales (16) aumentar la presencia policial en su vecindario (17) aumentar la presencia policial en el centro de la ciudad (18) aumentar viviendas para personas de ingresos bajos o moderados (19) reparación/construcción de calles públicas (20)

<ul> <li>aumentar los programas especiales de la biblioteca (hora del cuento, realización de películas, etc.) (21)</li> </ul>
aumento de la protección contra incendios (22)
O mejora de los sistemas de agua y alcantarillado (23)
aumento del suministro de agua (24)
O proporcionar acceso a Internet de alta velocidad (25)
reducir la chatarra y la basura alrededor de las casas (26)
aumentar el control de malezas en la ciudad (27)

# q14b ¿Cuál es su segunda prioridad de mejora? mejorar el flujo de tráfico (1) reducción del tráfico (2) O proporcionar programas adicionales de deportes recreativos para jóvenes (3) opreservar edificios históricos y barrios históricos (4) O desarrollar más parques vecinales (5) adquirir más terrenos abiertos (6) mejorar los senderos para peatones y bicicletas (7) aumento de los servicios para personas mayores (8) añadir más espacio para eventos artísticos/culturales (9) aumentar el arte en lugares públicos (10) reducción de la delincuencia (11) oproporcionar opciones de transporte adicionales (12) reducir el consumo de drogas ilegales (13) O proporcionar programas adicionales de deportes recreativos para adultos (14) aumento de la colección de libros de la biblioteca (15) O desarrollo de parques adicionales (16) aumentar la presencia policial en su vecindario (17) aumentar la presencia policial en el centro de la ciudad (18) aumentar viviendas para personas de ingresos bajos o moderados (19) reparación/construcción de calles públicas (20)

<ul> <li>aumentar los programas especiales de la biblioteca (hora del cuento, realización de películas, etc.) (21)</li> </ul>
aumento de la protección contra incendios (22)
O mejora de los sistemas de agua y alcantarillado (23)
aumento del suministro de agua (24)
O proporcionar acceso a Internet de alta velocidad (25)
reducir la chatarra y la basura alrededor de las casas (26)
aumentar el control de malezas en la ciudad (27)

# q14c ¿Cuál es su tercera prioridad de mejora? mejorar el flujo de tráfico (1) reducción del tráfico (2) O proporcionar programas adicionales de deportes recreativos para jóvenes (3) opreservar edificios históricos y barrios históricos (4) O desarrollar más parques vecinales (5) adquirir más terrenos abiertos (6) mejorar los senderos para peatones y bicicletas (7) aumento de los servicios para personas mayores (8) añadir más espacio para eventos artísticos/culturales (9) aumentar el arte en lugares públicos (10) reducción de la delincuencia (11) oproporcionar opciones de transporte adicionales (12) reducir el consumo de drogas ilegales (13) O proporcionar programas adicionales de deportes recreativos para adultos (14) aumento de la colección de libros de la biblioteca (15) O desarrollo de parques adicionales (16) aumentar la presencia policial en su vecindario (17) aumentar la presencia policial en el centro de la ciudad (18) aumentar viviendas para personas de ingresos bajos o moderados (19) reparación/construcción de calles públicas (20)

<ul> <li>aumentar los programas especiales de la biblioteca (hora del cuento, realización de películas, etc.) (21)</li> </ul>
aumento de la protección contra incendios (22)
mejora de los sistemas de agua y alcantarillado (23)
aumento del suministro de agua (24)
O proporcionar acceso a Internet de alta velocidad (25)
reducir la chatarra y la basura alrededor de las casas (26)
aumentar el control de malezas en la ciudad (27)
Dogo Prook
Page Break ————————————————————————————————————

# q15 Por favor, califique la calidad del servicio al cliente que ha recibido en las siguientes instalaciones de Springville:

	Extremadamente pobre (1)	Muy pobre (2)	Pobre (3)	Solo promedio (4)	Bien (5)	Muy bien (6)	Extremadamente bueno (7)	Nunca usado (8)
Centro de Recreación Clyde (1)	0	0	0	0	С	C	0	0
biblioteca (2)	0	$\circ$	$\circ$	$\circ$	С	C	$\circ$	$\circ$
oficina de servicios públicos y facturación (3)	0	0	0	0	С	C	0	0
oficinas de parques y recreación (4)	0	0	0	0	С	C	0	0
oficina de Desarrollo Comunitario (5)	0	0	0	0	С	C		0

#### q16 Por favor, califique la calidad de cada uno de los siguientes <u>en su vecindario</u>:

	Extremadamente pobre (1)	Muy pobre (2)	Pobre (3)	Solo promedio (4)	Bien (5)	Muy bien (6)	Extremadamente bueno (7)
sentido de comunidad en su vecindario (1)	0	0	0	0	С	C	0
limpieza del vecindario (2)	0	$\circ$	$\circ$	$\circ$	С	C	$\circ$
atractivo del vecindario (3)	0	$\circ$	$\circ$	$\circ$	С	C	$\circ$
seguridad del vecindario (4)	0	$\circ$	$\circ$	$\circ$	С	C	$\circ$
velocidad del tráfico en el vecindario (5)	0	0	$\circ$	$\circ$	C	C	$\circ$
volumen de tráfico en el vecindario (6)	0	0	$\circ$	$\circ$	С	C	$\circ$
tranquilidad del vecindario (7)	0	$\circ$	$\circ$	$\circ$	С	C	0
alumbrado público (8)	0	$\circ$	$\circ$	$\circ$	С	C	$\circ$
cercanía a parques (9)	0	$\circ$	$\circ$	$\circ$	C	C	$\circ$
acceso a oportunidades de compra (10)	0	0	0	0	С	C	0
adecuación de calles, aceras y bordillos (11)	0	0	0	0	С	C	0
Page Break —							

## q17 Por favor, díganos con qué fuerza apoya o se opone a cada uno de los siguientes elementos:

	Firmemente opuesto (1)	Opuesto (2)	Apoyar y oponerse por igual (3)	Apoyo (4)	Firmemente apoyo (5)
incentivos financieros para atraer nuevos tipos de negocios minoristas a Springville (1)	0	0	0	0	0
esfuerzos para revitalizar el centro de Springville (2)	0	0	0	0	0
esfuerzos para incluir viviendas más asequibles en nuevos desarrollos (3)	0	0	0	0	0
ampliación de las actividades e instalaciones para jóvenes (4)	0	0	0	0	0
medidas obligatorias para conservar el agua (5)	0	0	0	0	0
ampliar los esfuerzos para hacer cumplir los códigos existentes de la ciudad con respecto a la chatarra, la basura y las					0

malezas en la propiedad (6)					
mejorar los servicios de emergencia	0	$\circ$	$\circ$	$\circ$	$\circ$
(7)					
		con Springville C s a un amigo o c		obable es que	recomiende
O (0)					
O 1 (1)					
O 2 (2)					
O 3 (3)					
O 4 (4)					
O 5 (5)					
O 6 (6)					
O 7 (7)					
0 8 (8)					
O 9 (9)					
O 10 (10)					
Page Break -					

End of Block: City-related questions (Espanol)
Start of Block: Demographics (Espanol)
description 3 Ahora algunas últimas preguntas sobre usted. Estas preguntas solo se utilizarán para comparaciones estadísticas.
q19 ¿Cuál es su sexo?
O Masculino (1)
○ Femenino (2)
q20 ¿En qué año naciste?
q21 En total, ¿cuántos años ha vivido en Springville?
Page Break ————————————————————————————————————

q22 ¿Cuál es el grado o nivel más alto de educación que ha completado?
O 1-11º grado (1)
O Diploma de escuela secundaria (2)
O Algo de universidad (3)
○ Grado asociado (4)
C Licenciatura (5)
O Maestría (6)
O Doctorado, grado médico, titulo en dereco, etc. (7)
q23 Qué categoría describe mejor el grupo étnico o racial con el que se identifica. ¿Es?
O Hispano/Latino (1)
○ Afroamericano/Negro (2)
Asiático/isleño del Pacífico (3)
O Blanco (4)
O Indígena a las Américas (5)
Otro (6)

q24 ¿Hay otro idioma además del inglés que se habla regularmente en casa?
O Sí (1)
O No (2)
Page Break

q25 ¿Tiene acceso a Internet de alta velocidad en su hogar?
O Sí (1)
O No (2)
O No estoy seguro (3)
q26 ¿Actualmente tienes una cuenta de redes sociales? (Facebook, Twitter, etc.)
O Sí (1)
O No (2)
Page Break

q27 En total, ¿cuántas personas, incluido usted mismo, viven actualmente en su hogar?
q28 ¿Cuál es su estado civil actual?
Casado (1)
O Separados por problemas matrimoniales (2)
O Divorciado (3)
O Viudo (4)
O Nunca se casó (5)
q29 ¿Qué categoría describe mejor la casa o apartamento/casa adosada en la que vive?
Casa para una sola familia (1)
Oúplex (2 unidades) (2)
O Apartamento (3-4 unidades) (3)
O Apartamento (5 o más unidades) (4)
○ Casa móvil (5)
Otro (6)

q30 ¿ <b>Eres du</b>	eno o alquilas la casa o apartamento donde vives?
O Dueño	(1)
O Alquilo	(2)
Page Break	

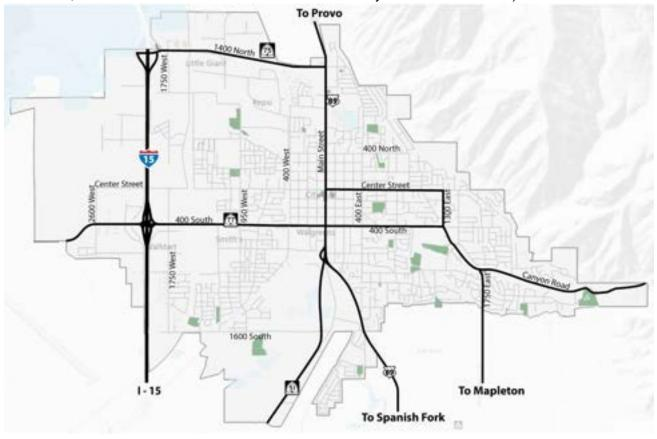
q31 ¿Cuál es su situación laboral actual?
Empleado en un trabajo de tiempo completo (1)
Empleado en un trabajo a tiempo parcial (2)
O Un ama de casa que no trabaja fuera de casa (3)
◯ Jubilado (4)
○ Estudiante (5)
O Desempleado (6)
Skip To: q34 If q31 = Un ama de casa que no trabaja fuera de casa Skip To: q34 If q31 = Jubilado Skip To: q34 If q31 = Estudiante Skip To: q34 If q31 = Desempleado
q32 ¿Dónde se encuentra su trabajo?
○ Springville (1)
O Provo (2)
○ Spanish Fork (3)
Orem (4)
Otro (ciudad?) (5)
q33 ¿Teletrabaja a su trabajo desde su residencia en Springville?
O Sí (1)
O No (2)

Page Break ----

q34 Si considera todas sus ganancias, inversiones e ingresos personales, ¿aproximadamente cuánto fue su ingreso familiar total el año pasado (2022)? Fue:
O Menos de \$15,000 (1)
\$15,000-\$34,999 (2)
\$35,000-\$49,999 (3)
<pre>\$50,000-\$74,999 (4)</pre>
\$75,000-\$99,999 (5)
\$100,000-\$124,999 (6)
\$125,000\_\$149,999 (7)
○ \$150,000 o más (8)
Dava Davak
Page Break ————————————————————————————————————

	ted siente qu	ue la Ciudad	podría hace	r para hacer	Springville	e un mej
	ted siente qu	ue la Ciudad	podría hace	r para hacer	Springville	e un mej
	ted siente qı	ue la Ciudad	podría hace	r para hacer	Springville	e un mej 
	ted siente qu	ue la Ciudad	podría hace	r para hacer	Springville	e un mej 
ં ¿Qué cree us ar para vivir? —————	ted siente qu	ue la Ciudad	podría hace	r para hacer	Springville	e un mej 
	ted siente qu	ue la Ciudad	podría hace	r para hacer	Springville	e un mej 
	ted siente qu	ue la Ciudad	podría hace	r para hacer	Springville	e un mej  

q37
Para ayudarnos a saber de qué vecindario habló, marque en el mapa cerca de la ubicación de su hogar. (Recuerde, esta es una encuesta totalmente anónima. Sin conocer su vecindario, la Ciudad no sabrá dónde se deben hacer mejoras en los servicios).



Page Break

reminder Gracias por completar la encuesta. Para evitar recibir recordatorios adicionales sobre esta encuesta, asegúrese de enviar por correo la postal "He respondido" del sobre original de la encuesta.

Skip To: End of Survey If reminder Is Displayed
End of Block: Demographics (Espanol)
Start of Block: Demographics
Description 3 Now a few last questions about you. These questions will only be used for statistical comparisons.
Q19 What is your sex?
O Female (1)
○ Male (2)
○ 3 (3)
Q20 In what year were you born?
Q21 In total, how many years have you lived in Springville?
Page Break ————————————————————————————————————

Q22 What is the highest grade or level of education that you have completed?
O 1-11th grade (1)
O High School Diploma (2)
○ Some College (3)
Associate Degree (4)
O Bachelors Degree (5)
○ Masters Degree (6)
O Ph.D., M.D., J.D., etc. (7)
Q23 Which category best describes the ethnic or racial group that you identify yourself
with?
with?
with?  Hispanic/Latino (1)
with?  Hispanic/Latino (1)  African-American/Black (2)
with?  Hispanic/Latino (1)  African-American/Black (2)  Asian/Pacific Islander (3)
with?  Hispanic/Latino (1)  African-American/Black (2)  Asian/Pacific Islander (3)  White (4)

Q24 Is there any language other than English regularly spoken at home?
○ Yes (1)
○ No (2)
Page Break ————————————————————————————————————

Q25 Do you have high-speed internet access in your nome?
○ Yes (1)
O No (2)
O Not sure (3)
Q26 Do you currently have a social media account? (Facebook, Twitter, etc.)
○ Yes (1)
O No (2)
Page Break ————————————————————————————————————

Q27 In total, how many people, including yourself, currently live in your household?	
Q28 What is your current marital status?	
○ Married (1)	
<ul> <li>Separated due to marital problems (2)</li> </ul>	
O Divorced (3)	
○ Widowed (4)	
O Never married (5)	
Q29 Which category best describes the house or apartment/townhouse you live in?	
○ Single family house (1)	
O Duplex (2 units) (2)	
O Duplex (2 units) (2)  O Apartment (3-4 units) (3)	
Apartment (3-4 units) (3)	
Apartment (3-4 units) (3)  Apartment (5 or more units) (4)	

Q30 <b>Do you</b> (	own or rent the house or apartment where you live?
Own	(1)
Rent	(2)
Page Break	

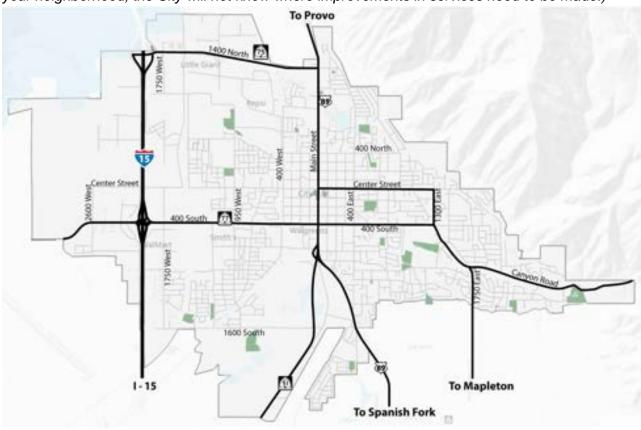
Q31 What is your current employment status?
Employed in a full-time job for pay (1)
Employed in a part-time job for pay (2)
O Homemaker who does not work outside the home (3)
Retired (4)
OStudent (5)
O Unemployed (6)
Skip To: Q34 If Q31 = Homemaker who does not work outside the home
Skip To: Q34 If Q31 = Retired Skip To: Q34 If Q31 = Student
Skip To: Q34 If Q31 = Unemployed
Q32 Where is your work located?
Springville (1)
O Provo (2)
○ Spanish Fork (3)
Orem (4)
Oteni (4)
Other (city?) (5)
Other (city?) (5)
Other (city?) (5)  Q33 Do you telecommute to your job from your residence in Springville?

Page Break ———

Q34 If you consider all of your earnings, investments, and personal income, about how much was your total family income last year (2022)? Was it:
O less than \$15,000 (1)
\$15,000\$34,999 (2)
\$35,000\$49,999 (3)
\$50,000\$74,999 (4)
\$75,000\$99,999 (5)
\$100,000-\$124,999 (6)
\$125,000\$149,999 (7)
○ \$150,000 or more (8)
Page Break ————————————————————————————————————

						_
						_
						_
What is one?	thing that you	u feel the Cit	ty could do to	make Sprin	gville a bet	ter plac
	thing that you	u feel the Cit	ty could do to	o make Sprin	gville a bet	ter plac
	thing that you	u feel the Cit	ty could do to	make Sprin	gville a bet	ter plac
	thing that you	u feel the Cit	ty could do to	make Sprin	gville a bet	ter plac
	thing that you	u feel the Cit	ty could do to	make Sprin	gville a bet	ter plac
	thing that you	u feel the Cit	ty could do to	make Sprin	gville a bet	ter plac

Q37 To help us know what neighborhood you talked about, please mark on the map near the location of your home. (Remember, this is a totally anonymous survey. Without knowing your neighborhood, the City will not know where improvements in services need to be made.)



Page Break

Reminder Thank you for completing the survey. To avoid receiving additional reminders about this survey, please make sure to mail back the "I've replied" postcard from the original survey envelope.

## Skip To: End of Survey If Reminder Is Displayed

**End of Block: Demographics**